Formation of condensable organic vapors from anthropogenic and

biogenic VOCs is strongly perturbed by NO_x in eastern China

3

2

1

- 4 Yuliang Liu^{1,2}, Wei Nie^{1,2*}, Yuanyuan Li^{1,2}, Dafeng Ge^{1,2}, Chong Liu^{1,2}, Zhengning
- 5 Xu^{1,2,5}, Liangduo Chen^{1,2}, Tianyi Wang^{1,2,10}, Lei Wang^{1,2}, Peng Sun^{1,2}, Ximeng Qi^{1,2},
- 6 Jiaping Wang^{1,2}, Zheng Xu^{1,2}, Jian Yuan^{1,2}, Chao Yan³, Yanjun Zhang^{3,9}, Dandan
- 7 Huang⁴, Zhe Wang⁶, Neil M. Donahue⁷, Douglas Worsnop⁸, Xuguang Chi^{1,2}, Mikael
- 8 Ehn³, and Aijun Ding^{1,2}

9

- 10 ¹ Joint International Research Laboratory of Atmospheric and Earth System Sciences, School of
- 11 Atmospheric Sciences, Nanjing University, Nanjing, Jiangsu Province, China
- ² Collaborative Innovation Center of Climate Change, Jiangsu Province, China
- ³ Institute for Atmospheric and Earth System Research/Physics, Faculty of Science, University of
- 14 Helsinki, Helsinki, Finland
- ⁴State Environmental Protection Key Laboratory of Formation and Prevention of Urban Air
- 16 Pollution Complex, Shanghai Academy of Environmental Sciences, Shanghai, China
- 17 ⁵ College of Environmental & Resource Sciences, Zhejiang University, Zhejiang, China
- 18 ⁶ Department of Civil and Environmental Engineering, the Hong Kong Polytechnic University,
- 19 Hong Kong SAR
- ⁷ Center for Atmospheric Particle Studies, Carnegie Mellon University, Pittsburgh, PA, USA
- 21 8 Center for Aerosol and Cloud Chemistry, Aerodyne Research Inc., Billerica, MA, USA
- ⁹Univ. Lyon, Université Claude Bernard Lyon 1, CNRS, IRCELYON, 69626, Villeurbanne, France
- 23 ¹⁰Meteorological Service Center of Hubei Province, Wuhan, 430074

24

25

Abstract

- 27 Oxygenated organic molecules (OOMs) are the crucial intermediates linking volatile
- organic compounds (VOCs) to secondary organic aerosol (SOA) in the atmosphere, but
- 29 comprehensive understandings of the characteristics of OOMs and their formations
- 30 from VOCs are still missing. Ambient observations of OOMs using recently developed
- 31 mass spectrometry techniques are still limited, especially in polluted urban atmosphere
- 32 where VOCs and oxidants are extremely variable and complex. Here, we investigate
- 33 OOMs, measured by a nitrate-ion-based chemical ionization mass spectrometer at
- Nanjing in eastern China, through performing positive matrix factorization on binned
- mass spectra (binPMF). The binPMF analysis reveals three factors about anthropogenic
- VOCs (AVOCs) daytime chemistry, three isoprene-related factors, three factors about
- 37 biogenic VOCs (BVOCs) nighttime chemistry, and three factors about nitrated phenols.
- 38 All factors are influenced by NO_x in different ways and to different extents. Over 1000
- 39 non-nitro molecules have been identified and then reconstructed from the selected

solution of binPMF, and about 72% of the total signals are contributed by nitrogen-containing OOMs, mostly regarded as organic nitrates formed through peroxy radicals terminated by nitric oxide or nitrate-radical-initiated oxidations. Moreover, multi-nitrates account for about 24% of the total signals, indicating the significant presence of multiple generations, especially for isoprene (e.g., C₅H₁₀O₈N₂ and C₅H₉O₁₀N₃). Additionally, the distribution of OOMs concentration on carbon number confirm their precursors driven by AVOCs mixed with enhanced BVOCs during summer. Our results highlight the decisive role of NO_x on OOMs formation in densely populated areas, and encourage more studies on the dramatic interactions between anthropogenic and biogenic emissions.

1 Introduction

 Secondary organic aerosol (SOA), as an important and complex component of submicron particles (Zhang et al., 2007; Jimenez et al., 2009; Huang et al., 2014), is fully involved in affecting climate (Intergovernmental Panel on Climate, 2014) and causing health risks (Nel, 2005; Lim et al., 2012). Volatile organic compounds (VOCs) are ubiquitous in the atmosphere and are recognized as main precursors of SOA (Hallquist et al., 2009; Ziemann and Atkinson, 2012). However, the missing intermediate processes from VOCs to SOA are yet to be elucidated (Hallquist et al., 2009; Ehn et al., 2014).

Benefitting from the state-of-the-art measurement technics (Bertram et al., 2011; Jokinen et al., 2012; Lee et al., 2014), many previously unreported oxygenated organic molecules (OOMs), as intermediates from VOCs to SOA (Ziemann and Atkinson, 2012), have been discovered. Among OOMs, highly oxygenated organic molecules (HOMs), first observed in the gas phase at a boreal forest site (Ehn et al., 2010; Ehn et al., 2012) and have been reviewed by Bianchi et al. (2019), are so functionalized and low volatile that they can participate at the beginning of new particle formation (NPF) by stabilizing sulfuric acid (Kulmala et al., 2013;Riccobono et al., 2014) or through clustering alone (Kirkby et al., 2016; Bianchi et al., 2016), and condense on existing particles to be responsible for a large fraction of SOA (Ehn et al., 2014). In addition to conventional VOCs-to-OOMs mechanisms summarized in the Master Chemical Mechanism (MCM) (http://mcm.york.ac.uk/, last access: 09 February 2021), recent studies have proposed new pathways, such as autoxidation (Crounse et al., 2013; Jokinen et al., 2014) and multigenerational oxidation (Rollins et al., 2012; Wang et al., 2020b), to form condensable vapors by adding oxygen atoms efficiently. The productions of OOMs, especially HOMs, from precursors such as monoterpenes (Ehn et al., 2014; Jokinen et al., 2015; Kirkby et al., 2016; Berndt et al., 2016), sesquiterpenes (Richters et al., 2016), isoprene (Jokinen et al., 2015; Zhao et al., 2020), aromatics (Wang et al., 2017; Molteni et al., 2018; Garmash et al., 2020), and alkanes (Wang et al., 2021) have been investigated in laboratories by using the chemical ionization atmospheric pressure interface time-of-flight mass spectrometer with nitrate reagent ions (nitrate CI-APi-TOF).

New insights and a general understanding about OOMs have been attained, yet many critical details about OOMs formation and properties need to be addressed. First, the current kinetic descriptions of OOMs obtained from experiments are still limited, such as the lack of individual H-shift rates for autoxidation and of reaction rates of multigenerational products with oxidants. Furthermore, the complexity of the real atmosphere makes it more difficult to apply experimental results to ambient environments. The precursors compete for oxidants and vice versa, and their products will interact mechanistically in mixtures of atmospheric vapors (McFiggans et al., 2019; Heinritzi et al., 2020). However, in the laboratory we usually study simple systems with a single precursor and a single oxidant. Moreover, most experiments are carried out for environments dominated by biogenic VOCs (BVOCs), while anthropogenic emissions receive less attention. In addition to classic anthropogenic VOCs (AVOCs), large amounts of primary emissions of oxygenated VOCs are also present in urban areas (Karl et al., 2018). The effect of NO_x on OOMs is another key issue. NO_x can terminate peroxy radicals (RO₂), outcompeting autoxidation propagation reactions and other bimolecular reactions (RO₂ + RO₂, RO₂ + HO₂), and change the products distribution, and consequently, size-dependently modulate the growth rates of organic aerosol particles (Yan et al., 2020). Additionally, NO_x contributes non-linearly to atmospheric oxidants, which also influence the productions of OOMs (Pye et al., 2019). It is anticipated that NO_x plays a varied role in the formations of OOMs as well as SOA in different environments.

Therefore, more extensive OOMs observations are needed to validate the atmospheric implications of experiments, to couple with the global or regional model, and finally to comprehensively understand the fate of OOMs in the atmosphere. Until now, only a few ambient observations of OOMs using nitrate CI-APi-TOF have been reported (Bianchi et al., 2019), and almost all of them focus on rural or forested or remote atmospheres (Yan et al., 2016;Massoli et al., 2018;Zhang et al., 2020;Beck et al., 2021).

The Yangtze River delta (YRD) is one of the most developed regions in eastern China. Fine particulate matter, with an aerodynamic diameter smaller than 2.5 μm (PM_{2.5}), has been significantly reduced in eastern China after the implementation of "Action Plan for Air Pollution Prevention and Control" since 2013 (Ding et al., 2019), while (secondary) organic aerosol are still much more abundant than in clean areas (Zhang et al., 2017;Sun et al., 2020). Here we investigated condensable oxygenated organic vapors observed by nitrate CI-APi-TOF in August-September 2019 at the Station for Observing Regional Processes and the Earth System (SORPES) in the western part of the YRD, an anthropogenic-emissions-dominated environment (Fu et al., 2013;Xu et al., 2017) mixed with enhanced biogenic emissions during summer (Wang et al., 2020a;Xu et al., 2021). A variety of oxidants (Liu et al., 2019;Li et al., 2020;Xia et al., 2020) with numerous precursors (VOCs) suggest very complicated atmospheric oxidation processes and thousands of products (OOMs). Thereby, positive matrix factorization (PMF) (Paatero and Tapper, 1994) was applied to time-resolved mass spectra which had been pre-divided into small bins (binPMF, Zhang et al., 2019), to

separate various sources or processes of OOMs. Combined with summarizing the ensemble chemical characteristics of OOMs, some interesting inspirations about the conversion of VOCs to OOMs were obtained.

131

128

129

130

2 Methodology

132133134

2.1 Study site

135136

137

138

139140

141

The SORPES station (32°07′14″ N, 118°57′10″ E; 62 m a.s.l.) is located at Nanjing in the western part of YRD, one of the most developed regions in eastern China. Due to its unique location, this site can be influenced by air masses from different source regions of anthropogenic emissions, biomass burning, dust and biogenic emissions (Ding et al., 2013;Ding et al., 2016). Detailed descriptions for the station can be found in previous studies (Nie et al., 2015;Xie et al., 2015;Xu et al., 2018;Wang et al., 2018a;Sun et al., 2018;Shen et al., 2018).

142143144

2.2 Instrumentation

145146

147

148

149

150151

152

153

154

155

156

157

158

159

160

161

162

The nitrate CI-APi-TOF (Aerodyne Research Inc. and Tofwerk AG), combining a chemical ionization source (CI) and an atmospheric pressure interface time-of-flight mass spectrometer (APi-TOF) equipped with a long-TOF model (LTOF) with mass resolution of 8000-12000 Th/Th, was deployed to detect the ambient sulfuric acid and OOMs. The ambient air was pulled into a laminar flow reactor, where the sample flow (10 L min⁻¹) is surrounded by a purified airflow serving as the sheath flow (25 L min⁻¹) 1), through a stainless-steel tube (a 100 cm long, 3/4 in. diameter). Nitrate reagent ions were generated in the sheath flow by exposing air-containing nitric acid to a PhotoIonizer X-Ray (Model L9491, Hamamatsu, Japan). Detailed description of the instrument has been described elsewhere (Junninen et al., 2010; Jokinen et al., 2012). The data were acquired at 1 Hz time resolution and analyzed with a tofTools package (version 6.11) based on MATLAB (Math Works Inc.). Due to the diversity and unknown molecular structures of oxygenated organic compounds, standards for OOMs measurable by the nitrate CI-APi-TOF are still lacking. Like other studies have done (Kirkby et al., 2016;Trostl et al., 2016;Stolzenburg et al., 2018), an empirical method was used to quantify the concentrations of OOMs based on the ionization kinetics (pseudo first order reaction approximation) in the reaction tube of CI (Eq. 1) (Heinritzi et al., 2016).

163164

165

$$[OOM_i] = \ln\left(1 + \frac{\sum_{n=0}^{1} [OOM_i \cdot (HNO_3)_n \cdot NO_3^- + (OOM_i - H)^-]}{\sum_{n=0}^{2} [(HNO_3)_n \cdot NO_3^-]}\right) \times C \times T_i$$
 (1)

166167

168

169

170

Here [OOM_i] is the concentration (molecules cm⁻³) of one OOM. On the right side of the equation, the numerator in the parenthesis is the detected total signals (ions/s) of one OOM charged by nitrate ions in forming-adduct or deprotonated ways, the denominator is the sum of all reagent ion signals (ions/s). First, a H₂SO₄-based

calibration factor C, with a value of 4.2×10^9 molecules cm⁻³, was obtained from a calibration using H₂SO₄ (Kuerten et al., 2012) proceeding taking into account the diffusion loss in the sampling line by assuming that all detected OOMs have the same ionization efficiency as H₂SO₄. The collision frequency of HOMs with nitrate clusters is comparable to that of sulfuric acid with nitrate clusters (Ehn et al., 2014;Hyttinen et al., 2015), yet the collision frequency of some moderately oxygenated molecules with nitrate clusters is relatively slower. Therefore, calibration by this method leads to a lower limit estimate of OOMs concentrations (Ehn et al., 2014;Trostl et al., 2016), but the accurate quantification of OOMs is not the main concern of this study and the errors in the quantification of OOMs do not change our conclusions. Second, a mass dependent transmission efficiency T_i of APi-TOF was inferred in a separate experiment by depleting the reagent ions with several perfluorinated acids (Heinritzi et al., 2016).

183 184

185

186

187

188

189

190

191

192

193194

195

196197

198

199

200

201

171

172

173

174

175176

177

178

179

180

181

182

VOCs precursors were measured by a proton transfer reaction time-of-flight mass spectrometer (PTR-ToF-MS, Ionicon Analytik, Innsbruck, Austria, TOF 1000 ultra). PM_{2.5} was measured with a combined technique of light scattering photometry and beta radiation attenuation (Thermo Scientific SHARP Monitor Model 5030). The chemical compositions of PM_{2.5} was determined on-line using time-of-flight aerosol chemical speciation monitor (TOF-ACSM, Aerodyne Research Inc.). PMF analysis was further used to separate the organic aerosol (OA) to primary and secondary organic aerosols (POA and SOA). The number concentrations of particles were measured by the scanning mobility particle sizer (SMPS) with nano DMA (4.0 to 63.8 nm) and long DMA (41.4 to 495.8 nm) and the aerodynamic particle sizer (APS) (0.5 to 18.0 µm). NO and NO₂ were measured using a chemiluminescence analyzer equipped with a bluelight converter (TEI, Model 42I-TL); O₃, SO₂, and CO were measured using the ultraviolet photometry, pulsed-UV fluorescence, and IR (infrared) photometry techniques (TEI, Model 49I, 43C, and 48C), respectively. Zero and span calibrations for trace gases were performed weekly during the campaign. Meteorological measurements including relative humidity (RH), wind speed, wind direction, and air temperature were recorded by Automatic Weather Station (CAMPEEL co., AG1000). J(O¹D) was measured by ultra-fast CCD-detector spectrometer, UVB enhanced (Meteorologieconsult Gmbh, Germany).

202203204

205

206

2.3 Hydroxyl radical (OH) estimate

The OH concentration was calculated by applying the Eq. (2), based on the assumption that gaseous sulfuric acid is mostly produced from the oxidation of SO₂ by OH and primarily loss by condensing onto particles:

207208

$$[OH] = \frac{[H_2SO_4] \cdot CS}{k_{OH+SO_2} \cdot [SO_2]}$$
 (2)

210211

212

Where k_{OH+SO_2} is a termolecular reaction constant for the rate-limiting step of the formation pathway of H_2SO_4 in the atmosphere (Finlayson-Pitts and Pitts, 2000), and

condensation sink (CS) is the loss rate of H₂SO₄ by condensation to aerosol surface.
The value of k_{OH+SO₂} is inferred from the IUPAC Task Group on Atmospheric
Chemical Kinetic Data Evaluation (https://iupac-aeris.ipsl.fr/, last access: 09 August
2021). The value of CS was calculated following Eq. (3) (Kulmala et al., 2012):

$$CS = 2\pi D \sum_{i} \beta_{m_i} d_{n_i} N_i$$
 (3)

Where D is the diffusion coefficient of gaseous sulfuric acid, β_m is a transition-regime correction factor dependent on the Knudsen number (Fuchs and Sutugin, 1971), and d_{p_i} and N_i are the diameter and number concentration of particles in size bin i.

It has been proved that $\frac{k_{OH+SO_2} \cdot [SO_2] \cdot [\cdot OH]}{CS}$ is a very reliable proxy for H_2SO_4 during the day (Lu et al., 2019). The ozonolysis of alkenes can form stabilized Criegee intermediates (SCIs) in addition to OH, and SCIs can also oxidize SO₂ to form H₂SO₄ (Mauldin Iii et al., 2012; Guo et al., 2021). A previous study on H₂SO₄ proxy in this site has revealed that the reactions of SO₂ with products from the ozonolysis of alkenes generate a moderate amount of nighttime sulfuric acid, with little effect on daytime sulfuric acid (Yang et al., 2021). Thus, OH may be overestimated during nighttime. In this study, OH was used to calculate the production rates of RO₂ during daytime (Fig. 4), the error of OH do not change the relative distribution of RO₂ from different precursors.

2.4 binPMF

binPMF has been used to analyze the measured HR mass spectrometry data. Briefly, the raw spectra were divided into narrow bins with a width of 0.006 Th after mass calibration. The data matrix and error matrix were prepared according to the methods described by Zhang et al. (2019) for the PMF model inputs (Section S2 in the supplement). Different from the traditional PMF such as using unit mass resolution (UMR) or HR data as input, binPMF still retains HR information as much as possible, avoids the uncertainty of HR peak fitting influencing the results of PMF, and separate the complex overlapping peaks for fitting. The PMF analysis in this work uses the IGOR based analyzing interface SoFi (solution finder, version 6.8) and ME-2 as described in (Canonaco et al., 2013). After select the PMF solution, we fitted the HR peaks in each factor through toftool.

3 Results and Discussions

Figure 1 shows temporal variation of OOMs and related parameters at the SORPES

station in the northeastern suburb of Nanjing from August 02 to September 06, 2019. During the observation period, 22 of 35 days had maximum hourly temperatures above 30 degrees Celsius, and 29 days had maximum hourly J(O¹D) above 2×10⁻⁵ s⁻¹. High temperature and solar radiation indicate strong photochemistry, producing a large amount of ozone, with concentration often exceeding 80 ppb. Even at night, the concentration of ozone is rarely lower than 10 ppb, resulting from the weak titration of low NO. At the same time, the reaction between ozone and high concentration of NO₂ can provide sufficient NO₃ radicals, dominating nocturnal degradation of certain volatile organic compounds (VOCs) (Wayne et al., 1991). The elevated mixing level of total aromatic hydrocarbons is one of the main characteristics of the atmosphere in densely populated areas, in addition to which there should be many alkanes and alkenes which cannot be observed by PTR-ToF-MS (Fu et al., 2013;Xu et al., 2017). In the daytime with strong photochemical reaction ($J(O^1D) > 1 \times 10^{-5} \text{ s}^{-1}$), we instead observed higher concentrations of isoprene than total aromatics (Fig.S1(a)). The complex mixtures of anthropogenic and biogenic VOCs can be oxidized through a variety of pathways to produce OOMs, of which some low volatile components will condense into particles, forming organic aerosol. The concentrations of OOMs with mass-tocharge ratio (m/z) below 360 Th are usually higher than 10⁶ molecules cm⁻³, and some can even reach up to 10^7 - 10^8 molecules cm⁻³. Clustered peaks on the spectra of OOMs and their clear daily variations imply a lot of chemical and physical dynamics information (Fig. 1(d) and Fig.S1(b)), which is the main aspect we want to explore in this work.

252

253

254

255

256257

258

259

260

261

262

263

264

265

266

267

268

269

270

271

272

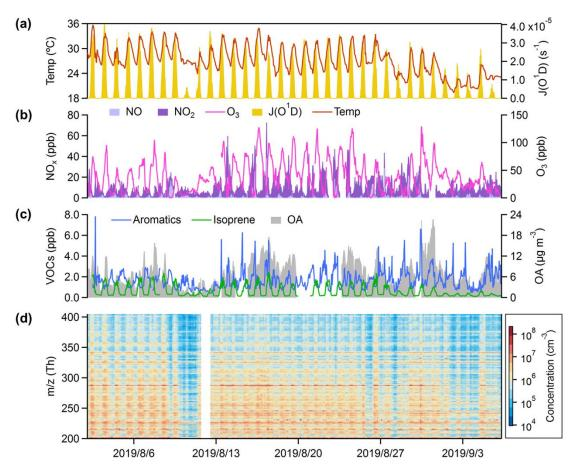


Figure 1. Overview of the observation. Time series of (a) temperature (Temp) and the photolysis frequency of O_3 (JO^1D), (b) O_3 and NO_x ($NO+NO_2$), (c) total aromatics (benzene + toluene + C_8 aromatics + C_9 aromatics + C_{10} aromatics + styrene), isoprene, and OA, and (d) mass spectra of nitrate CI-APi-TOF with m/z in the range of 202-404 Th.

275

276277

278

279280

281282

283

284

285

286

287

288

289

290

291

292

293

294

295

296

297

The binPMF analysis was performed to characterize the sources or processes of OOMs. A 14-factor solution was selected to interpret the data set, including 3 factors about AVOCs daytime chemistry, 3 isoprene-related factors, 3 factors about BVOCs nighttime chemistry, 3 factors about nitrated phenols (NP), and 2 factors excluded from the following discussion. One of these two disregarded factors is mainly composed of fluorinated contaminations (F-contaminations), and the other is mainly a mixture of nitrated phenols and fluorinated contaminations (Mixed contaminations). When naming these factors, we prioritize the description of dominated species or their precursors, but if the precursors are complex mixtures, our naming highlights the characteristics of the chemical processes that drive certain factors. Although this may not be the optimal PMF solution, it still separates a lot of useful information. We also stress that the urban OOMs mix is unlikely to be a perfect combination of independent, unchanging factors, which is an underlying assumption in the PMF algorithm. As such, there will be no solution which is complete and perfect, but we chose a solution from which we were able to provide us with interesting insights. Details of the PMF diagnostics is provided in section S2 in the supplement (Fig. S2-S6). For the

convenience of discussions, we have grouped these factors based on shared characteristics of certain factors.

Table 1. Summary of molecular characteristics of 9 discussed non-nitrated-phenols factors. The calculation of the relevant parameters is given in section S3 in the supplement. Major peaks of each factor are summarized in section S4 in the supplement.

Factor	Average concentrat ion (cm-3)	Effective formulae	MW (g mol ⁻¹)	OSc	O:C	N:C	DBE	log ₁₀ (C*(μg m ⁻ 3)) in 300K
Aro-OOMs	1.86E+07	$C_{9.1}H_{14.3}O_{6.1}N_{0.6}$	230.2	-0.52	0.73	0.08	2.6	-1.7
Temp-related	4.50E+07	$C_{6.8}H_{10.2}O_{6.0}N_{0.5}$	195.8	-0.02	0.95	0.08	2.5	-1.4
Aliph-OOMs	2.11E+07	$C_{7.5}H_{12.2}O_{6.7}N_{1.2}$	225.7	-0.55	0.96	0.17	1.9	0.0
Photo-related	4.77E+07	$C_{6.9}H_{11.0}O_{7.4}N_{1.2}$	228.3	-0.28	1.18	0.20	1.8	-1.1
O _x & SOA-related	2.59E+07	$C_{6.6}H_{9.8}O_{6.8}N_{1.1}$	214.2	-0.24	1.11	0.19	2.2	-0.3
Isop-OOMs	2.83E+07	$C_{5.5}H_{9.6}O_{6.9}N_{1.4}$	205.8	-0.51	1.34	0.28	0.9	1.2
BVOCs-OOMs I	1.68E+07	$C_{7.2}H_{11.5}O_{7.0}N_{1.0}\\$	224.1	-0.26	1.06	0.16	2.0	-1.4
BVOCs-OOMs II	9.05E+06	$C_{9.2}H_{14.6}O_{7.1}N_{0.9}$	251.3	-0.45	0.83	0.11	2.5	-2.8
BVOCs-OOMs III	1.57E+07	$C_{8.6}H_{13.7}O_{6.9}N_{1.2}$	243.3	-0.64	0.87	0.16	2.1	-0.7

Note: MW is the molecular weight, OSc is the carbon oxidation state, O:C is the oxygen to carbon ratio, N:C is the nitrogen to carbon ratio, DBE is the double bond equivalent, C* the saturation concentration and log₁₀(C*) is the volatility.

3.1 AVOCs daytime chemistry

The following daytime factors are characterized by C_6 - C_9 OOMs (Fig. 2(a)), considered to be derived from the oxidation of anthropogenic VOCs in this urban atmosphere, while we cannot completely exclude the present of BVOCs-derived OOMs, such as C_5 and C_{10} OOMs.

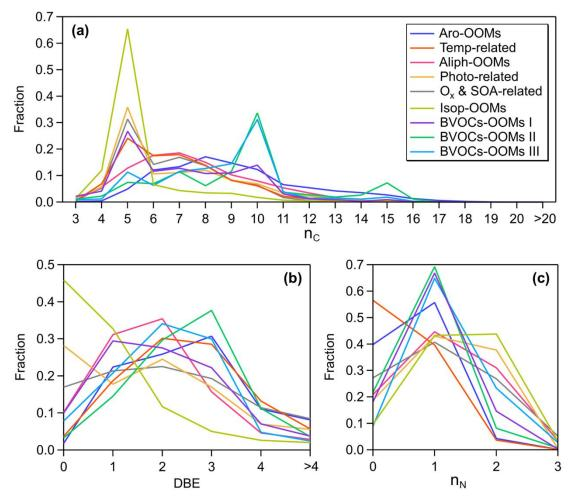


Figure 2. The distributions of observed non-nitro OOMs grouped by (a) the number of carbon atoms (n_C) , (b) DBE, and (c) the number of nitrogen atoms (n_N) in 9 factors. Since the signals of RO_2 are very weak, RO_2 from BVOCs OOMs I and BVOCs OOMs II are excluded in (b) to keep the integer value of DBE.

Aro-OOMs factor

The effective DBE of this factor is the largest among all factors (Table 1), with main signals come from compounds with DBE > 2 (Fig. 2(b)) and consistent with the nature of the oxidation products of aromatics (Fig. 3(a)). Combined with the correlation with the production rates of OH-initiated primary peroxy radicals (RO₂) from aromatics calculated by Eq. (4) (Fig. 4), this factor is supposedly dominated by aromatics-derived OOMs (Aro-OOMs). The Aro-OOMs factor increases from 5:00 LT with a maximum at 10:00 LT and a sub peak around 16:00 LT (Fig. 3(e)), following the diurnal variations of P_{RO_2} of C_7 - C_{10} aromatics (Fig. 4(b-d)) but poorly correlated with P_{RO_2} of benzene (Fig. 4(a)). Furthermore, OOMs with 8 carbon atoms have the highest signal in this factor (Fig. 2(a)), derived from the most abundant C_8 -aromatics + styrene RO₂ (Fig. 4(f)). Both of these can be explained by the fact that substituted aromatics have higher OH reactivity (Bloss et al., 2005) and higher HOM yields (Wang et al., 2017;Molteni

et al., 2018) than their homologues with less carbon atoms. In terms of molecular formula, the aromatics-derived OOMs have an overlap with monoterpenes-derived OOMs (Mehra et al., 2020). Monoterpenes can contribute more C_{10} OOMs than aromatics ($P_{MT-RO_2} > P_{C_{10} Aro-RO_2}$), but aromatics play a more important role in total in this factor since they provide more RO_2 in the urban atmosphere (Fig. 3(f)).

$$P_{RO_2} = k_{OH+VOC} \bullet [OH] \bullet [VOC]$$
 (4)

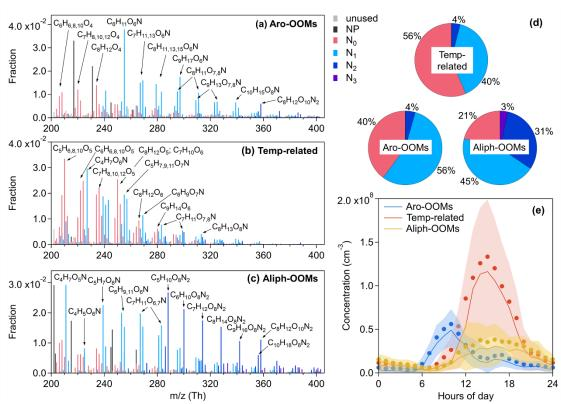


Figure 3. Mass spectra of (a) the Aro-OOMs factor, (b) the Temp-related factor, (c) the Aliph-OOMs factor, and the elemental formulas of major peaks are labeled above them. Peaks are color-coded by n_N as indicated at the top right of the figure, and the fractions of peaks grouped by n_N are reported in (d) the pie chart. The gray sticks are fluorinated contaminations, or non-identified compounds. The nitrated phenols are drawn separately with black peaks in (a), (b) and (c), and were not included in (d). So nN can more reliably represent the number of nitrate groups in each molecule. Diurnal patterns (Beijing time) of these three factors are shown in (e), the bold solid lines are the median values, shaded areas represent percentiles of 75 % and 25 % and solid circles represent mean values.

The main molecules of the Aro-OOMs factor are summarized in Table S2. The $C_xH_{2x-5}O_6N$ (x=6-12, of which $C_8H_{11}O_6N$ is the most intense) series can be produced by the reaction (R1a) of NO with the bicyclic peroxy radicals (HO-Ar-(O₂)₂), the key intermediates for aromatics oxidation proposed in the MCM (Bloss et al., 2005;Birdsall and Elrod, 2011). And here dihydroxy nitro-BTEX ($C_xH_{2x-7}O_4N$, x=6-8) can be treated

as indicators of aromatics oxidation. In addition to the conventional products, $C_9H_{13}O_{7-9}N$ from the $C_xH_{2x-5}O_{7-9}N$ (x=7-13) series are also significant in the OH-initiated and NO_x-influenced oxidation experiments of 1,2,4-trimethylbenzene (Zaytsev et al., 2019) and of 1,3,5-trimethylbenzene (Tsiligiannis et al., 2019). More oxygenated compounds may come from auto-oxidation and multigenerational OH attacks. However, the effective OSc of this factor (Table 1) is lower than that of oxidation products of aromatics in recent laboratories (Zaytsev et al., 2019;Tsiligiannis et al., 2019;Garmash et al., 2020;Wang et al., 2020c). We speculate that the abundances of NO_x relative to oxidants and precursors in these experiments are not sufficient to reproduce the atmospheric conditions during our observation, or that HOMs are more concentrated in aerosols due to the large condensation sink on this site (Qi et al., 2015). Although species with DBE < 3 (Fig. 2(b)) in this factor are most likely produced from multiple OH attacks in aromatics oxidation, we can't rule out the contribution of alkanes coemitted with aromatics, such as the series $C_xH_{2x-1}O_6N$ (x=5-14).

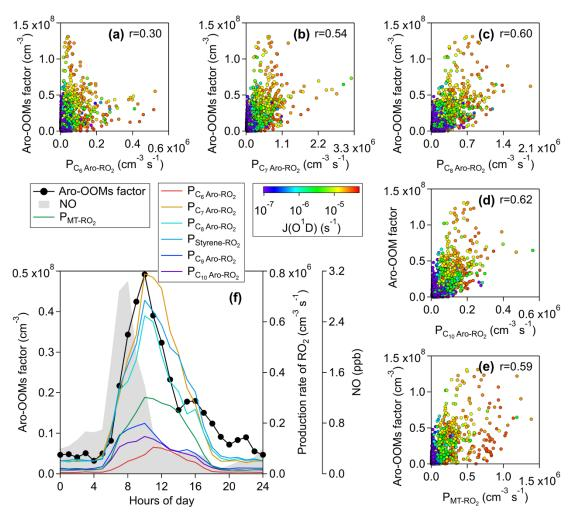


Figure 4. Correlations of the Aro-OOMs dominated factor with production rate of RO_2 from OH-initiated oxidation of (a) benzene ($P_{C_6 \text{ Aro-RO}_2}$), (b) toluene ($P_{C_7 \text{ Aro-RO}_2}$), (c) $P_{C_8 \text{ Aro-RO}_2}$, (d) $P_{C_8 \text{ Aro-RO}_2}$, (d) $P_{C_{10} \text{ Aro-RO}_2}$, and (e) Monoterpenes

 (P_{MT-RO_2}) . All the scatters are colored by $J(O^1D)$, to show the difference between day and night. The median diurnal patterns of this factor and related parameters are plotted in (f).

Temp-related factor

This factor is named due to good correlation with temperature (Fig. 5), and shows maximum intensity in the afternoon around 15:00 (Fig. 3(e)). The Temp-related factor is the only one dominated by non-nitrogenous organics (Fig. 3(b) and (d)), and has the highest effective OSc (Table 1) among all the factors. The C_xH_{2x-4}O₅ (x=5-11, summarized in Table S3), C_xH_{2x-2}O₅ (x=5-10), C_xH_{2x-6}O₅ (x=5-11), and C_xH_{2x-4}O₆ (x=5-10) series are possibly products from RO₂ terminated by HO₂ (R2a), or closed-shell products from RO in reactions R3a or R3b. Temperature starts to rise at 6:00 LT (Fig. 12(b)), but this factor does not accumulate significantly until after about 10:00 LT (Fig. 3(e)), when the mixed level of NO is reduced to 1 ppb (Fig. 4(f)). This phenomenon suggests a probability of HO₂-driven chemistry of this factor under low NO conditions, since that NO can consume HO₂ and compete with HO₂ for RO₂. Such low-NO atmospheric oxidation pathways have been suggested to be non-negligible in the afternoon in central Beijing (Newland et al., 2021).

A factor caused by similar chemical processes called isoprene afternoon was discovered in the nitrate CI-APi-TOF data collected at a forest site in Centreville, Alabama, USA (Massoli et al., 2018), correlated well with HO₂, O₃, and temperature. We also observed a number of isoprene oxidation products in the Temp-related factor (nC = 4, 5 in Fig. 2(a)). Many of the $C_xH_{2x-1}O_6N$ (x=3-7) and $C_xH_{2x-3}O_6N$ (x=4-9) series were also present in the light HOMs factor which was supposed to be fragments from the oxidation of larger VOCs (e.g., monoterpene) in Hyyti äl ä, Finland (Yan et al., 2016). While at the SORPES station, the C₆-C₉ ions should mainly come from the oxidation of anthropogenic VOCs. At lower temperatures, the propensity of condensable organic molecules to condense into aerosol makes the concentration measured using nitrate CI-APi-TOF lower. Thus, the total concentration of the Temp-related factor in the gas and aerosol phases was calculated based on gas-particle equilibrium (section S5 in the supplement), and was found to be still temperature dependent (Fig. S7), illustrating the temperature-influenced chemical process controlling the factor. For instance, Unimolecular reaction rates like RO₂ H-shifts increase qualitatively with temperature (Bianchi et al., 2019; Frege et al., 2018).

418
419

$$RO_2 \cdot + NO \rightarrow RONO_2$$

(R1a)
420

 $RO_2 \cdot + NO \rightarrow RO \cdot + NO_2$

(R1b)
421

 $RO_2 \cdot + HO_2 \cdot \rightarrow ROOH + O_2$

(R2a)
422

 $RO_2 \cdot + HO_2 \cdot \rightarrow RO \cdot + OH + O_2$

(R2b)
423

 $RO \cdot + O_2 \rightarrow RC = O + HO_2 \cdot$

(R3a)

RO • + $O_2 \rightarrow \text{fragments}$ (R3b)

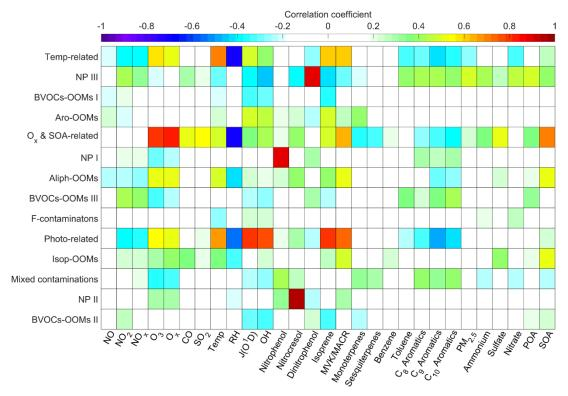


Figure 5. Correlations of PMF factors with external gas-phase and particulate tracers from other instruments deployed at the SOPRES station, with the color representing the Pearson correlation coefficients. From left to right, the tracers are gas-phase species (NO, NO₂, NO_x, O₃, CO, SO₂), meteorological data (temperature (Temp), relative humidity (RH), photolysis constants (J(O¹D))), nitrate CI-APi-TOF data (OH, nitrophenol, nitrocresol, dinitrophenol), PTR-ToF-MS data (isoprene, methyl vinyl ketone/methacrolein (MVK/MACR)), monoterpenes, sesquiterpenes, benzene, toluene, C₈ aromatics, C₉ aromatics, C₁₀ aromatics), PM_{2.5}, and ACSM data (ammonium, sulfate, nitrate, POA, SOA).

Aliph-OOMs factor

This factor is dominated by organic nitrates (Fig. 3(c) and (d)), and contains the bulk of anthropogenic di-nitrates and tri-nitrates. The $C_xH_{2x-2}O_8N_2$ (x=4-13, summarized in Table S4) and $C_xH_{2x}O_8N_2$ (x=4-9) series have not been reported in aromatics oxidation experiments under high NO_x conditions (Tsiligiannis et al., 2019; Wang et al., 2020c), and nor in the forest or rural environments (Yan et al., 2016; Massoli et al., 2018). A reasonable assumption is that these saturated or nearly saturated compounds are the products of aliphatics (including alkanes, alkenes, aliphatic alcohol, etc.) during their oxidation affected intensively by NO_x in the urban atmosphere. The Aliph-OOMs factor has a broad afternoon peak lasting from 14:00 to 19:00 LT (Fig. 3(e)), suggesting that the formation of multi-nitrate requires enough OH exposure time.

Considering a simple scenario of alkane photo-oxidation under high NO_x conditions:

the RO₂ generated from OH attack is completely terminated by NO (Fig. 6(a)). The chain-retaining products are C_nH_{2n}O (one more carbonyl group than the precursor) and $C_nH_{2n+1}O_3N$ (one more nitrate group than the precursor), and the re-oxidation of these products is a repetition of the above process which is defined as the basic reaction scheme. The multiple (1st to 3rd) generation products of alkanes summarized in Fig. 6(b) are regarded as reference compounds, which we compare OOMs with to investigate other mechanisms that differ from those shown in Fig. 6(a). Specifically, this comparison is performed between the reference molecule and OOMs with the same numbers of carbon, hydrogen and nitrogen atoms, but different numbers of oxygen atoms. The number of extra oxygen $(n_{0_{extra}})$ from each aliphatic OOM over its corresponding reference molecule was calculated by Eq. (5), that is, subtracting carbonyl and nitrate oxygens from the molecule. Thus, the $n_{0_{\text{extra}}}$ can represent the additional oxygenated moieties such as hydroxyl group (-OH), peroxy group (-OOH), and possibly ether group. These functional groups may come from RO isomerization (Orlando et al., 2003), the addition of OH to alkenes, or pre-existing moieties in the precursor, RO₂ autoxidation or specific RO₂ bimolecular termination reactions $(RO_2+RO_2, RO_2+HO_2).$

$$n_{O_{\text{extra}}} = n_{O} - DBE - 3 \times n_{N}$$
 (5)

As showed in Fig. 6(c), aliphatic OOMs in this factor are mainly the third-generation products followed by the second-generation products, and both of which have one or two oxygen-containing functional groups in addition to the carbonyls and nitrates. It should be noted that the first-generation (Fig. 6(a)) and basic products (Fig. 6(b)) here are underestimated due to the low sensitivity of nitrate CI-APi-TOF to these compounds. The multifunctional products of aliphatics are condensable to form SOA (correlation coefficients with SOA showed in Fig. 5). Recent work has showed that autoxidation is more common than previously thought (Wang et al., 2021), and more studies are needed to explore the oxidation mechanisms of anthropogenic aliphatics and to evaluate their contribution to SOA.

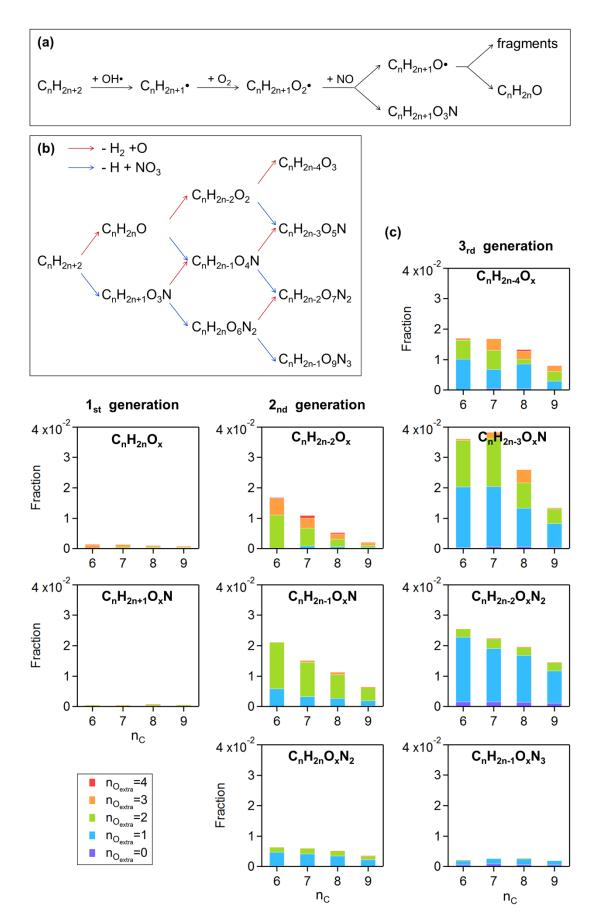


Figure 6. (a) Simplified oxidation mechanism for alkanes attacked by OH once under

NO_x-controlled conditions. (b) summarizes the changes in molecular formula of the 1st to 3rd generation products of alkanes, based on the basic reaction scheme in (a). (c) shows the fraction of potential alkanes-derived compounds in the Aliph-OOMs factor. The compounds listed in (c) are grouped according to the molecular formulas in (b), i.e., the same number of carbon, hydrogen and nitrogen atoms, but different numbers of oxygen atoms. The bars in (c) are colored with n_{Oextra}. Please see text for details

491 about n_{Oextra}.

3.2 Isoprene-related chemistry

The following factors are characterized by C₅ OOMs (Fig. 2(a)), of which an isoprene dihydroxyl dinitrate C₅H₁₀O₈N₂ (charged by NO₃⁻ at m/z 288 Th) is the fingerprint molecule (Fig. 7). Apart from isoprene-derived compounds, OOMs formed from other precursors undergoing the similar chemical processes are also allocated to these three factors.

Photo-related factor

This factor is defined based on its correlation with $J(O^1D)$ (Fig. 5), having an apparent diurnal cycle with a peak at 12:00 LT (Fig. 7(e)). The major peak of the Photo-related factor is $C_5H_{10}O_8N_2$ (Fig. 7(a)), most probably generating from double OH attack proceed with double RO_2+NO termination (Jenkin et al., 2015). $C_5H_{10}O_8N_2$ can be also produced in NO_3+ isoprene system (Ng et al., 2008;Zhao et al., 2020), whereas in this study, the nocturnal $C_5H_{10}O_8N_2$ is principally from the Isop-OOMs factor (Fig. 8(b)) which will be discussed later. Other peaks with $nC \le 5$, like $C_5H_7O_7N$, $C_4H_7O_6N$, $C_5H_9O_6N$, are also likely to be the isoprene products. The total signal of compounds with nC > 5 is not low, although their respective proportions are not as prominent as C_5 species (Fig. 7(d)), implying the contribution of other precursors together with isoprene. In addition, the relationship of this factor with isoprene and $J(O^1D)$ together (Fig. 5) reveals the effect of light-dependent emission of isoprene on it.

Ox & SOA-related factor

The atmospheric oxidation of VOCs produces low-volatile compounds, forming SOA through gas-particle partitioning, and concurrently promotes ozone formation (Atkinson, 2000). Both SOA and O_x have long lifetimes (>12 h), and their correlations have been extensively investigated (Herndon et al., 2008; Wood et al., 2010; Hu et al., 2016). The OOMs factor related to ozone and SOA together (Fig. 5), having slightly elevated concentrations during daytime (Fig. 7(e)), is considered to be generated from this photochemical aging process. Apart from C₅H₁₀O₈N₂, other isoprene multi-nitrates are also present in this factor. C₅H₉O₁₀N₃, an isoprene hydroxyl trinitrate requiring at least two steps of oxidation found in the experimental study on isoprene oxidation by

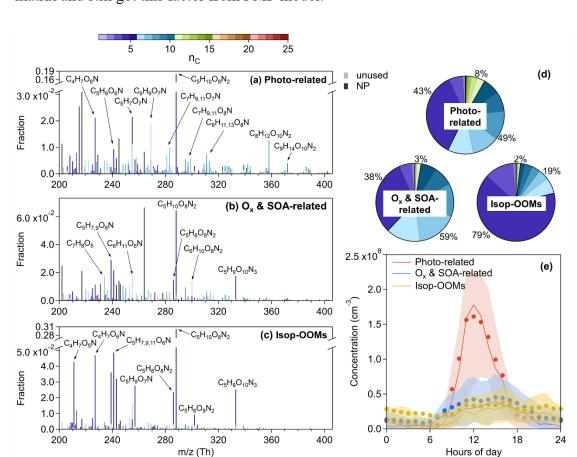


Figure 7. Mass spectra of (a) the Photo-related factor, (b) the O_x & SOA-related factor, (c) the Isop-OOMs factor, and the elemental formulas of major peaks are labeled above them. Peaks are color-coded by n_C as indicated at the top of the figure, and the fractions of peaks grouped by n_C are reported in (d) the pie chart. The gray sticks are fluorinated contaminations, or non-identified compounds. The nitrated phenols are drawn separately with black peaks in (a), (b) and (c). The molecules represented by the gray and black sticks were not included in (d). Diurnal patterns of the three factors are shown in (e), the bold solid lines are the median values, shaded areas represent percentiles of 75 % and 25 % and solid circles represent mean values.

Isop-OOMs factor

The mass spectra of the Isop-OOMs factor, as its name implies, is exclusively contributed by isoprene-derived compounds (Fig. 7(c)). C₅H₁₀N₂O₈ contributes about 30% of the intensity of this factor, and the dominance of C₅H₁₀N₂O₈ was also found in the isoprene nitrates type I factor in Centreville (Massoli et al., 2018). In addition to multi-nitrates (C₅H₁₀O₇₋₈N₂, C₅H₈O₆₋₉N₂, and C₅H₉O₁₀N₃ summarized in Table. S6), several mononitrate series (C₄H₇O₅₋₇N, C₅H₉O₄₋₉N, C₅H₇O₅₋₈N, and C₅H₁₁O₅₋₆N) of this factor are also abundant in the isoprene nitrates type II factor in Centreville (Massoli et al., 2018). Many of isoprene nitrates here have been specially investigated in our previous observations in the YRD (Xu et al., 2021), and have been discovered in other filed measurements (Lee et al., 2016;Massoli et al., 2018) and in many laboratories (Ng et al., 2008;Lambe et al., 2017). Generally, these compounds are second- and third-generation OH oxidation products of isoprene under high-NO_x conditions (Wennberg et al., 2018).

The diurnal pattern of the Isop-OOMs factor is relatively unclear (Fig. 7(e)), with obvious differences between mean and median values usually caused by plume events. This indicates that isoprene chemistry, usually varying evidently from day (OH-initiated) to night (NO₃-initiated), is not the driver of this factor. This factor correlates positively with MVK / MACR and SOA (r>0.50, showed in Fig. 5), but not with isoprene and OH. It seems that these isoprene OOMs are produced elsewhere and then transported due to their longer lifetime determined by their relatively high volatility (Table 1). The Isop-OOMs factor in the continental air masses are more intensive than those in the coastal and YRD air masses (Fig. S8), consistent with the spatial distribution of isoprene emissions (Sindelarova et al., 2014). An archetypal episode affected by continental air masses (August 13 to August 17, 2019) is showed in Fig. 8. During this period, C₅H₉O₁₀N₃ was almost entirely transported, while C₅H₁₀O₈N₂ has strong in situ photochemical generation, in addition to the source of transport.

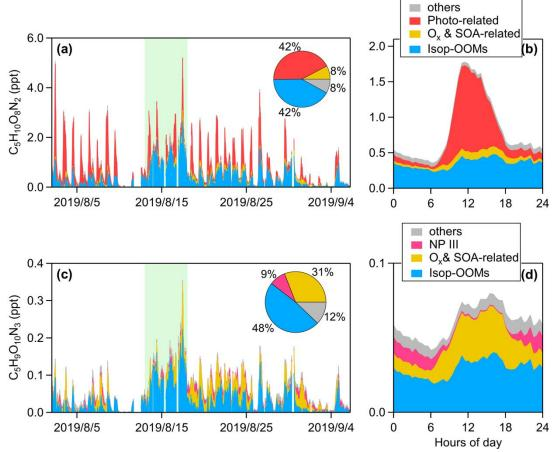


Figure 8. Stacked (a) time series and (b) mean diurnal pattern of isoprene dihydroxyl dinitrate ($C_5H_{10}O_8N_2$). Stacked (c) time series and (d) mean diurnal pattern of isoprene hydroxyl trinitrate ($C_5H_9O_{10}N_3$). The contribution ratios of each PMF factor to these two compounds are reported in the pie chart respectively. The light green shaded area represents a typical episode influenced by transported continental air masses (August 13 to August 17, 2019).

3.3 BVOCs nighttime chemistry

The following nighttime factors are characterized by C_{10} OOMs (Fig. 2(a)), which are identified as the oxidation products of monoterpenes. Except for the BVOCs-OOMs I factor (Fig. 9(a)), the contribution of isoprene-derived OOMs was much lower in these factors. Compared to the above isoprene-related factors, $C_5H_{10}O_8N_2$ and $C_5H_9O_{10}N_3$ was no longer significantly present in the following factors.

BVOCs-OOMs I factor

The first nighttime factor has its maximum concentration at around 20:00 LT, and decreases to very low value during the day. It is moderately correlated with the production rate of NO_3 radical (P_{NO_3} derived from Eq. 6) at night, and reaches high intensity only under conditions of NO below 1 ppb (Fig. 10(a)), indicating a chemical

process of NO₃ radical. The concentration of this factor is mainly from C₅ peaks, followed by C₆-C₁₀ peaks (Fig. 9(d)), about 80% of which are ONs (Fig. 2(c)), designating the oxidations of isoprene and monoterpenes by NO₃ (BVOCs-OOMs I). In the case of isoprene oxidation, the nitrate groups of C₅H₉O₄₋₈N, C₅H₇O₅₋₈N and C₄H₇O₅₋₆N series (summarized in Table S8) are likely to come from the addition of NO₃. Next, the C₅H₁₀O₈₋₉N₂ and C₅H₈O₇₋₁₀N₂ series are probably second-generation products. These compounds derived from isoprene+NO₃ system have been discussed in previous laboratory (Kwan et al., 2012;Zhao et al., 2020) and ambient data sets (Ayres et al., 2015;Xiong et al., 2015). Additionally, The C₆-C₁₀ species are potentially the products of monoterpenes degraded by NO₃.

$$P_{NO_3} = k_{NO_2 + O_3} \bullet [NO_2] \bullet [O_3]$$
 (6)



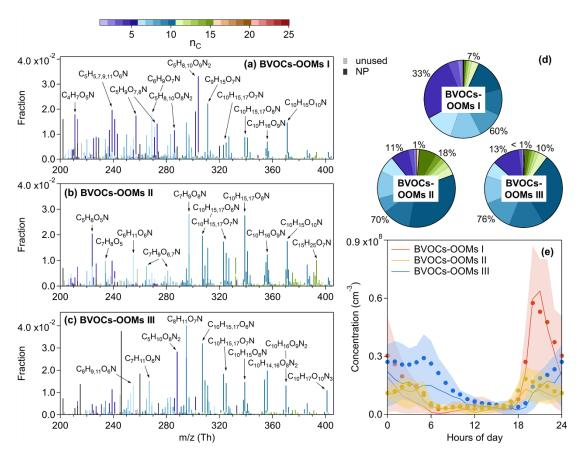


Figure 9. Mass spectra of (a) the BVOCs-OOMs II factor, (b) the BVOCs-OOMs II factor, (c) the BVOCs-OOMs III factor, and the elemental formulas of major peaks are labeled above them. Peaks are color-coded by n_C as indicated at the top of the figure, and the fractions of peaks grouped by n_C are reported in (d) the pie chart. The gray sticks are fluorinated contaminations, or non-identified compounds. The nitrated phenols are drawn separately with black peaks in (a), (b) and (c). The molecules represented by the gray and black sticks were not included in (d). Diurnal patterns of these three factors are shown in (e), the bold solid lines are the median values, shaded areas represent percentiles of 75 % and 25 % and solid circles represent mean values.

BVOCs-OOMs II factor

The second nighttime factor are intense at night and over five times lower during the day. Like the BVOCs-OOMs I factor, this factor has high concentrations when NO is reduced leading to increased NO₃ availability (Fig. 10(b)), and about 80% of compounds in this factor are ONs (Fig. 2 (c)). Accordingly, this may also be a factor strongly influenced by NO₃. It is dominated by C₆-C₁₀ OOMs, among which the highest intensity is at C₁₀ (Fig. 9(d)), coherent with the nature of monoterpene products (BVOCs-OOMs II). This factor has weaker signals at C₁₅ which are plausibly the products of sesquiterpenes but could also be dimmers formed from R4 (monoterpenes + isoprene or monoterpenes + C₅ monoterpenes fragments). Compared to the BVOCs OOMs I factor (Fig. 9(d)), this factor has more large mass molecules (C₁₀) and fewer small mass molecules (C₅), resulting in an effective volatility over one order of magnitude lower. A NO₃-initiated factor, called the nighttime type-2 factor, has also been discovered in Hyyti ä ä Finland (Yan et al., 2016), but the similar factor we found has a higher proportion of organic nitrates, due to the more abundant NO_x here.

$$RO_2 \bullet + R'O_2 \bullet \rightarrow ROOR' + O_2$$
 (R4)

644
$$C_{10}H_{16} + NO_3 \bullet \xrightarrow{O_2} C_{10}H_{16}NO_5 \bullet \xrightarrow{H-shift+O_2} C_{10}H_{16}NO_7 \bullet$$

645
$$\xrightarrow{\text{H-shift}+O_2}$$
 $C_{10}H_{16}NO_9 \bullet \xrightarrow{\text{H-shift}+O_2}$ $C_{10}H_{16}NO_{11} \bullet$

646 (R5a)

648
$$C_{10}H_{16} + NO_3 \bullet \xrightarrow{O_2} C_{10}H_{16}NO_5 \bullet \to C_{10}H_{16}NO_4 \bullet \text{ (Alkoxy)}$$

649
$$\xrightarrow{\text{H-shift}+O_2}$$
 $C_{10}H_{16}NO_6 \bullet \xrightarrow{\text{H-shift}+O_2}$ $C_{10}H_{16}NO_8 \bullet$

650 (R5b)

In terms of fingerprint molecules of this factor (summarized in Table S9), The $C_{10}H_{15}O_{5-12}N$ series are carbonyl products from precursor RO_2 or RO terminations, while the $C_{10}H_{17}O_{5-9}N$ series are alcohol or hydroperoxide products from precursor RO_2 terminations. The $C_7H_9O_{6-8}N$, $C_9H_{15}O_{6-9}N$, $C_9H_{13}O_{7-10}N$, and $C_8H_{13}O_{7-8}N$ series are expected to be fragments. The closed-shell compounds mentioned above have been reported in the experiments of monoterpenes + NO_3 system (Nah et al., 2016;Faxon et al., 2018;Takeuchi and Ng, 2019).

It is noteworthy that a set of nitrogen-containing radicals, $C_{10}H_{16}O_{6-11}N$ (peak fitting are shown in Fig. S9), is present in the BVOCs-OOMs II factor. Starting from a generic monoterpene molecule with the formula $C_{10}H_{16}$, the NO₃ addition with fast O₂ addition results in a peroxy radical with the formula $C_{10}H_{16}O_5N$, If the initial intermediate RO₂

is capable to proceed via autoxidation by the formal addition of O_2 , we expect radicals, $C_{10}H_{16}O_{5+2x}N$ (x denotes times of autoxidation performed) with an odd oxygen number, to be formed (R5a). In addition, peroxy radicals with an even oxygen number, $C_{10}H_{16}O_{6+2x}N$, are likely produced via reaction chain 5b: (1) RO₂ is propagated to RO through bimolecular reactions, and (2) RO isomerize to an alcohol by internal H abstraction forming a carbon-centered radical (Orlando et al., 2003;Orlando and Tyndall, 2012), (3) the carbon-centered radical can again take up an oxygen molecule and follow the autoxidation route. The $C_{10}H_{16}O_9N$ radical is also moderately intense in the BVOCs-OOMs I factor (Fig. 9(a)), testifying the presence of NO₃ chemistry. These $C_{10}H_{16}O_{6-11}N$ radicals are also reported in the CLOUD chamber (Yan et al., 2020). In addition to C_{10} radicals, a C_5 radical, $C_5H_8O_5N$ (peak fitting are shown in Fig. S9), is also found in the BVOCs-OOMs II factor. $C_5H_8O_5N$ are possibly derived from the oxidation of isoprene initiated by NO₃, as observed in the laboratory (Zhao et al., 2020). Another hypothesis is that $C_5H_8O_5N$ is formed from the fragmentation process of monoterpenes.

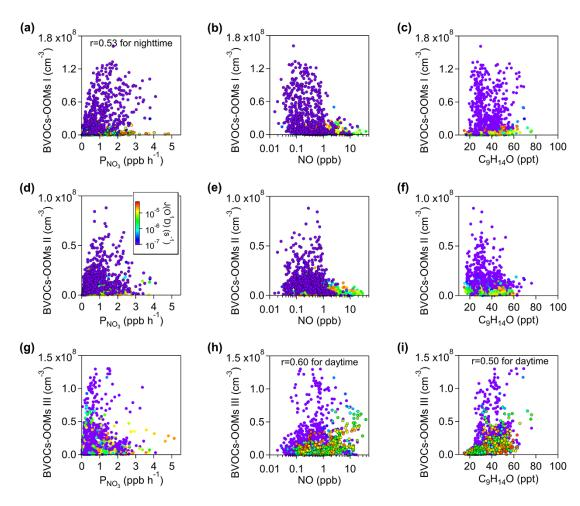


Figure 10. Scatter plots of the BVOCs-OOMs I factor with (a) P_{NO_3} , (b) NO, and (c) nopinone (C₉H₁₄O). Scatter plots of the BVOCs-OOMs II factor with (d) P_{NO_3} , (e) NO, and (f) nopinone (C₉H₁₄O). Scatter plots of the BVOCs-OOMs III factor with (g) P_{NO_3} ,

(h) NO, and (i) nopinone (C₉H₁₄O). All the scatters are colored by J(O¹D), to show the difference between day and night. Pearson correlation coefficient showed in (a) is calculated for nighttime, but the correlation coefficients in (c) are only for daytime.

BVOCs-OOMs III factor

The third nighttime factor (BVOCs-OOMs III) is dominated by nitrogen-containing species with a contribution ratio about 90%, among which dinitrates account for more than 20% (Fig. 2(c)). When grouped by carbon numbers, C₁₀ OOMs have the strongest signal. Unlike the above two NO₃-related factors, this factor shows no correlation with P_{NO3}, but has positive correlation with NO, especially during the daytime (Fig. 10(c)). C₉H₁₄O, a typical product of NO-affected monoterpenes oxidation (Calogirou et al., 1999), is found to be correlated with this factor (Fig. 10(c)). It is reasonable to infer that these organic nitrates may come from terminations of monoterpenes-RO₂ by NO. In addition to the elevated intensity during the nighttime, this factor still remains at a relatively high concentration in the morning, which is much higher than that of the two NO₃-related factors (Figure 9(e)). Owing to the suppression of NO to RO₂ autoxidation and the relatively insufficient oxidant in dark environment, the effective OSc of the BVOCs-OOMs III factor is lower than other factors. Apart from the mononitrates summarized in Tabel S10, the C₁₀H₁₆O₇₋₁₀N₂ (dinitrates) and C₁₀H₁₇O₁₀N₃ (a trinitrate charged by NO₃⁻ at m/z 401) are most likely the result of multiple-generation processes involving OH or NO₃ oxidation of monoterpenes proceeding RO₂ + NO terminations. A similar factor, called terpene nitrates, has also been reported in Centreville, USA (Massoli et al., 2018), while in Hyyti ä ä, Finland (Yan et al., 2016), it's that the daytime type-1 factor is related to NO.

3.4 Nitrated phenols factors

Nitrated phenols are of concern, because of their phytotoxicity (Rippen et al., 1987) and as an important chromophores of brown carbon in aerosol (Desyaterik et al., 2013;Mohr et al., 2013). The sources of these highly volatile compounds are attributed to biomass burning, vehicle exhausts, and secondary gas or aqueous phase production (Harrison et al., 2005). Here we identified three factors about NP, including the NP I factor dominated by nitrophenol, the NP II factor dominated by substituted nitrophenols, and the NP III factor dominated by dinitrophenols. Although the mass spectrum of the NP III factor is less pure than the NP I & II factors (Fig. 11), its time series follows well with C₆H₄O₅N₂ (Fig. 11(f)), implying that this factor is driven by di-nitrated-phenols chemistry. Since nitrated phenols have been broadly investigated and relatively clearly recognized (Harrison et al., 2005; Yuan et al., 2016; Wang et al., 2018b; Cheng et al., 2021), they are not discussed too much here. It seems that the chemistry of nitrated phenols is distinctive to other OOMs.

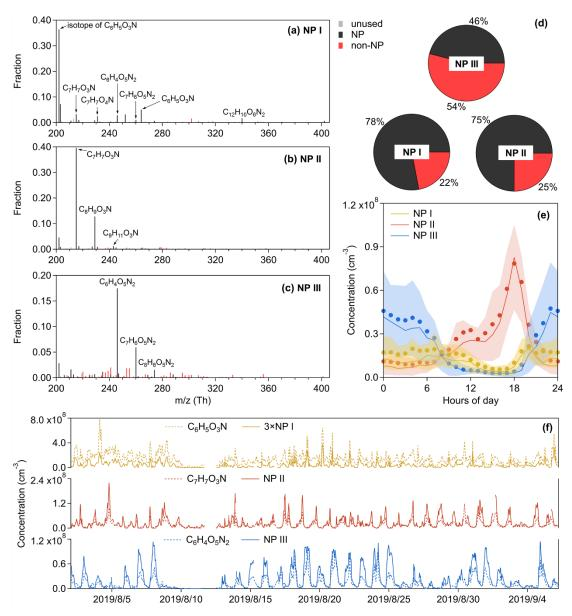


Figure 11. Mass spectra of (a) the NP I factor, (b) the NP II factor, and (c) the NP III factor, and the elemental formulas of major peaks are labeled above them. The gray sticks are fluorinated contaminations, or non-identified compounds. The nitrated phenols are drawn separately with black peaks in (a), (b) and (c), while other OOMs are plotted as red peaks. The molecules represented by the gray were not included in (d). Diurnal patterns of these three factors are shown in (e), the bold solid lines are the median values, shaded areas represent percentiles of 75 % and 25 % and solid circles represent mean values. (f) Time series of PMF factors and tracers.

3.5 Ensemble chemical properties

After performing PMF analysis, over 1000 non-nitro molecules have been identified through HR peaks fitting in each factor. The mean concentration of total non-nitro OOMs reconstructed from the selected PMF solution is about 2.1×10^8 molecules cm⁻³. Ensemble chemical properties of these non-nitro OOMs are summarized in Fig. 12. The

number of carbon atoms implies the precursor information of OOMs. C_5 OOMs, which principally consist of isoprene products benefited from the high reactivity and intensive emissions of isoprene in summer, are the most abundant (Fig. 12(c)). While C_6 - C_9 OOMs are mostly likely formed from the oxidation of AVOCs such as aromatics and aliphatic series in the urban and suburban atmosphere, and as we expected, these AVOCs-derived OOMs account for about 50% of the total signal (Fig. 12(c)). The intensity of OOMs decreases from C_7 to C_9 determined by the concentration distribution of precursors, but becomes a plateau at C_{10} (Fig. 12(c)), indicating another source of C_{10} OOMs, such as monoterpenes oxidation. These results underscore the formation of SOA precursors from a mixture of anthropogenic and biogenic emissions, under ongoing forest cover increases (Wang et al., 2020a) in highly urbanized eastern China.

In addition to the anthropogenic VOCs, another human-induced perturbation on the formation of OOMs is the NO_x-affected chemistry of VOCs, i.e., RO₂ + NO terminations or NO₃-iniated oxidations. As showed in Fig. 12(c), about 70% of OOMs are nitrogen-bearing compounds, regarded as organic nitrates within the allowed range of uncertainty. If isoprene nitrates are not included, organic nitrates peak at C₇ as do the nitrogen-free species, showing the significant production of organic nitrates through the AVOCs + NO_x pathways. The NO_x effect on AVOCs-derived OOMs, typified by the Aro-OOMs factor and the Aliph-OOMs factor, are not showed in previous ambient measurements (Yan et al., 2016;Lee et al., 2016;Massoli et al., 2018).

OOMs grouped by carbon numbers or nitrogen numbers consistently have absolute high concentrations in the daytime (Fig. 12(a) and (b)), revealing the crucial role of photochemical progress, involving RO_2 + NO termination reactions, on OOMs. In addition, The C_5 - C_{10} OOMs are enhanced again during 19:00-22:00 LT, and the nighttime peak of C_{10} OOMs is even higher than its daytime peak (Fig. 12(a)). The nocturnal C_{10} OOMs are more intense than C_9 OOMs (Fig. 12(a)), and there are more C_{10} nitrates than C_9 nitrates (Fig. 12(c)). These results show the fate of VOCs degraded by NO_3 during the nighttime, which are more important to monoterpenes. In contrast to nitrogen-free OOMs, organic nitrates are enriched through the reactions of BVOCs with NO_3 in the early evening (Fig. 12(b)), as indicated by three BVOCs nighttime chemistry factors.

Apart from reflecting the influence of NO_x , multi-nitrates also imply the multiple generations of VOCs oxidation, which is evident in the products of isoprene (e.g., $C_5H_{10}O_8N_2$ and $C_5H_9O_{10}N_3$) due to its two carbon-carbon double bonds. As products of mononitrates, multi-nitrates follow mononitrates in diurnal variation, with double peaks initiated by OH and NO_3 respectively (Fig. 12(b)). Considering that the formation of organic nitrate is only a small branch of RO_2 + NO termination, the contribution of multi-step oxidation should be larger than that shown in Fig. 12(c).

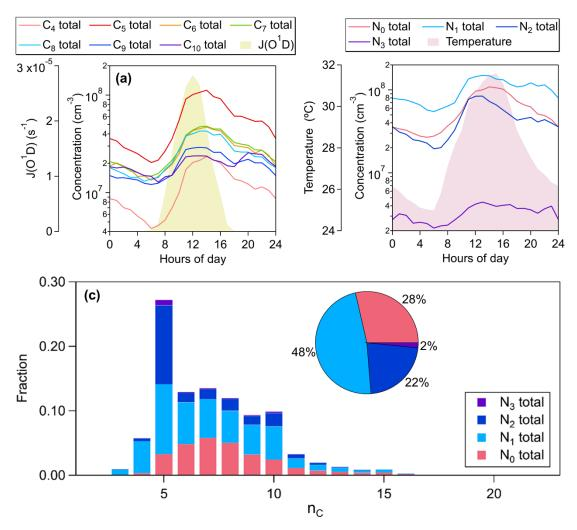


Figure 12. Ensemble chemical properties of non-nitro OOMs reconstructed from the selected PMF solution. (a) Median diurnal cycles of total compounds with carbon number of 5-10 respectively. (b) Median diurnal cycles of total compounds with n_N of 0-3 respectively. (c) The distributions of total observed OOMs at different n_C . OOMs on each carbon number is grouped by nitrogen number, and the total concentration fractions of each groups are reported in the pie chart. Since we selected peaks in the m/z range of 202-404 Th, OOMs with $n_C < 5$ or $n_C > 10$ detected by nitrate CI-APi-TOF are underestimated.

4 Conclusions

We have investigated the sources and characteristics of gas-phase OOMs observed using a nitrate CI-APi-TOF at the SORPES station in the YRD of eastern China, an environment dominated by anthropogenic emissions with enhanced biogenic emissions during summer.

The binPMF analysis, which avoids the uncertainty introduced by high-resolution peak fitting to the input data matrix, was applied to deconvolve the complexity of the data set, and it resolved 14 factors, among which 12 factors have been discussed in detail. A

morning factor (Aro-OOMs), correlated with the production rates of RO₂ from aromatics, is characterized by unsaturated products of aromatics such as C_xH_{2x-5}O₆₋₉N (x=6-12). An afternoon factor (Aliph-OOMs), containing the bulk of C_6 - C_9 dinitrates and trinitrates such as $C_xH_{2x-2}O_8N_2$ (x=4-13) and $C_xH_{2x}O_8N_2$ (x=4-8), is assumed to be derived from aliphatics oxidation. A transported factor (Isop-OOMs), correlates with MVK / MACR and SOA, is exclusively dominated by isoprene nitrates (e.g., C₅H₁₀O₈N₂ and C₅H₉O₁₀N₃). A nighttime factor (BVOCs-OOMs III), related to NO, is dominated by terpenes nitrates such as $C_{10}H_{15}O_6N$, $C_{10}H_{16}O_{7-10}N_2$ and $C_{10}H_{17}O_{10}N_3$. In addition to the factors distinguished by precursors, several factors are driven by chemistry. A factor following the J(O¹D) (Photo-related), consisting of isoprene products mixed with others, is thought to be produced by in situ photochemistry. An afternoon factor (Temp-related), having the most abundant nitrogen-free OOMs such as $C_xH_{2x-4}O_{5-6}$ (x=5-10), $C_xH_{2x-2}O_5$ (x=5-10), and $C_xH_{2x-6}O_4$ (x=5-10), is generated involving temperature-influenced chemistry. A daytime factor (O_x & SOA-related), correlated well with O_x and SOA, indicates the photochemical aging process. Two nighttime factors (BVOCs-OOMs I & II), benefiting from NO₃ and suppressed by NO, are considered to be produced from NO₃-iniated oxidation of BVOCs, and both of them have the fingerprint molecule, C₁₀H₁₆O₉N. The remaining three factors are governed by nitrated phenols.

All of these factors from various precursors are influenced in different ways by NO_x . Over 1000 non-nitro molecules have been identified and then reconstructed from selected solution of binPMF, and about 72% of the total signal are contributed by nitrogen-containing OOMs, almost regarded as organic nitrates formed through RO_2 + NO terminations or NO_3 -initiated oxidations. Moreover, multi-nitrates have a contribution ratio of about 23% to total concentration, indicating the significant presence of multiple oxidation generations, especially for isoprene (e.g., $C_5H_{10}O_8N_2$ and $C_5H_9O_{10}N_3$). The nitrate CI-APi-TOF data set presented here highlight the decisive role of NO_x chemistry on OOMs formation in densely populated areas.

The differences in OOMs observed in different environments are so clear and the underlying causes are well worth thinking. The precursors, oxidants, and formation pathways of OOMs are changing when moving from urbanized areas to pristine regions, as AVOCs and NOx concentrations decrease, and BVOCs concentrations increase. This process can also occur under the trend of global warming and anthropogenic emissions mitigation, but we still know very little about it. Clarifying the variations of compositions, properties and formation efficiency of OOMs will help to understand the evolution of SOA production during this process. In summary, our findings highlight the dramatic interactions between anthropogenic and biogenic emissions, and encourage more investigations from a mechanistic point of view.

Appendix A. The selected solution of binPMF analysis on nitrate CI-APi-TOF data

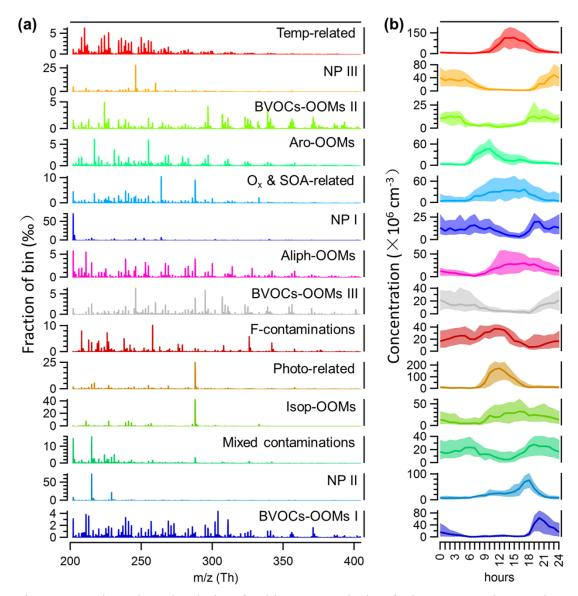


Figure A1. The selected solution for binPMF analysis of nitrate CI-APi-TOF data, showing (a) mass profile and (b) diurnal cycle of different factor.

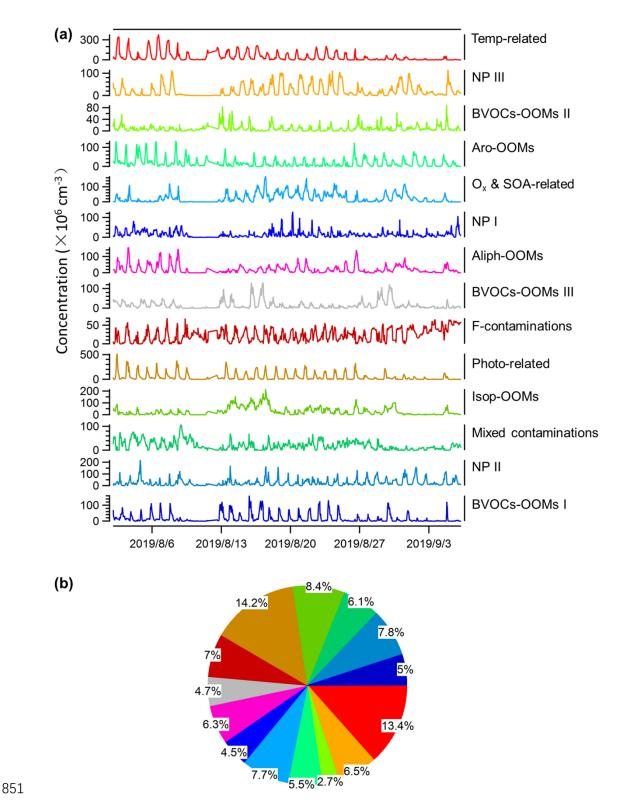


Figure A2. The selected solution for binPMF analysis of nitrate CI-APi-TOF, showing (a) time series of and (b) contribution to total signal reconstructed by PMF of each factor.

Data availability. Measurement data at the SORPES station, including OOMs data and relevant trace gases and aerosol data as well as meteorological data, are available upon

request from the corresponding author before the SORPES database is open to the public.

860

- Author contributions. WN and AD designed this research. YL, YL, DG, CL, ZX, LC,
- TW, LW, PS, XQ, JW and XC conducted the measurements. YL, WN, CY, YZ, DH,
- 2W, and DW analyzed the data. YL, WN, ND, ME and AD wrote the paper.

864865

Competing interests. The authors declare that they have no conflict of interest.

866

- Acknowledgements. We thank colleagues and students at the School of Atmospheric
- 868 Sciences at Nanjing University for their contributions to the maintenance of the
- measurements. We thank the tofTools team for providing tools for mass spectrometry
- analysis.

871

- Financial support. This work was mainly funded by the National Key R&D Program
- of China (2016YFC0202000), the National Natural Science Foundation of China
- 874 (NSFC) project (41875175 and 42075101), the Shanghai Rising-
- 875 Star Program (19QB1402900), Jiangsu Province Key R&D Program Major
- Technology Demonstration (BE 2019704), and US National Science Foundation grant
- 877 CHE-1807530.

878879

Reference

- 881 Atkinson, R.: Atmospheric chemistry of VOCs and NOx, Atmos. Environ., 34, 2063-2101,
- 882 10.1016/s1352-2310(99)00460-4, 2000.
- 883 Ayres, B. R., Allen, H. M., Draper, D. C., Brown, S. S., Wild, R. J., Jimenez, J. L., Day, D. A.,
- Campuzano-Jost, P., Hu, W., de Gouw, J., Koss, A., Cohen, R. C., Duffey, K. C., Romer, P., Baumann,
- 885 K., Edgerton, E., Takahama, S., Thornton, J. A., Lee, B. H., Lopez-Hilfiker, F. D., Mohr, C., Wennberg,
- 886 P. O., Nguyen, T. B., Teng, A., Goldstein, A. H., Olson, K., and Fry, J. L.: Organic nitrate aerosol
- formation via NO₃ + biogenic volatile organic compounds in the southeastern United States, Atmos.
- 888 Chem. Phys., 15, 13377-13392, 10.5194/acp-15-13377-2015, 2015.
- Beck, L. J., Sarnela, N., Junninen, H., Hoppe, C. J. M., Garmash, O., Bianchi, F., Riva, M., Rose, C.,
- 890 Peräkylä, O., Wimmer, D., Kausiala, O., Jokinen, T., Ahonen, L., Mikkilä, J., Hakala, J., He, X.-C.,
- 891 Kontkanen, J., Wolf, K. K. E., Cappelletti, D., Mazzola, M., Traversi, R., Petroselli, C., Viola, A. P.,
- Vitale, V., Lange, R., Massling, A., Nøjgaard, J. K., Krejci, R., Karlsson, L., Zieger, P., Jang, S., Lee, K.,
- 893 Vakkari, V., Lampilahti, J., Thakur, R. C., Leino, K., Kangasluoma, J., Duplissy, E.-M., Siivola, E.,
- Marbouti, M., Tham, Y. J., Saiz-Lopez, A., Petäjä, T., Ehn, M., Worsnop, D. R., Skov, H., Kulmala, M.,
- 895 Kerminen, V.-M., and Sipilä, M.: Differing mechanisms of new particle formation at two Arctic sites,
- 896 Geophysical Research Letters, 48, e2020GL091334, https://doi.org/10.1029/2020GL091334, 2021.
- 897 Berndt, T., Richters, S., Jokinen, T., Hyttinen, N., Kurten, T., Otkjaer, R. V., Kjaergaard, H. G., Stratmann,
- 898 F., Herrmann, H., Sipila, M., Kulmala, M., and Ehn, M.: Hydroxyl radical-induced formation of highly
- 899 oxidized organic compounds, Nature Communications, 7, 10.1038/ncomms13677, 2016.
- 900 Bertram, T. H., Kimmel, J. R., Crisp, T. A., Ryder, O. S., Yatavelli, R. L. N., Thornton, J. A., Cubison,
- 901 M. J., Gonin, M., and Worsnop, D. R.: A field-deployable, chemical ionization time-of-flight mass

- 902 spectrometer, Atmos. Meas. Tech., 4, 1471-1479, 10.5194/amt-4-1471-2011, 2011.
- 903 Bianchi, F., Tröstl, J., Junninen, H., Frege, C., Henne, S., Hoyle, C. R., Molteni, U., Herrmann, E.,
- 904 Adamov, A., Bukowiecki, N., Chen, X., Duplissy, J., Gysel, M., Hutterli, M., Kangasluoma, J.,
- 805 Kontkanen, J., Kürten, A., Manninen, H. E., Münch, S., Peräkylä, O., Petäjä, T., Rondo, L., Williamson,
- 906 C., Weingartner, E., Curtius, J., Worsnop, D. R., Kulmala, M., Dommen, J., and Baltensperger, U.: New
- 907 particle formation in the free troposphere: A question of chemistry and timing, Science, 352, 1109,
- 908 10.1126/science.aad5456, 2016.
- 909 Bianchi, F., Kurten, T., Riva, M., Mohr, C., Rissanen, M. P., Roldin, P., Berndt, T., Crounse, J. D.,
- 910 Wennberg, P. O., Mentel, T. F., Wildt, J., Junninen, H., Jokinen, T., Kulmala, M., Worsnop, D. R.,
- 911 Thornton, J. A., Donahue, N., Kjaergaard, H. G., and Ehn, M.: Highly oxygenated organic molecules
- 912 (HOM) from gas-phase autoxidation involving peroxy radicals: a key contributor to atmospheric aerosol,
- 913 Chem Rev, 10.1021/acs.chemrev.8b00395, 2019.
- 914 Birdsall, A. W., and Elrod, M. J.: Comprehensive NO-dependent study of the products of the oxidation
- of atmospherically relevant aromatic compounds, The Journal of Physical Chemistry A, 115, 5397-5407,
- 916 10.1021/jp2010327, 2011.
- 917 Bloss, C., Wagner, V., Jenkin, M. E., Volkamer, R., Bloss, W. J., Lee, J. D., Heard, D. E., Wirtz, K.,
- 918 Martin-Reviejo, M., Rea, G., Wenger, J. C., and Pilling, M. J.: Development of a detailed chemical
- 919 mechanism (MCMv3.1) for the atmospheric oxidation of aromatic hydrocarbons, Atmospheric
- 920 Chemistry and Physics, 5, 641-664, 10.5194/acp-5-641-2005, 2005.
- 921 Calogirou, A., Larsen, B. R., and Kotzias, D.: Gas-phase terpene oxidation products: a review, Atmos.
- 922 Environ., 33, 1423-1439, https://doi.org/10.1016/S1352-2310(98)00277-5, 1999.
- 923 Canonaco, F., Crippa, M., Slowik, J. G., Baltensperger, U., and Prévôt, A. S. H.: SoFi, an IGOR-based
- 924 interface for the efficient use of the generalized multilinear engine (ME-2) for the source apportionment:
- 925 ME-2 application to aerosol mass spectrometer data, Atmos. Meas. Tech., 6, 3649-3661, 10.5194/amt-6-
- 926 3649-2013, 2013.
- 927 Cheng, X., Chen, Q., Li, Y., Huang, G., Liu, Y., Lu, S., Zheng, Y., Qiu, W., Lu, K., Qiu, X., Bianchi, F.,
- 928 Yan, C., Yuan, B., Shao, M., Wang, Z., Canagaratna, M. R., Zhu, T., Wu, Y., and Zeng, L.: Secondary
- 929 production of gaseous nitrated phenols in polluted urban environments, Environmental Science &
- 930 Technology, 55, 4410-4419, 10.1021/acs.est.0c07988, 2021.
- 931 Crounse, J. D., Nielsen, L. B., Jørgensen, S., Kjaergaard, H. G., and Wennberg, P. O.: Autoxidation of
- 932 organic compounds in the atmosphere, The Journal of Physical Chemistry Letters, 4, 3513-3520,
- 933 10.1021/jz4019207, 2013.
- 934 Desyaterik, Y., Sun, Y., Shen, X., Lee, T., Wang, X., Wang, T., and Collett, J. L.: Speciation of "brown"
- 935 carbon in cloud water impacted by agricultural biomass burning in eastern China, Journal of Geophysical
- 936 Research: Atmospheres, 118, 7389-7399, 10.1002/jgrd.50561, 2013.
- Ding, A., Nie, W., Huang, X., Chi, X., Sun, J., Kerminen, V.-M., Xu, Z., Guo, W., Petäjä, T., Yang, X.,
- 938 Kulmala, M., and Fu, C.: Long-term observation of air pollution-weather/climate interactions at the
- 939 SORPES station: a review and outlook, Frontiers of Environmental Science & Engineering, 10, 15,
- 940 10.1007/s11783-016-0877-3, 2016.
- 941 Ding, A., Huang, X., Nie, W., Chi, X., Xu, Z., Zheng, L., Xu, Z., Xie, Y., Qi, X., Shen, Y., Sun, P., Wang,
- J., Wang, L., Sun, J., Yang, X.-Q., Qin, W., Zhang, X., Cheng, W., Liu, W., Pan, L., and Fu, C.: Significant
- 943 reduction of PM2.5 in eastern China due to regional-scale emission control: evidence from SORPES in
- 2011–2018, Atmospheric Chemistry and Physics, 19, 11791-11801, 10.5194/acp-19-11791-2019, 2019.
- 945 Ding, A. J., Fu, C. B., Yang, X. Q., Sun, J. N., Zheng, L. F., Xie, Y. N., Herrmann, E., Nie, W., Petäjä, T.,

- 946 Kerminen, V. M., and Kulmala, M.: Ozone and fine particle in the western Yangtze River Delta: an
- 947 overview of 1 yr data at the SORPES station, Atmos. Chem. Phys., 13, 5813-5830, 10.5194/acp-13-5813-
- 948 2013, 2013.
- 949 Ehn, M., Junninen, H., Petaja, T., Kurten, T., Kerminen, V. M., Schobesberger, S., Manninen, H. E.,
- 950 Ortega, I. K., Vehkamaki, H., Kulmala, M., and Worsnop, D. R.: Composition and temporal behavior of
- ambient ions in the boreal forest, Atmospheric Chemistry and Physics, 10, 8513-8530, 10.5194/acp-10-
- 952 8513-2010, 2010.
- 953 Ehn, M., Kleist, E., Junninen, H., Petaja, T., Lonn, G., Schobesberger, S., Dal Maso, M., Trimborn, A.,
- 954 Kulmala, M., Worsnop, D. R., Wahner, A., Wildt, J., and Mentel, T. F.: Gas phase formation of extremely
- 955 oxidized pinene reaction products in chamber and ambient air, Atmospheric Chemistry and Physics, 12,
- 956 5113-5127, 10.5194/acp-12-5113-2012, 2012.
- 957 Ehn, M., Thornton, J. A., Kleist, E., Sipila, M., Junninen, H., Pullinen, I., Springer, M., Rubach, F.,
- Tillmann, R., Lee, B., Lopez-Hilfiker, F., Andres, S., Acir, I. H., Rissanen, M., Jokinen, T., Schobesberger,
- 959 S., Kangasluoma, J., Kontkanen, J., Nieminen, T., Kurten, T., Nielsen, L. B., Jorgensen, S., Kjaergaard,
- 960 H. G., Canagaratna, M., Maso, M. D., Berndt, T., Petaja, T., Wahner, A., Kerminen, V. M., Kulmala, M.,
- Worsnop, D. R., Wildt, J., and Mentel, T. F.: A large source of low-volatility secondary organic aerosol,
- 962 Nature, 506, 476-479, 10.1038/nature13032, 2014.
- 963 Faxon, C., Hammes, J., Le Breton, M., Pathak, R. K., and Hallquist, M.: Characterization of organic
- 964 nitrate constituents of secondary organic aerosol (SOA) from nitrate-radical-initiated oxidation of
- limonene using high-resolution chemical ionization mass spectrometry, Atmos. Chem. Phys., 18, 5467-
- 966 5481, 10.5194/acp-18-5467-2018, 2018.
- 967 Finlayson-Pitts, B. J., and Pitts, J. N.: CHAPTER 8 Acid Deposition: Formation and Fates of Inorganic
- and Organic Acids in the Troposphere, in: Chemistry of the Upper and Lower Atmosphere, edited by:
- Finlayson-Pitts, B. J., and Pitts, J. N., Academic Press, San Diego, 294-348, 2000.
- 970 Frege, C., Ortega, I. K., Rissanen, M. P., Praplan, A. P., Steiner, G., Heinritzi, M., Ahonen, L., Amorim,
- 971 A., Bernhammer, A.-K., Bianchi, F., Brilke, S., Breitenlechner, M., Dada, L., Dias, A., Duplissy, J.,
- 972 Ehrhart, S., El-Haddad, I., Fischer, L., Fuchs, C., Garmash, O., Gonin, M., Hansel, A., Hoyle, C. R.,
- Jokinen, T., Junninen, H., Kirkby, J., Kürten, A., Lehtipalo, K., Leiminger, M., Mauldin, R. L., Molteni,
- 974 U., Nichman, L., Petäjä, T., Sarnela, N., Schobesberger, S., Simon, M., Sipilä, M., Stolzenburg, D., Tomé,
- 975 A., Vogel, A. L., Wagner, A. C., Wagner, R., Xiao, M., Yan, C., Ye, P., Curtius, J., Donahue, N. M., Flagan,
- 976 R. C., Kulmala, M., Worsnop, D. R., Winkler, P. M., Dommen, J., and Baltensperger, U.: Influence of
- 977 temperature on the molecular composition of ions and charged clusters during pure biogenic nucleation,
- 978 Atmospheric Chemistry and Physics, 18, 65-79, 10.5194/acp-18-65-2018, 2018.
- 979 Fu, X., Wang, S. X., Zhao, B., Xing, J., Cheng, Z., Liu, H., and Hao, J. M.: Emission inventory of primary
- 980 pollutants and chemical speciation in 2010 for the Yangtze River Delta region, China, Atmos. Environ.,
- 981 70, 39-50, 10.1016/j.atmosenv.2012.12.034, 2013.
- 982 Fuchs, N. A., and Sutugin, A. G.: High-Dispersed Aerosols, in: Topics in Current Aerosol Research,
- 983 edited by: Hidy, G. M., and Brock, J. R., Pergamon, 1, 1971.
- Garmash, O., Rissanen, M. P., Pullinen, I., Schmitt, S., Kausiala, O., Tillmann, R., Zhao, D., Percival, C.,
- 985 Bannan, T. J., Priestley, M., Hallquist, Å. M., Kleist, E., Kiendler-Scharr, A., Hallquist, M., Berndt, T.,
- 986 McFiggans, G., Wildt, J., Mentel, T. F., and Ehn, M.: Multi-generation OH oxidation as a source for
- 987 highly oxygenated organic molecules from aromatics, Atmospheric Chemistry and Physics, 20, 515-537,
- 988 10.5194/acp-20-515-2020, 2020.
- Guo, Y., Yan, C., Li, C., Ma, W., Feng, Z., Zhou, Y., Lin, Z., Dada, L., Stolzenburg, D., Yin, R., Kontkanen,

- 990 J., Daellenbach, K. R., Kangasluoma, J., Yao, L., Chu, B., Wang, Y., Cai, R., Bianchi, F., Liu, Y., and
- Wulmala, M.: Formation of nighttime sulfuric acid from the ozonolysis of alkenes in Beijing, Atmos.
- 992 Chem. Phys., 21, 5499-5511, 10.5194/acp-21-5499-2021, 2021.
- 993 Hallquist, M., Wenger, J. C., Baltensperger, U., Rudich, Y., Simpson, D., Claeys, M., Dommen, J.,
- 994 Donahue, N. M., George, C., Goldstein, A. H., Hamilton, J. F., Herrmann, H., Hoffmann, T., Iinuma, Y.,
- Jang, M., Jenkin, M. E., Jimenez, J. L., Kiendler-Scharr, A., Maenhaut, W., McFiggans, G., Mentel, T.
- 996 F., Monod, A., Prevot, A. S. H., Seinfeld, J. H., Surratt, J. D., Szmigielski, R., and Wildt, J.: The formation,
- 997 properties and impact of secondary organic aerosol: current and emerging issues, Atmospheric Chemistry
- 998 and Physics, 9, 5155-5236, 10.5194/acp-9-5155-2009, 2009.
- 999 Harrison, M. A. J., Barra, S., Borghesi, D., Vione, D., Arsene, C., and Iulian Olariu, R.: Nitrated phenols
- 1000 in the atmosphere: a review, Atmos. Environ., 39, 231-248,
- 1001 https://doi.org/10.1016/j.atmosenv.2004.09.044, 2005.
- 1002 Heinritzi, M., Simon, M., Steiner, G., Wagner, A. C., Kuerten, A., Hansel, A., and Curtius, J.:
- 1003 Characterization of the mass-dependent transmission efficiency of a CIMS, Atmospheric Measurement
- 1004 Techniques, 9, 1449-1460, 10.5194/amt-9-1449-2016, 2016.
- Heinritzi, M., Dada, L., Simon, M., Stolzenburg, D., Wagner, A. C., Fischer, L., Ahonen, L. R.,
- 1006 Amanatidis, S., Baalbaki, R., Baccarini, A., Bauer, P. S., Baumgartner, B., Bianchi, F., Brilke, S., Chen,
- D., Chiu, R., Dias, A., Dommen, J., Duplissy, J., Finkenzeller, H., Frege, C., Fuchs, C., Garmash, O.,
- 1008 Gordon, H., Granzin, M., El Haddad, I., He, X., Helm, J., Hofbauer, V., Hoyle, C. R., Kangasluoma, J.,
- 1009 Keber, T., Kim, C., Kürten, A., Lamkaddam, H., Laurila, T. M., Lampilahti, J., Lee, C. P., Lehtipalo, K.,
- Leiminger, M., Mai, H., Makhmutov, V., Manninen, H. E., Marten, R., Mathot, S., Mauldin, R. L.,
- Mentler, B., Molteni, U., Müller, T., Nie, W., Nieminen, T., Onnela, A., Partoll, E., Passananti, M., Petäjä,
- 1012 T., Pfeifer, J., Pospisilova, V., Quéléver, L. L. J., Rissanen, M. P., Rose, C., Schobesberger, S., Scholz,
- W., Scholze, K., Sipilä, M., Steiner, G., Stozhkov, Y., Tauber, C., Tham, Y. J., Vazquez-Pufleau, M.,
- 1014 Virtanen, A., Vogel, A. L., Volkamer, R., Wagner, R., Wang, M., Weitz, L., Wimmer, D., Xiao, M., Yan,
- 1015 C., Ye, P., Zha, Q., Zhou, X., Amorim, A., Baltensperger, U., Hansel, A., Kulmala, M., Tomé, A., Winkler,
- 1016 P. M., Worsnop, D. R., Donahue, N. M., Kirkby, J., and Curtius, J.: Molecular understanding of the
- suppression of new-particle formation by isoprene, Atmos. Chem. Phys., 20, 11809-11821, 10.5194/acp-
- 1018 20-11809-2020, 2020.
- Herndon, S. C., Onasch, T. B., Wood, E. C., Kroll, J. H., Canagaratna, M. R., Jayne, J. T., Zavala, M. A.,
- 1020 Knighton, W. B., Mazzoleni, C., Dubey, M. K., Ulbrich, I. M., Jimenez, J. L., Seila, R., de Gouw, J. A.,
- de Foy, B., Fast, J., Molina, L. T., Kolb, C. E., and Worsnop, D. R.: Correlation of secondary organic
- aerosol with odd oxygen in Mexico City, Geophysical Research Letters, 35, 10.1029/2008gl034058,
- 1023 2008.
- 1024 Hu, W., Hu, M., Hu, W., Jimenez, J. L., Yuan, B., Chen, W., Wang, M., Wu, Y., Chen, C., Wang, Z., Peng,
- J., Zeng, L., and Shao, M.: Chemical composition, sources, and aging process of submicron aerosols in
- 1026 Beijing: Contrast between summer and winter, Journal of Geophysical Research: Atmospheres, 121,
- 1027 1955-1977, 10.1002/2015jd024020, 2016.
- Huang, R. J., Zhang, Y. L., Bozzetti, C., Ho, K. F., Cao, J. J., Han, Y. M., Daellenbach, K. R., Slowik, J.
- 1029 G., Platt, S. M., Canonaco, F., Zotter, P., Wolf, R., Pieber, S. M., Bruns, E. A., Crippa, M., Ciarelli, G.,
- 1030 Piazzalunga, A., Schwikowski, M., Abbaszade, G., Schnelle-Kreis, J., Zimmermann, R., An, Z. S., Szidat,
- 1031 S., Baltensperger, U., El Haddad, I., and Prevot, A. S. H.: High secondary aerosol contribution to
- particulate pollution during haze events in China, Nature, 514, 218-222, 10.1038/nature13774, 2014.
- 1033 Hyttinen, N., Kupiainen-Määttä, O., Rissanen, M. P., Muuronen, M., Ehn, M., and Kurtén, T.: Modeling

- 1034 the Charging of Highly Oxidized Cyclohexene Ozonolysis Products Using Nitrate-Based Chemical
- 1035 Ionization, The Journal of Physical Chemistry A, 119, 6339-6345, 10.1021/acs.jpca.5b01818, 2015.
- 1036 Intergovernmental Panel on Climate, C.: Climate Change 2013 The physical science basis: working
- group I contribution to the fifth assessment report of the Intergovernmental Panel on Climate Change,
- 1038 Cambridge University Press, Cambridge, 2014.
- 1039 Jenkin, M. E., Young, J. C., and Rickard, A. R.: The MCM v3.3.1 degradation scheme for isoprene,
- 1040 Atmos. Chem. Phys., 15, 11433-11459, 10.5194/acp-15-11433-2015, 2015.
- 1041 Jimenez, J. L., Canagaratna, M. R., Donahue, N. M., Prevot, A. S. H., Zhang, Q., Kroll, J. H., DeCarlo,
- 1042 P. F., Allan, J. D., Coe, H., Ng, N. L., Aiken, A. C., Docherty, K. S., Ulbrich, I. M., Grieshop, A. P.,
- 1043 Robinson, A. L., Duplissy, J., Smith, J. D., Wilson, K. R., Lanz, V. A., Hueglin, C., Sun, Y. L., Tian, J.,
- 1044 Laaksonen, A., Raatikainen, T., Rautiainen, J., Vaattovaara, P., Ehn, M., Kulmala, M., Tomlinson, J. M.,
- 1045 Collins, D. R., Cubison, M. J., Dunlea, E. J., Huffman, J. A., Onasch, T. B., Alfarra, M. R., Williams, P.
- 1046 I., Bower, K., Kondo, Y., Schneider, J., Drewnick, F., Borrmann, S., Weimer, S., Demerjian, K., Salcedo,
- 1047 D., Cottrell, L., Griffin, R., Takami, A., Miyoshi, T., Hatakeyama, S., Shimono, A., Sun, J. Y., Zhang, Y.
- 1048 M., Dzepina, K., Kimmel, J. R., Sueper, D., Jayne, J. T., Herndon, S. C., Trimborn, A. M., Williams, L.
- 1049 R., Wood, E. C., Middlebrook, A. M., Kolb, C. E., Baltensperger, U., and Worsnop, D. R.: Evolution of
- 1050 organic aerosols in the atmosphere, Science, 326, 1525-1529, 10.1126/science.1180353, 2009.
- Jokinen, T., Sipila, M., Junninen, H., Ehn, M., Lonn, G., Hakala, J., Petaja, T., Mauldin, R. L., III,
- 1052 Kulmala, M., and Worsnop, D. R.: Atmospheric sulphuric acid and neutral cluster measurements using
- 1053 CI-APi-TOF, Atmospheric Chemistry and Physics, 12, 4117-4125, 10.5194/acp-12-4117-2012, 2012.
- Jokinen, T., Sipila, M., Richters, S., Kerminen, V. M., Paasonen, P., Stratmann, F., Worsnop, D., Kulmala,
- 1055 M., Ehn, M., Herrmann, H., and Berndt, T.: Rapid autoxidation forms highly oxidized RO₂ radicals in
- the atmosphere, Angew. Chem.-Int. Edit., 53, 14596-14600, 10.1002/anie.201408566, 2014.
- Jokinen, T., Berndt, T., Makkonen, R., Kerminen, V. M., Junninen, H., Paasonen, P., Stratmann, F.,
- Herrmann, H., Guenther, A. B., Worsnop, D. R., Kulmala, M., Ehn, M., and Sipila, M.: Production of
- 1059 extremely low volatile organic compounds from biogenic emissions: Measured yields and atmospheric
- 1060 implications, Proc Natl Acad Sci U S A, 112, 7123-7128, 10.1073/pnas.1423977112, 2015.
- Junninen, H., Ehn, M., Petaja, T., Luosujarvi, L., Kotiaho, T., Kostiainen, R., Rohner, U., Gonin, M.,
- 1062 Fuhrer, K., Kulmala, M., and Worsnop, D. R.: A high-resolution mass spectrometer to measure
- atmospheric ion composition, Atmospheric Measurement Techniques, 3, 1039-1053, 10.5194/amt-3-
- 1064 1039-2010, 2010.
- 1065 Karl, T., Striednig, M., Graus, M., Hammerle, A., and Wohlfahrt, G.: Urban flux measurements reveal a
- 1066 large pool of oxygenated volatile organic compound emissions, Proceedings of the National Academy of
- 1067 Sciences, 115, 1186, 10.1073/pnas.1714715115, 2018.
- 1068 Kirkby, J., Duplissy, J., Sengupta, K., Frege, C., Gordon, H., Williamson, C., Heinritzi, M., Simon, M.,
- 1069 Yan, C., Almeida, J., Trostl, J., Nieminen, T., Ortega, I. K., Wagner, R., Adamov, A., Amorim, A.,
- 1070 Bernhammer, A. K., Bianchi, F., Breitenlechner, M., Brilke, S., Chen, X. M., Craven, J., Dias, A., Ehrhart,
- 1071 S., Flagan, R. C., Franchin, A., Fuchs, C., Guida, R., Hakala, J., Hoyle, C. R., Jokinen, T., Junninen, H.,
- Kangasluoma, J., Kim, J., Krapf, M., Kurten, A., Laaksonen, A., Lehtipalo, K., Makhmutov, V., Mathot,
- 1073 S., Molteni, U., Onnela, A., Perakyla, O., Piel, F., Petaja, T., Praplan, A. P., Pringle, K., Rap, A., Richards,
- 1074 N. A. D., Riipinen, I., Rissanen, M. P., Rondo, L., Sarnela, N., Schobesberger, S., Scott, C. E., Seinfeld,
- J. H., Sipila, M., Steiner, G., Stozhkov, Y., Stratmann, F., Tome, A., Virtanen, A., Vogel, A. L., Wagner,
- 1076 A. C., Wagner, P. E., Weingartner, E., Wimmer, D., Winkler, P. M., Ye, P. L., Zhang, X., Hansel, A.,
- 1077 Dommen, J., Donahue, N. M., Worsnop, D. R., Baltensperger, U., Kulmala, M., Carslaw, K. S., and

- 1078 Curtius, J.: Ion-induced nucleation of pure biogenic particles, Nature, 533, 521-+, 10.1038/nature17953,
- 1079 2016.
- 1080 Kuerten, A., Rondo, L., Ehrhart, S., and Curtius, J.: Calibration of a chemical ionization mass
- spectrometer for the measurement of gaseous sulfuric acid, J. Phys. Chem. A, 116, 6375-6386,
- 1082 10.1021/jp212123n, 2012.
- 1083 Kulmala, M., Petaja, T., Nieminen, T., Sipila, M., Manninen, H. E., Lehtipalo, K., Dal Maso, M., Aalto,
- 1084 P. P., Junninen, H., Paasonen, P., Riipinen, I., Lehtinen, K. E., Laaksonen, A., and Kerminen, V. M.:
- Measurement of the nucleation of atmospheric aerosol particles, Nat Protoc, 7, 1651-1667,
- 1086 10.1038/nprot.2012.091, 2012.
- 1087 Kulmala, M., Kontkanen, J., Junninen, H., Lehtipalo, K., Manninen, H. E., Nieminen, T., Petaja, T., Sipila,
- 1088 M., Schobesberger, S., Rantala, P., Franchin, A., Jokinen, T., Jarvinen, E., Aijala, M., Kangasluoma, J.,
- 1089 Hakala, J., Aalto, P. P., Paasonen, P., Mikkila, J., Vanhanen, J., Aalto, J., Hakola, H., Makkonen, U.,
- 1090 Ruuskanen, T., Mauldin, R. L., III, Duplissy, J., Vehkamaki, H., Back, J., Kortelainen, A., Riipinen, I.,
- 1091 Kurten, T., Johnston, M. V., Smith, J. N., Ehn, M., Mentel, T. F., Lehtinen, K. E. J., Laaksonen, A.,
- 1092 Kerminen, V.-M., and Worsnop, D. R.: Direct observations of atmospheric aerosol nucleation, Science,
- 1093 339, 943-946, 10.1126/science.1227385, 2013.
- 1094 Kwan, A. J., Chan, A. W. H., Ng, N. L., Kjaergaard, H. G., Seinfeld, J. H., and Wennberg, P. O.: Peroxy
- radical chemistry and OH radical production during the NO₃-initiated oxidation of isoprene, Atmos.
- 1096 Chem. Phys., 12, 7499-7515, 10.5194/acp-12-7499-2012, 2012.
- Lambe, A., Massoli, P., Zhang, X., Canagaratna, M., Nowak, J., Daube, C., Yan, C., Nie, W., Onasch, T.,
- 1098 Jayne, J., Kolb, C., Davidovits, P., Worsnop, D., and Brune, W.: Controlled nitric oxide production via
- 1099 O(1D) + N₂O reactions for use in oxidation flow reactor studies, Atmos. Meas. Tech., 10, 2283-2298,
- 1100 10.5194/amt-10-2283-2017, 2017.
- 1101 Lee, B. H., Lopez-Hilfiker, F. D., Mohr, C., Kurtén, T., Worsnop, D. R., and Thornton, J. A.: An iodide-
- 1102 adduct high-resolution time-of-flight chemical-ionization mass spectrometer: application to atmospheric
- 1103 inorganic and organic compounds, Environmental Science & Technology, 48, 6309-6317,
- 1104 10.1021/es500362a, 2014.
- Lee, B. H., Mohr, C., Lopez-Hilfiker, F. D., Lutz, A., Hallquist, M., Lee, L., Romer, P., Cohen, R. C.,
- 1106 Iyer, S., Kurtén, T., Hu, W., Day, D. A., Campuzano-Jost, P., Jimenez, J. L., Xu, L., Ng, N. L., Guo, H.,
- 1107 Weber, R. J., Wild, R. J., Brown, S. S., Koss, A., de Gouw, J., Olson, K., Goldstein, A. H., Seco, R., Kim,
- 1108 S., McAvey, K., Shepson, P. B., Starn, T., Baumann, K., Edgerton, E. S., Liu, J., Shilling, J. E., Miller,
- 1109 D. O., Brune, W., Schobesberger, S., Ambro, E. L., and Thornton, J. A.: Highly functionalized organic
- 1110 nitrates in the southeast United States: Contribution to secondary organic aerosol and reactive nitrogen
- budgets, Proceedings of the National Academy of Sciences, 113, 1516, 10.1073/pnas.1508108113, 2016.
- 1112 Li, Y., Nie, W., Liu, Y., Huang, D., Xu, Z., Peng, X., George, C., Yan, C., Tham, Y. J., Yu, C., Xia, M.,
- 1113 Fu, X., Wang, X., Xue, L., Wang, Z., Xu, Z., Chi, X., Wang, T., and Ding, A.: Photoinduced production
- 1114 of chlorine molecules from titanium dioxide surfaces containing chloride, Environmental Science &
- 1115 Technology Letters, 7, 70-75, 10.1021/acs.estlett.9b00704, 2020.
- 1116 Lim, S. S., Vos, T., Flaxman, A. D., Danaei, G., Shibuya, K., Adair-Rohani, H., Amann, M., Anderson,
- 1117 H. R., Andrews, K. G., Aryee, M., Atkinson, C., Bacchus, L. J., Bahalim, A. N., Balakrishnan, K., Balmes,
- 1118 J., Barker-Collo, S., Baxter, A., Bell, M. L., Blore, J. D., Blyth, F., Bonner, C., Borges, G., Bourne, R.,
- Boussinesq, M., Brauer, M., Brooks, P., Bruce, N. G., Brunekreef, B., Bryan-Hancock, C., Bucello, C.,
- Buchbinder, R., Bull, F., Burnett, R. T., Byers, T. E., Calabria, B., Carapetis, J., Carnahan, E., Chafe, Z.,
- Charlson, F., Chen, H. L., Chen, J. S., Cheng, A. T. A., Child, J. C., Cohen, A., Colson, K. E., Cowie, B.

- 1122 C., Darby, S., Darling, S., Davis, A., Degenhardt, L., Dentener, F., Des Jarlais, D. C., Devries, K., Dherani,
- M., Ding, E. L., Dorsey, E. R., Driscoll, T., Edmond, K., Ali, S. E., Engell, R. E., Erwin, P. J., Fahimi, S.,
- Falder, G., Farzadfar, F., Ferrari, A., Finucane, M. M., Flaxman, S., Fowkes, F. G. R., Freedman, G.,
- 1125 Freeman, M. K., Gakidou, E., Ghosh, S., Giovannucci, E., Gmel, G., Graham, K., Grainger, R., Grant,
- 1126 B., Gunnell, D., Gutierrez, H. R., Hall, W., Hoek, H. W., Hogan, A., Hosgood, H. D., Hoy, D., Hu, H.,
- Hubbell, B. J., Hutchings, S. J., Ibeanusi, S. E., Jacklyn, G. L., Jasrasaria, R., Jonas, J. B., Kan, H. D.,
- Kanis, J. A., Kassebaum, N., Kawakami, N., Khang, Y. H., Khatibzadeh, S., Khoo, J. P., Kok, C., Laden,
- 1129 F., Lalloo, R., Lan, Q., Lathlean, T., Leasher, J. L., Leigh, J., Li, Y., Lin, J. K., Lipshultz, S. E., London,
- 1130 S., Lozano, R., Lu, Y., Mak, J., Malekzadeh, R., Mallinger, L., Marcenes, W., March, L., Marks, R.,
- 1131 Martin, R., McGale, P., McGrath, J., Mehta, S., Mensah, G. A., Merriman, T. R., Micha, R., Michaud,
- 1132 C., Mishra, V., Hanafiah, K. M., Mokdad, A. A., Morawska, L., Mozaffarian, D., Murphy, T., Naghavi,
- M., Neal, B., Nelson, P. K., Nolla, J. M., Norman, R., Olives, C., Omer, S. B., Orchard, J., Osborne, R.,
- Ostro, B., Page, A., Pandey, K. D., Parry, C. D. H., Passmore, E., Patra, J., Pearce, N., Pelizzari, P. M.,
- Petzold, M., Phillips, M. R., Pope, D., Pope, C. A., Powles, J., Rao, M., Razavi, H., Rehfuess, E. A.,
- Rehm, J. T., Ritz, B., Rivara, F. P., Roberts, T., Robinson, C., Rodriguez-Portales, J. A., Romieu, I., Room,
- 1137 R., Rosenfeld, L. C., Roy, A., Rushton, L., Salomon, J. A., Sampson, U., Sanchez-Riera, L., Sanman, E.,
- Sapkota, A., Seedat, S., Shi, P. L., Shield, K., Shivakoti, R., Singh, G. M., Sleet, D. A., Smith, E., Smith,
- 1139 K. R., Stapelberg, N. J. C., Steenland, K., Stockl, H., Stovner, L. J., Straif, K., Straney, L., Thurston, G.
- D., Tran, J. H., Van Dingenen, R., van Donkelaar, A., Veerman, J. L., Vijayakumar, L., Weintraub, R.,
- Weissman, M. M., White, R. A., Whiteford, H., Wiersma, S. T., Wilkinson, J. D., Williams, H. C.,
- Williams, W., Wilson, N., Woolf, A. D., Yip, P., Zielinski, J. M., Lopez, A. D., Murray, C. J. L., and
- Ezzati, M.: A comparative risk assessment of burden of disease and injury attributable to 67 risk factors
- and risk factor clusters in 21 regions, 1990-2010: a systematic analysis for the Global Burden of Disease
- 1145 Study 2010, Lancet, 380, 2224-2260, 10.1016/s0140-6736(12)61766-8, 2012.
- 1146 Liu, Y., Nie, W., Xu, Z., Wang, T., Wang, R., Li, Y., Wang, L., Chi, X., and Ding, A.: Semi-quantitative
- 1147 understanding of source contribution to nitrous acid (HONO) based on 1 year of continuous observation
- 1148 at the SORPES station in eastern China, Atmos. Chem. Phys., 19, 13289-13308, 10.5194/acp-19-13289-
- 1149 2019, 2019.
- 1150 Lu, Y., Yan, C., Fu, Y., Chen, Y., Liu, Y., Yang, G., Wang, Y., Bianchi, F., Chu, B., Zhou, Y., Yin, R.,
- Baalbaki, R., Garmash, O., Deng, C., Wang, W., Liu, Y., Petäjä, T., Kerminen, V.-M., Jiang, J., Kulmala,
- 1152 M., and Wang, L.: A proxy for atmospheric daytime gaseous sulfuric acid concentration in urban Beijing,
- 1153 Atmospheric Chemistry and Physics, 19, 1971-1983, 10.5194/acp-19-1971-2019, 2019.
- 1154 Massoli, P., Stark, H., Canagaratna, M. R., Krechmer, J. E., Xu, L., Ng, N. L., Mauldin, R. L., III, Yan,
- 1155 C., Kimmel, J., Misztal, P. K., Jimenez, J. L., Jayne, J. T., and Worsnop, D. R.: Ambient Measurements
- of Highly Oxidized Gas-Phase Molecules during the Southern Oxidant and Aerosol Study (SOAS) 2013,
- Acs Earth and Space Chemistry, 2, 653-672, 10.1021/acsearthspacechem.8b00028, 2018.
- 1158 Mauldin Iii, R. L., Berndt, T., Sipilä, M., Paasonen, P., Petäjä, T., Kim, S., Kurtén, T., Stratmann, F.,
- 1159 Kerminen, V. M., and Kulmala, M.: A new atmospherically relevant oxidant of sulphur dioxide, Nature,
- 1160 488, 193-196, 10.1038/nature11278, 2012.
- 1161 McFiggans, G., Mentel, T. F., Wildt, J., Pullinen, I., Kang, S., Kleist, E., Schmitt, S., Springer, M.,
- 1162 Tillmann, R., Wu, C., Zhao, D., Hallquist, M., Faxon, C., Le Breton, M., Hallquist, A. M., Simpson, D.,
- Bergstrom, R., Jenkin, M. E., Ehn, M., Thornton, J. A., Alfarra, M. R., Bannan, T. J., Percival, C. J.,
- Priestley, M., Topping, D., and Kiendler-Scharr, A.: Secondary organic aerosol reduced by mixture of
- atmospheric vapours, Nature, 565, 587-593, 10.1038/s41586-018-0871-y, 2019.

- Mehra, A., Wang, Y., Krechmer, J. E., Lambe, A., Majluf, F., Morris, M. A., Priestley, M., Bannan, T. J.,
- 1167 Bryant, D. J., Pereira, K. L., Hamilton, J. F., Rickard, A. R., Newland, M. J., Stark, H., Croteau, P., Jayne,
- 1168 J. T., Worsnop, D. R., Canagaratna, M. R., Wang, L., and Coe, H.: Evaluation of the chemical composition
- of gas- and particle-phase products of aromatic oxidation, Atmospheric Chemistry and Physics, 20, 9783-
- 1170 9803, 10.5194/acp-20-9783-2020, 2020.
- 1171 Mohr, C., Lopez-Hilfiker, F. D., Zotter, P., Prevot, A. S., Xu, L., Ng, N. L., Herndon, S. C., Williams, L.
- 1172 R., Franklin, J. P., Zahniser, M. S., Worsnop, D. R., Knighton, W. B., Aiken, A. C., Gorkowski, K. J.,
- 1173 Dubey, M. K., Allan, J. D., and Thornton, J. A.: Contribution of nitrated phenols to wood burning brown
- 1174 carbon light absorption in Detling, United Kingdom during winter time, Environ Sci Technol, 47, 6316-
- 1175 6324, 10.1021/es400683v, 2013.
- 1176 Molteni, U., Bianchi, F., Klein, F., El Haddad, I., Frege, C., Rossi, M. J., Dommen, J., and Baltensperger,
- 1177 U.: Formation of highly oxygenated organic molecules from aromatic compounds, Atmospheric
- 1178 Chemistry and Physics, 18, 1909-1921, 10.5194/acp-18-1909-2018, 2018.
- 1179 Nah, T., Sanchez, J., Boyd, C. M., and Ng, N. L.: Photochemical aging of α-pinene and β-pinene
- secondary organic aerosol formed from nitrate radical oxidation, Environmental Science & Technology,
- 1181 50, 222-231, 10.1021/acs.est.5b04594, 2016.
- 1182 Nel, A.: Air pollution-related illness: Effects of particles, Science, 308, 804-806,
- 1183 10.1126/science.1108752, 2005.
- 1184 Newland, M. J., Bryant, D. J., Dunmore, R. E., Bannan, T. J., Acton, W. J. F., Langford, B., Hopkins, J.
- 1185 R., Squires, F. A., Dixon, W., Drysdale, W. S., Ivatt, P. D., Evans, M. J., Edwards, P. M., Whalley, L. K.,
- Heard, D. E., Slater, E. J., Woodward-Massey, R., Ye, C., Mehra, A., Worrall, S. D., Bacak, A., Coe, H.,
- Percival, C. J., Hewitt, C. N., Lee, J. D., Cui, T., Surratt, J. D., Wang, X., Lewis, A. C., Rickard, A. R.,
- and Hamilton, J. F.: Low-NO atmospheric oxidation pathways in a polluted megacity, Atmos. Chem.
- 1189 Phys., 21, 1613-1625, 10.5194/acp-21-1613-2021, 2021.
- 1190 Ng, N. L., Kwan, A. J., Surratt, J. D., Chan, A. W. H., Chhabra, P. S., Sorooshian, A., Pye, H. O. T.,
- 1191 Crounse, J. D., Wennberg, P. O., Flagan, R. C., and Seinfeld, J. H.: Secondary organic aerosol (SOA)
- formation from reaction of isoprene with nitrate radicals (NO₃), Atmospheric Chemistry and Physics, 8,
- 1193 4117-4140, 10.5194/acp-8-4117-2008, 2008.
- 1194 Nie, W., Ding, A. J., Xie, Y. N., Xu, Z., Mao, H., Kerminen, V. M., Zheng, L. F., Qi, X. M., Huang, X.,
- Yang, X. Q., Sun, J. N., Herrmann, E., Petäjä, T., Kulmala, M., and Fu, C. B.: Influence of biomass
- burning plumes on HONO chemistry in eastern China, Atmospheric Chemistry and Physics, 15, 1147-
- 1197 1159, 10.5194/acp-15-1147-2015, 2015.
- 1198 Orlando, J. J., Tyndall, G. S., and Wallington, T. J.: The atmospheric chemistry of alkoxy radicals,
- 1199 Chemical Reviews, 103, 4657-4689, 10.1021/cr020527p, 2003.
- 1200 Orlando, J. J., and Tyndall, G. S.: Laboratory studies of organic peroxy radical chemistry: an overview
- with emphasis on recent issues of atmospheric significance, Chemical Society Reviews, 41, 6294-6317,
- 1202 10.1039/c2cs35166h, 2012.
- 1203 Paatero, P., and Tapper, U.: Positve matrix factorization a nonnegative factor model with optimal
- utilization of error-estimates of data values, Environmetrics, 5, 111-126, 10.1002/env.3170050203, 1994.
- 1205 Pye, H. O. T., D'Ambro, E. L., Lee, B., Schobesberger, S., Takeuchi, M., Zhao, Y., Lopez-Hilfiker, F.,
- Liu, J. M., Shilling, J. E., Xing, J., Mathur, R., Middlebrook, A. M., Liao, J., Welti, A., Graus, M.,
- Warneke, C., de Gouw, J. A., Holloway, J. S., Ryerson, T. B., Pollack, I. B., and Thornton, J. A.:
- Anthropogenic enhancements to production of highly oxygenated molecules from autoxidation, Proc.
- 1209 Natl. Acad. Sci. U. S. A., 116, 6641-6646, 10.1073/pnas.1810774116, 2019.

- 1210 Qi, X. M., Ding, A. J., Nie, W., Petäjä, T., Kerminen, V. M., Herrmann, E., Xie, Y. N., Zheng, L. F.,
- 1211 Manninen, H., Aalto, P., Sun, J. N., Xu, Z. N., Chi, X. G., Huang, X., Boy, M., Virkkula, A., Yang, X. O.,
- Fu, C. B., and Kulmala, M.: Aerosol size distribution and new particle formation in the western Yangtze
- 1213 River Delta of China: 2 years of measurements at the SORPES station, Atmospheric Chemistry and
- 1214 Physics, 15, 12445-12464, 10.5194/acp-15-12445-2015, 2015.
- 1215 Riccobono, F., Schobesberger, S., Scott, C. E., Dommen, J., Ortega, I. K., Rondo, L., Almeida, J.,
- 1216 Amorim, A., Bianchi, F., Breitenlechner, M., David, A., Downard, A., Dunne, E. M., Duplissy, J., Ehrhart,
- 1217 S., Flagan, R. C., Franchin, A., Hansel, A., Junninen, H., Kajos, M., Keskinen, H., Kupc, A., Kuerten, A.,
- 1218 Kvashin, A. N., Laaksonen, A., Lehtipalo, K., Makhmutov, V., Mathot, S., Nieminen, T., Onnela, A.,
- 1219 Petaja, T., Praplan, A. P., Santos, F. D., Schallhart, S., Seinfeld, J. H., Sipila, M., Spracklen, D. V.,
- 1220 Stozhkov, Y., Stratmann, F., Tome, A., Tsagkogeorgas, G., Vaattovaara, P., Viisanen, Y., Vrtala, A.,
- Wagner, P. E., Weingartner, E., Wex, H., Wimmer, D., Carslaw, K. S., Curtius, J., Donahue, N. M., Kirkby,
- 1222 J., Kulmala, M., Worsnop, D. R., and Baltensperger, U.: Oxidation products of biogenic emissions
- contribute to nucleation of atmospheric particles, Science, 344, 717-721, 10.1126/science.1243527, 2014.
- Richters, S., Herrmann, H., and Berndt, T.: Highly oxidized RO₂ radicals and consecutive products from
- the ozonolysis of three sesquiterpenes, Environmental Science & Technology, 50, 2354-2362,
- 1226 10.1021/acs.est.5b05321, 2016.
- 1227 Rippen, G., Zietz, E., Frank, R., Knacker, T., and Klöpffer, W.: Do airborne nitrophenols contribute to
- 1228 forest decline?, Environmental Technology Letters, 8, 475-482, 10.1080/09593338709384508, 1987.
- Rollins, A. W., Browne, E. C., Min, K. E., Pusede, S. E., Wooldridge, P. J., Gentner, D. R., Goldstein, A.
- 1230 H., Liu, S., Day, D. A., Russell, L. M., and Cohen, R. C.: Evidence for NO_x control over nighttime SOA
- 1231 formation, Science, 337, 1210, 10.1126/science.1221520, 2012.
- Shen, Y., Virkkula, A., Ding, A., Wang, J., Chi, X., Nie, W., Qi, X., Huang, X., Liu, Q., Zheng, L., Xu,
- 1233 Z., Petäjä, T., Aalto, P. P., Fu, C., and Kulmala, M.: Aerosol optical properties at SORPES in Nanjing,
- 1234 east China, Atmospheric Chemistry and Physics, 18, 5265-5292, 10.5194/acp-18-5265-2018, 2018.
- 1235 Sindelarova, K., Granier, C., Bouarar, I., Guenther, A., Tilmes, S., Stavrakou, T., Müller, J. F., Kuhn, U.,
- 1236 Stefani, P., and Knorr, W.: Global data set of biogenic VOC emissions calculated by the MEGAN model
- 1237 over the last 30 years, Atmospheric Chemistry and Physics, 14, 9317-9341, 10.5194/acp-14-9317-2014,
- 1238 2014.
- 1239 Stolzenburg, D., Fischer, L., Vogel, A. L., Heinritzi, M., Schervish, M., Simon, M., Wagner, A. C., Dada,
- 1240 L., Ahonen, L. R., Amorim, A., Baccarini, A., Bauer, P. S., Baumgartner, B., Bergen, A., Bianchi, F.,
- Breitenlechner, M., Brilke, S., Mazon, S. B., Chen, D., Dias, A., Draper, D. C., Duplissy, J., El Haddad,
- 1242 I., Finkenzeller, H., Frege, C., Fuchs, C., Garmash, O., Gordon, H., He, X., Helm, J., Hofbauer, V., Hoyle,
- 1243 C. R., Kim, C., Kirkby, J., Kontkanen, J., Kuerten, A., Lampilahti, J., Lawler, M., Lehtipalo, K.,
- Leiminger, M., Mai, H., Mathot, S., Mentler, B., Molteni, U., Nie, W., Nieminen, T., Nowak, J. B.,
- 1245 Ojdanic, A., Onnela, A., Passananti, M., Petaja, T., Quelever, L. L. J., Rissanen, M. P., Sarnela, N.,
- 1246 Schallhart, S., Tauber, C., Tome, A., Wagner, R., Wang, M., Weitz, L., Wimmer, D., Xiao, M., Yan, C.,
- Ye, P., Zha, Q., Baltensperger, U., Curtius, J., Dommen, J., Flagan, R. C., Kulmala, M., Smith, J. N.,
- Worsnop, D. R., Hansel, A., Donahue, N. M., and Winkler, P. M.: Rapid growth of organic aerosol
- 1249 nanoparticles over a wide tropospheric temperature range, Proc. Natl. Acad. Sci. U. S. A., 115, 9122-
- 1250 9127, 10.1073/pnas.1807604115, 2018.
- 1251 Sun, P., Nie, W., Chi, X., Xie, Y., Huang, X., Xu, Z., Qi, X., Xu, Z., Wang, L., Wang, T., Zhang, Q., and
- Ding, A.: Two years of online measurement of fine particulate nitrate in the western Yangtze River Delta:
- influences of thermodynamics and N₂O₅ hydrolysis, Atmospheric Chemistry and Physics, 18, 17177-

- 1254 17190, 10.5194/acp-18-17177-2018, 2018.
- 1255 Sun, P., Nie, W., Wang, T., Chi, X., Huang, X., Xu, Z., Zhu, C., Wang, L., Qi, X., Zhang, Q., and Ding,
- 1256 A.: Impact of air transport and secondary formation on haze pollution in the Yangtze River Delta: In situ
- 1257 online observations in Shanghai and Nanjing, Atmos. Environ., 225, 117350
- 1258 https://doi.org/10.1016/j.atmosenv.2020.117350, 2020.
- 1259 Takeuchi, M., and Ng, N. L.: Chemical composition and hydrolysis of organic nitrate aerosol formed
- 1260 from hydroxyl and nitrate radical oxidation of α-pinene and β-pinene, Atmos. Chem. Phys., 19, 12749-
- 1261 12766, 10.5194/acp-19-12749-2019, 2019.
- 1262 Trostl, J., Chuang, W. K., Gordon, H., Heinritzi, M., Yan, C., Molteni, U., Ahlm, L., Frege, C., Bianchi,
- 1263 F., Wagner, R., Simon, M., Lehtipalo, K., Williamson, C., Craven, J. S., Duplissy, J., Adamov, A.,
- 1264 Almeida, J., Bernhammer, A. K., Breitenlechner, M., Brilke, S., Dias, A., Ehrhart, S., Flagan, R. C.,
- Franchin, A., Fuchs, C., Guida, R., Gysel, M., Hansel, A., Hoyle, C. R., Jokinen, T., Junninen, H.,
- 1266 Kangasluoma, J., Keskinen, H., Kim, J., Krapf, M., Kurten, A., Laaksonen, A., Lawler, M., Leiminger,
- 1267 M., Mathot, S., Mohler, O., Nieminen, T., Onnela, A., Petaja, T., Piel, F. M., Miettinen, P., Rissanen, M.
- P., Rondo, L., Sarnela, N., Schobesberger, S., Sengupta, K., Sipila, M., Smith, J. N., Steiner, G., Tome,
- 1269 A., Virtanen, A., Wagner, A. C., Weingartner, E., Wimmer, D., Winkler, P. M., Ye, P., Carslaw, K. S.,
- 1270 Curtius, J., Dommen, J., Kirkby, J., Kulmala, M., Riipinen, I., Worsnop, D. R., Donahue, N. M., and
- Baltensperger, U.: The role of low-volatility organic compounds in initial particle growth in the
- 1272 atmosphere, Nature, 533, 527-531, 10.1038/nature18271, 2016.
- 1273 Tsiligiannis, E., Hammes, J., Salvador, C. M., Mentel, T. F., and Hallquist, M.: Effect of NO_x on 1,3,5-
- trimethylbenzene (TMB) oxidation product distribution and particle formation, Atmospheric Chemistry
- and Physics, 19, 15073-15086, 10.5194/acp-19-15073-2019, 2019.
- 1276 Wang, J., Nie, W., Cheng, Y., Shen, Y., Chi, X., Wang, J., Huang, X., Xie, Y., Sun, P., Xu, Z., Qi, X., Su,
- H., and Ding, A.: Light absorption of brown carbon in eastern China based on 3-year multi-wavelength
- 1278 aerosol optical property observations and an improved absorption Ångström exponent segregation
- method, Atmos. Chem. Phys., 18, 9061-9074, 10.5194/acp-18-9061-2018, 2018a.
- Wang, J., Feng, L., Palmer, P. I., Liu, Y., Fang, S., Bosch, H., O'Dell, C. W., Tang, X., Yang, D., Liu, L.,
- and Xia, C.: Large Chinese land carbon sink estimated from atmospheric carbon dioxide data, Nature,
- 1282 586, 720-723, 10.1038/s41586-020-2849-9, 2020a.
- 1283 Wang, L., Wang, X., Gu, R., Wang, H., Yao, L., Wen, L., Zhu, F., Wang, W., Xue, L., Yang, L., Lu, K.,
- 1284 Chen, J., Wang, T., Zhang, Y., and Wang, W.: Observations of fine particulate nitrated phenols in four
- sites in northern China: concentrations, source apportionment, and secondary formation, Atmospheric
- 1286 Chemistry and Physics, 18, 4349-4359, 10.5194/acp-18-4349-2018, 2018b.
- 1287 Wang, M., Chen, D., Xiao, M., Ye, Q., Stolzenburg, D., Hofbauer, V., Ye, P., Vogel, A. L., Mauldin, R.
- 1288 L., Amorim, A., Baccarini, A., Baumgartner, B., Brilke, S., Dada, L., Dias, A., Duplissy, J., Finkenzeller,
- H., Garmash, O., He, X.-C., Hoyle, C. R., Kim, C., Kvashnin, A., Lehtipalo, K., Fischer, L., Molteni, U.,
- 1290 Petäjä, T., Pospisilova, V., Quéléver, L. L. J., Rissanen, M., Simon, M., Tauber, C., Tomé, A., Wagner, A.
- 1291 C., Weitz, L., Volkamer, R., Winkler, P. M., Kirkby, J., Worsnop, D. R., Kulmala, M., Baltensperger, U.,
- Dommen, J., El-Haddad, I., and Donahue, N. M.: Photo-oxidation of aromatic hydrocarbons produces
- 1293 low-volatility organic compounds, Environmental Science & Technology, 54, 7911-7921,
- 1294 10.1021/acs.est.0c02100, 2020b.
- Wang, S., Wu, R., Berndt, T., Ehn, M., and Wang, L.: Formation of Highly Oxidized Radicals and
- Multifunctional Products from the Atmospheric Oxidation of Alkylbenzenes, Environ Sci Technol, 51,
- 1297 8442-8449, 10.1021/acs.est.7b02374, 2017.

- 1298 Wang, Y., Mehra, A., Krechmer, J. E., Yang, G., Hu, X., Lu, Y., Lambe, A., Canagaratna, M., Chen, J.,
- Worsnop, D., Coe, H., and Wang, L.: Oxygenated products formed from OH-initiated reactions of
- 1300 trimethylbenzene: autoxidation and accretion, Atmospheric Chemistry and Physics, 20, 9563-9579,
- 1301 10.5194/acp-20-9563-2020, 2020c.
- 1302 Wang, Z., Ehn, M., Rissanen, M. P., Garmash, O., Quéléver, L., Xing, L., Monge-Palacios, M., Rantala,
- 1303 P., Donahue, N. M., Berndt, T., and Sarathy, S. M.: Efficient alkane oxidation under combustion engine
- and atmospheric conditions, Communications Chemistry, 4, 18, 10.1038/s42004-020-00445-3, 2021.
- Wayne, R. P., Barnes, I., Biggs, P., Burrows, J. P., Canosamas, C. E., Hjorth, J., Lebras, G., Moortgat, G.
- 1306 K., Perner, D., Poulet, G., Restelli, G., and Sidebottom, H.: The nitrated radical physics, chemistry, and
- 1307 the atmosphere, Atmospheric Environment Part a-General Topics, 25, 1-203, 10.1016/0960-
- 1308 1686(91)90192-a, 1991.
- 1309 Wennberg, P. O., Bates, K. H., Crounse, J. D., Dodson, L. G., McVay, R. C., Mertens, L. A., Nguyen, T.
- 1310 B., Praske, E., Schwantes, R. H., Smarte, M. D., St Clair, J. M., Teng, A. P., Zhang, X., and Seinfeld, J.
- H.: Gas-phase reactions of isoprene and its major oxidation products, Chem Rev, 118, 3337-3390,
- 1312 10.1021/acs.chemrev.7b00439, 2018.
- Wood, E. C., Canagaratna, M. R., Herndon, S. C., Onasch, T. B., Kolb, C. E., Worsnop, D. R., Kroll, J.
- H., Knighton, W. B., Seila, R., Zavala, M., Molina, L. T., DeCarlo, P. F., Jimenez, J. L., Weinheimer, A.
- 1315 J., Knapp, D. J., Jobson, B. T., Stutz, J., Kuster, W. C., and Williams, E. J.: Investigation of the correlation
- 1316 between odd oxygen and secondary organic aerosol in Mexico City and Houston, Atmospheric Chemistry
- and Physics, 10, 8947-8968, 10.5194/acp-10-8947-2010, 2010.
- 1318 Xia, M., Peng, X., Wang, W., Yu, C., Sun, P., Li, Y., Liu, Y., Xu, Z., Wang, Z., Xu, Z., Nie, W., Ding, A.,
- and Wang, T.: Significant production of ClNO₂ and possible source of Cl₂ from N₂O₅ uptake at a suburban
- 1320 site in eastern China, Atmos. Chem. Phys., 20, 6147-6158, 10.5194/acp-20-6147-2020, 2020.
- 1321 Xie, Y., Ding, A., Nie, W., Mao, H., Qi, X., Huang, X., Xu, Z., Kerminen, V.-M., Petäjä, T., Chi, X.,
- 1322 Virkkula, A., Boy, M., Xue, L., Guo, J., Sun, J., Yang, X., Kulmala, M., and Fu, C.: Enhanced sulfate
- 1323 formation by nitrogen dioxide: Implications from in situ observations at the SORPES station, Journal of
- 1324 Geophysical Research: Atmospheres, 120, 12679-12694, 10.1002/2015jd023607, 2015.
- 1325 Xiong, F., McAvey, K. M., Pratt, K. A., Groff, C. J., Hostetler, M. A., Lipton, M. A., Starn, T. K., Seeley,
- 1326 J. V., Bertman, S. B., Teng, A. P., Crounse, J. D., Nguyen, T. B., Wennberg, P. O., Misztal, P. K., Goldstein,
- 1327 A. H., Guenther, A. B., Koss, A. R., Olson, K. F., de Gouw, J. A., Baumann, K., Edgerton, E. S., Feiner,
- 1328 P. A., Zhang, L., Miller, D. O., Brune, W. H., and Shepson, P. B.: Observation of isoprene hydroxynitrates
- in the southeastern United States and implications for the fate of NO_x, Atmos. Chem. Phys., 15, 11257-
- 1330 11272, 10.5194/acp-15-11257-2015, 2015.
- 1331 Xu, Z., Huang, X., Nie, W., Chi, X., Xu, Z., Zheng, L., Sun, P., and Ding, A.: Influence of synoptic
- 1332 condition and holiday effects on VOCs and ozone production in the Yangtze River Delta region, China,
- 1333 Atmos. Environ., 168, 112-124, 10.1016/j.atmosenv.2017.08.035, 2017.
- 1334 Xu, Z., Huang, X., Nie, W., Shen, Y., Zheng, L., Xie, Y., Wang, T., Ding, K., Liu, L., Zhou, D., Qi, X.,
- and Ding, A.: Impact of biomass burning and vertical mixing of residual-layer aged plumes on ozone in
- the Yangtze River Delta, China: a tethered-balloon measurement and modeling study of a multiday ozone
- 1337 opisode, Journal of Geophysical Research: Atmospheres, 123, 11,786-711,803, 10.1029/2018jd028994,
- 1338 2018.
- 1339 Xu, Z. N., Nie, W., Liu, Y. L., Sun, P., Huang, D. D., Yan, C., Krechmer, J., Ye, P. L., Xu, Z., Qi, X. M.,
- 1340 Zhu, C. J., Li, Y. Y., Wang, T. Y., Wang, L., Huang, X., Tang, R. Z., Guo, S., Xiu, G. L., Fu, Q. Y.,
- Worsnop, D., Chi, X. G., and Ding, A. J.: Multifunctional products of isoprene oxidation in polluted

- atmosphere and their contribution to SOA, Geophysical Research Letters, 48, 10.1029/2020gl089276,
- 1343 2021.
- Yan, C., Nie, W., Äijälä, M., Rissanen, M. P., Canagaratna, M. R., Massoli, P., Junninen, H., Jokinen, T.,
- Sarnela, N., Häme, S. A. K., Schobesberger, S., Canonaco, F., Yao, L., Prévôt, A. S. H., Petäjä, T.,
- 1346 Kulmala, M., Sipilä, M., Worsnop, D. R., and Ehn, M.: Source characterization of highly oxidized
- 1347 multifunctional compounds in a boreal forest environment using positive matrix factorization,
- 1348 Atmospheric Chemistry and Physics, 16, 12715-12731, 10.5194/acp-16-12715-2016, 2016.
- 1349 Yan, C., Nie, W., Vogel, A. L., Dada, L., Lehtipalo, K., Stolzenburg, D., Wagner, R., Rissanen, M. P.,
- 1350 Xiao, M., Ahonen, L., Fischer, L., Rose, C., Bianchi, F., Gordon, H., Simon, M., Heinritzi, M., Garmash,
- O., Roldin, P., Dias, A., Ye, P., Hofbauer, V., Amorim, A., Bauer, P. S., Bergen, A., Bernhammer, A. K.,
- Breitenlechner, M., Brilke, S., Buchholz, A., Mazon, S. B., Canagaratna, M. R., Chen, X., Ding, A.,
- Dommen, J., Draper, D. C., Duplissy, J., Frege, C., Heyn, C., Guida, R., Hakala, J., Heikkinen, L., Hoyle,
- 1354 C. R., Jokinen, T., Kangasluoma, J., Kirkby, J., Kontkanen, J., Kürten, A., Lawler, M. J., Mai, H., Mathot,
- 1355 S., Mauldin, R. L., Molteni, U., Nichman, L., Nieminen, T., Nowak, J., Ojdanic, A., Onnela, A., Pajunoja,
- A., Petäjä, T., Piel, F., Quéléver, L. L. J., Sarnela, N., Schallhart, S., Sengupta, K., Sipilä, M., Tomé, A.,
- 1357 Tröstl, J., Väisänen, O., Wagner, A. C., Ylisirniö, A., Zha, O., Baltensperger, U., Carslaw, K. S., Curtius,
- J., Flagan, R. C., Hansel, A., Riipinen, I., Smith, J. N., Virtanen, A., Winkler, P. M., Donahue, N. M.,
- Kerminen, V. M., Kulmala, M., Ehn, M., and Worsnop, D. R.: Size-dependent influence of NO_x on the
- growth rates of organic aerosol particles, Science Advances, 6, eaay4945, 10.1126/sciadv.aay4945, 2020.
- 1361 Yang, L., Nie, W., Liu, Y., Xu, Z., Xiao, M., Qi, X., Li, Y., Wang, R., Zou, J., Paasonen, P., Yan, C., Xu,
- Z., Wang, J., Zhou, C., Yuan, J., Sun, J., Chi, X., Kerminen, V.-M., Kulmala, M., and Ding, A.: Towards
- building a physical proxy for gas-phase sulfuric acid concentration based on its budget analysis in
- 1364 polluted Yangtze River Delta, east China, Environmental Science & Technology,
- 1365 <u>https://doi.org/10.1021/acs.est.1c00738</u>, 2021.
- Yuan, B., Liggio, J., Wentzell, J., Li, S.-M., Stark, H., Roberts, J. M., Gilman, J., Lerner, B., Warneke,
- 1367 C., Li, R., Leithead, A., Osthoff, H. D., Wild, R., Brown, S. S., and de Gouw, J. A.: Secondary formation
- of nitrated phenols: insights from observations during the Uintah Basin Winter Ozone Study (UBWOS)
- 1369 2014, Atmospheric Chemistry and Physics, 16, 2139-2153, 10.5194/acp-16-2139-2016, 2016.
- 1370 Zaytsev, A., Koss, A. R., Breitenlechner, M., Krechmer, J. E., Nihill, K. J., Lim, C. Y., Rowe, J. C., Cox,
- J. L., Moss, J., Roscioli, J. R., Canagaratna, M. R., Worsnop, D. R., Kroll, J. H., and Keutsch, F. N.:
- Mechanistic study of the formation of ring-retaining and ring-opening products from the oxidation of
- 1373 aromatic compounds under urban atmospheric conditions, Atmospheric Chemistry and Physics, 19,
- 1374 15117-15129, 10.5194/acp-19-15117-2019, 2019.
- Zhang, Q., Jimenez, J. L., Canagaratna, M. R., Allan, J. D., Coe, H., Ulbrich, I., Alfarra, M. R., Takami,
- 1376 A., Middlebrook, A. M., Sun, Y. L., Dzepina, K., Dunlea, E., Docherty, K., DeCarlo, P. F., Salcedo, D.,
- Onasch, T., Jayne, J. T., Miyoshi, T., Shimono, A., Hatakeyama, S., Takegawa, N., Kondo, Y., Schneider,
- 1378 J., Drewnick, F., Borrmann, S., Weimer, S., Demerjian, K., Williams, P., Bower, K., Bahreini, R., Cottrell,
- 1379 L., Griffin, R. J., Rautiainen, J., Sun, J. Y., Zhang, Y. M., and Worsnop, D. R.: Ubiquity and dominance
- 1380 of oxygenated species in organic aerosols in anthropogenically-influenced Northern Hemisphere
- 1381 midlatitudes, Geophysical Research Letters, 34, 6, 10.1029/2007gl029979, 2007.
- 2 Zhang, Y., Tang, L., Croteau, P. L., Favez, O., Sun, Y., Canagaratna, M. R., Wang, Z., Couvidat, F.,
- Albinet, A., Zhang, H., Sciare, J., Prévôt, A. S. H., Jayne, J. T., and Worsnop, D. R.: Field characterization
- of the PM_{2.5} Aerosol Chemical Speciation Monitor: insights into the composition, sources, and processes
- 1385 of fine particles in eastern China, Atmos. Chem. Phys., 17, 14501-14517, 10.5194/acp-17-14501-2017,

- 1386 2017.
- Zhang, Y., Peräkylä, O., Yan, C., Heikkinen, L., Äijälä, M., Daellenbach, K. R., Zha, Q., Riva, M.,
- Garmash, O., Junninen, H., Paatero, P., Worsnop, D., and Ehn, M.: A novel approach for simple statistical
- analysis of high-resolution mass spectra, Atmos. Meas. Tech., 12, 3761-3776, 10.5194/amt-12-3761-
- 1390 2019, 2019.
- Zhang, Y., Peräkylä, O., Yan, C., Heikkinen, L., Äijälä, M., Daellenbach, K. R., Zha, Q., Riva, M.,
- Garmash, O., Junninen, H., Paatero, P., Worsnop, D., and Ehn, M.: Insights into atmospheric oxidation
- processes by performing factor analyses on subranges of mass spectra, Atmos. Chem. Phys., 20, 5945-
- 1394 5961, 10.5194/acp-20-5945-2020, 2020.
- Zhao, D., Pullinen, I., Fuchs, H., Schrade, S., Wu, R., Acir, I. H., Tillmann, R., Rohrer, F., Wildt, J., Guo,
- 1396 Y., Kiendler-Scharr, A., Wahner, A., Kang, S., Vereecken, L., and Mentel, T. F.: Highly oxygenated
- 1397 organic molecules (HOM) formation in the isoprene oxidation by NO₃ radical, Atmos. Chem. Phys.
- 1398 Discuss., 2020, 1-28, 10.5194/acp-2020-1178, 2020.
- 2399 Ziemann, P. J., and Atkinson, R.: Kinetics, products, and mechanisms of secondary organic aerosol
- 1400 formation, Chemical Society Reviews, 41, 6582-6605, 10.1039/c2cs35122f, 2012.
- 1401