



- 1 Different effects of anthropogenic emissions and aging processes on the
- 2 mixing state of soot particles in the nucleation and accumulation
- 3 modes

- 5 Yuying Wang^{1,2}, Rong Hu^{1,2}, Qiuyan Wang¹, Zhanqing Li³, Maureen Cribb³, Yele Sun⁴, Xiaorui
- 6 Song¹, Yi Shang¹, Yixuan Wu¹, Xin Huang¹, Yuxiang Wang¹

7

- 8 ¹Key Laboratory for Aerosol-Cloud-Precipitation of China Meteorological Administration, School
- 9 of Atmospheric Physics, Nanjing University of Information Science & Technology, Nanjing
- 10 210044, China
- 11 ² State Key Laboratory of Remote Sensing Science, College of Global Change and Earth System
- 12 Science, Beijing Normal University, Beijing 100875, China
- 13 ³ Earth System Science Interdisciplinary Center, Department of Atmospheric and Oceanic Science,
- 14 University of Maryland, College Park, MD, USA
- ⁴ State Key Laboratory of Atmospheric Boundary Layer Physics and Atmospheric Chemistry,
- 16 Institute of Atmospheric Physics, Chinese Academy of Sciences, Beijing, 100029, China

17

18 Correspondence to: Yuying Wang (yuyingwang@nuist.edu.cn)

20

21

22

23

24

25

26

27

28

29

30

31

32

33

34

35





Abstract. In this study, the mixing state of size-resolved soot particles and their influencing factors were investigated based on a five-month aerosol volatility measurement at a suburban site (Xingtai, XT) in the central North China Plain (NCP). The volatility and mixing state of soot particles at XT were complex caused by multiple pollution sources and various aging processes. The results suggest that anthropogenic emissions can weaken the volatility of soot particles and enhance their degree of external mixing. There were fewer externally mixed soot particles in warm months (June, July, and August) than in cold months (May, September, and October). Monthly variations in the mean coating depth (D_{c,mean}) of volatile matter on soot particles showed that the coating effect was stronger in warm months than in cold months, even though aerosol pollution was heavier in cold months. Moreover, the volatility was stronger, and the degree of internal mixing was higher in nucleationmode soot particles than in accumulation-mode soot particles. Relationships between D_{c,mean} and possible influencing factors [temperature (T), relative humidity (RH), and particulate matter with diameters ranging from 10 to 400 nm] further suggest that high ambient T and RH in a polluted environment could promote the coating growth of accumulation-mode soot particles. However, high ambient T but low RH in a clean environment were beneficial to the coating growth of nucleationmode soot particles. Our results highlight the diverse impact of anthropogenic emissions and aging processes on the mixing state of soot particles in different modes, which should be considered separately in models to improve the simulation accuracy of aerosol absorption.

363738

39

40

41

42

43

44 45

46 47

48 49

50

51

52

53

1. Introduction

Aerosols are mixed liquid and solid particles suspended in the atmosphere. Some aerosols are directly produced from natural or anthropogenic sources (i.e., primary aerosols), and the rest are indirectly transformed from gas precursors through atmospheric chemical reactions (i.e., secondary aerosols). The newly formed particles can grow or shrink through various aging processes (e.g., condensation, coagulation, volatilization, chemical reactions). Aerosol physicochemical properties (number concentration, shape, mixing state, optical properties, among others) are thus highly variable. This is one of the reasons why aerosols are highly uncertain in climate change assessments (Bond et al., 2013; Seinfeld et al., 2016; Bellouin et al., 2020; Christensen et al., 2021). Although great efforts have been made to understand aerosol optical properties, the uncertainty of radiative forcing caused by aerosols is still two to three times that of greenhouse gases (IPCC, 2021).

Aerosols can affect the earth-atmosphere radiation balance by scattering or absorbing shortwave and longwave radiation, which is called the aerosol direct climate effect or aerosol-radiation interactions. Many factors, such as aerosol chemical composition, mixing state, and ambient relative humidity (RH), have complex impacts on aerosol-radiation interactions (e.g., Twohy et al., 2009; Kuniyal and Guleria, 2019; Ren et al., 2021). According to the sixth IPCC report, the total direct

https://doi.org/10.5194/acp-2021-1065 Preprint. Discussion started: 18 February 2022 © Author(s) 2022. CC BY 4.0 License.

54

55

56

57

58

59

60

61

62 63

64

65

66

67

68 69

70 71

72

73

74

75

76

77

78

79

80

81

82

83

84 85

86

87

88





radiative forcing caused by anthropogenic aerosols is generally negative. However, light-absorbing carbonaceous particles (LAC) have a warming effect on climate (Ramana et al., 2010; Gustafsson and Ramanathan, 2016), which can partly offset the cooling effect caused by scattering aerosols, such as sulfate. Black carbon (BC) is the most important LAC compound, mostly emitted as soot from anthropogenic sources (incomplete fossil fuel combustion and biomass burning). Some experiments have suggested that BC in urban polluted environments can play an important role in pollution formation and development. The internal mixing of BC with secondly formed matter could also greatly enhance light absorption (Peng et al., 2016; Zhou et al., 2017). However, studies on the mixing state of BC or soot particles in the actual atmosphere are few due to limited observations. Aerosol volatility refers to the shrinking extent of particles at a certain temperature. The mixing state of soot particles is closely related to aerosol volatility at high temperatures (Philippin et al., 2004; Wehner et al., 2009). This is because most primary soot particles from anthropogenic sources are refractory, hydrophobic, and externally mixed. In a polluted environment, primary soot particles are easily transformed to internally mixed particles through certain coating processes in the atmosphere (Cheng et al., 2012; Peng et al., 2016; F. Zhang et al., 2020). However, coating matter is generally non-refractory because most of the matter consists of secondary chemical species, such as organics, sulfate, and nitrate (Philippin et al., 2004; Hong et al., 2017). This is why aerosol volatility can characterize the mixing state of soot particles (Wehner et al., 2009; Hossain et al., 2012; S. Zhang et al., 2016). A volatility tandem differential mobility analyzer (VTDMA) is usually used to quantify aerosol volatility by measuring the change in particle size at a set temperature. Aerosol volatility measured by a VTDMA at a high temperature (> 280°C) can be used to study the mixing state of soot particles (Philippin et al., 2004; Wehner et al., 2009; Y. Zhang et al., 2016; Wang et al., 2017). Over the past years, several studies have reported the volatility and mixing state of soot particles based on VTDMA measurements in the North China Plain (NCP). For example, Wehner et al. (2009) found that the mixing state of soot particles in Beijing and its surrounding region varied, especially between new particle formation days and heavily polluted days. Using the same VTDMA and aerosol optical data, Cheng et al. (2009) conducted an aerosol optical closure study, finding that soot aging was rapid at the Yufa site south of Beijing. The coating on soot particles can enhance aerosol absorption and scattering coefficients by a factor of 8 to 10 within several hours due to secondary processing during the daytime, which is the combined effect of the increased thickness of the coating shell and the transition of soot from an externally mixed state to a coated state. Cheng et al. (2012) further indicated that aging and emissions were two competing factors in the mixing state of soot particles. Based on VTDMA measurement data collected in 2015, Wang et al. (2017) indicated that strict emission control measures implemented in Beijing and surrounding areas could enhance the





volatility of soot particles and their degrees of external mixing. At another regional site (Xinghe) in the northern part of the NCP, S. Zhang et al. (2016) found that the mixing state of ambient particles was complex with different volatilities. Furthermore, Y. Zhang et al. (2016) suggested that the average shell-to-core ratio and absorption enhancement (E_{ab}) of ambient BC was 2.1–2.7 and 1.6–1.9, respectively.

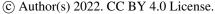
These studies imply that anthropogenic emissions play an important role in the volatility and mixing sate of soot particles and that the coating on soot particles can greatly enhance aerosol absorption. However, these studies were based on data collected during short-term observational periods in the northern part of the NCP. Recent studies (Y. Wang et al., 2018, 2019, 2021) have shown that anthropogenic sources and aerosol aging processes are various in the north and central-south NCP, leading to diverse aerosol physiochemical properties between these regions in different seasons. More research about the volatility and mixing state of soot particles in the central-south NCP is needed to improve the accuracy of modeled aerosol optical properties.

This study investigates for the first time the volatility and mixing state of soot particles in the warm and cold seasons based on one comprehensive field campaign that took place in the central NCP, lasting five months. Exploring factors influencing the volatility and mixing state of soot particles in this study will improve the accuracy of modeled aerosol optical properties in the central NCP. This paper is organized as follows. Section 2 introduces the sampling site, instruments, and data analysis. Section 3 presents the results and discussion, including meteorological conditions, aerosol pollution levels, changes in volatility and mixing state of soot particles, and their influencing factors. Section 4 gives conclusions and summarizes the study.

2. Sampling site, instruments, and data analysis

112 2.1 Sampling site

Data used in this study were collected at the National Meteorological Basic Station (37°11′N, 114°22′E, 180 m above sea level) in Xingtai (XT), China, equipped with a variety of meteorological observation instruments. Y. Wang et al. (2018) reported that this site is located in a polluted area of the central-south NCP, influenced by multiple anthropogenic sources, such as industrial coal firing, fossil-fuel burning, agricultural activities, and household emissions. The long-distance transport of pollutants also influences the air quality at XT. Previous studies have suggested that air pollution at XT represents well regional pollution characteristics in the central NCP east of the Taihang Mountains (Y. Zhang et al., 2018; Y. Wang et al., 2018). A comprehensive field campaign named the Atmosphere-Aerosol-Boundary layer-Cloud (A²BC) Interaction Joint Experiment was carried out at XT from May to October of 2016. Y. Wang et al. (2018) and Li et al. (2019) provide details about the XT site and the A²BC campaign. Here, over five months of aerosol observational data,



149

150

151





125 were used to analyze the volatility and mixing state of soot particles and their influencing factors. 126 127 2.2 Instruments 128 2.2.1 Measuring PNSD and aerosol volatility 129 The tandem differential mobility analyzer (TDMA) system is widely used to measure the change 130 in particle size under special conditions, e.g., high humidity, high temperature, and chamber chemical reactions (Swietlicki et al., 2008). In this campaign, the VTDMA system was used to 131 measure aerosol volatility at 300°C. The inlet air sample was first dried by a NafionTM dryer to low 132 RH (< 30%), then neutralized by a soft X-ray neutralizer (model 3088, TSI Inc.; Fig. 1a). Afterwards, 133 quasi-monodisperse aerosols (Fig. 1b) with a certain dried diameter (D_d) were split by the first 134 135 differential mobility analyzer (DMA1). In this campaign, D_d was set to 40, 80, 110, 150, 200, and 136 300 nm. An automated valve located after the DMA1 had two outlet lines. Line 1 directly accessed 137 the water-based condensation particle counter (WCPC, model 3787, TSI Inc.), measuring the PNSD 138 of particle sizes ranging from 10 to 400 nm. Line 2 accessed a heating tube, vaporizing volatile 139 materials at a controlled high temperature (300°C in this study). The ratio of particle size after volatilization $[D_p(T)]$ to D_d is defined as the aerosol shrink factor (i.e., $SF = D_p(T) / D_d$). After 140 heating, residual aerosols were generally polydisperse nonvolatile particles (Fig. 1c). The second 141 142 DMA (DMA2) and WCPC were used to measure the number size distribution of nonvolatile 143 particles, measuring the distribution function of SF (SF-MDF). Finally, the probability density 144 function of SF (SF-PDF) was retrieved using the TDMAfit algorithm (Stolzenburg and McMurry, 145 1988; Stolzenburg and McMurry, 2008). 146 In this study, we assume that the shape of all particles follows the core-shell model (nonvolatile 147 core and volatile shell; Fig. 1b). Residual particles after volatilization have different-sized 148 nonvolatile cores (Fig. 1c). Previous studies have suggested that residual particles at 300°C mainly

including particle number size distribution (PNSD), aerosol volatility, and BC mass concentration,

5

consist of soot (Philippin et al., 2004; Wehner et al., 2009). Aerosol volatility measured by the

VTDMA in this study can thus reflect the degree of mixing state of soot particles.



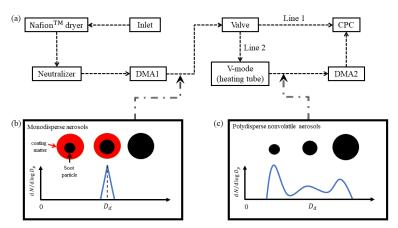


Figure 1. Schematic diagram of the volatility tandem differential mobility analyzer used in this study.

2.2.2 Measuring BC

BC aerosols are mainly emitted from incomplete combustion of carbon-containing fuels, including vehicle exhaust, coal, and biomasses (Novakov et al., 2003). In this campaign, a seven-wavelength aethalometer (model AE-33, Magee Scientific Corp.) was used to measure the mass concentration of BC (M_{BC}). After calibration, the sampling flow rate of the AE-33 was 5.0 L min⁻¹. A cyclone with particulate matter (diameters = 2.5 μ m, or PM_{2.5}) was used in the sample inlet. Aerosol particles were collected on filter tape through a spot, and the instantaneous concentration of optically absorbing aerosols was retrieved from the rate of change of the attenuation of light transmitted through the filter. The wavelength channels of the AE-33 were 370, 470, 525, 590, 660, 880, and 940 nm. According to the manufacturer's instructions, data in channel 6 (i.e., 880 nm) can be used to retrieve M_{BC} .

167168

169170

152 153

154

155156

157

158159

160

161

162

163

164165

166

2.2.3 VTDMA data analysis

The retrieved SF-PDF $(c(D_d, SF))$ is normalized as $\int c(D_d, SF) dSF = 1$. The ensemble mean shrink factor (SF_{mean}) is then calculated as

$$SF_{\text{mean}}(D_{\text{d}}) = \int_{0}^{\infty} SF \cdot c(D_{\text{d}}, SF) dSF . \tag{1}$$

Particles can be classified into several volatile groups according to different *SF* ranges (Y.

Wang et al., 2017). The number fraction (*NF*) for each volatile group with the *SF* boundary of [a, b]

is calculated as

$$NF(D_{\rm d}) = \int_a^b c(D_{\rm d}, SF) dSF . \tag{2}$$

Based on the core-shell assumption, the coating depth (D_c) of soot particles is defined as the





depth of shell materials (i.e., shell depth). According to the definition of SF, D_c for the particle (D_d, SF) can be calculated as

179
$$D_{c}(D_{d}, SF) = \frac{D_{d}}{2}(1 - SF). \tag{3}$$

The ensemble mean D_c ($D_{c,mean}$) using the normalized SF-PDF data is then calculated as

$$D_{c,\text{mean}}(D_{d}) = \int_{0}^{\infty} D_{c}(D_{d}, SF) \cdot c(D_{d}, SF) dSF .$$
 (4)

3. Results and discussion

3.1 Meteorological conditions and aerosol pollution levels

Figure 1a-b shows the time series of ambient temperature (T), RH, and wind direction and speed (WD and WS, respectively) during the campaign. Monthly changes in T are clearly seen (Fig. 2a). Average Ts in warm (June, July, and August) and cold (May, September, and October) months were 25.73 ± 3.80 and 19.0 ± 5.74 °C, respectively. Figure 2a also suggests that RH was higher in July and August than in other months.

Figure 2b shows that the wind changed significantly in different months at XT. Monthly wind rose diagrams (Fig. S1) indicate that northwest winds prevailed in all months, likely caused by the special terrain around XT (Y. Zhang et al., 2018). In July, weak southeast winds were also prevalent, beneficial to the accumulation of air pollutants due to the stable atmospheric environment. In August, the other prevailing wind was from the north, always strong and beneficial for atmospheric diffusion.



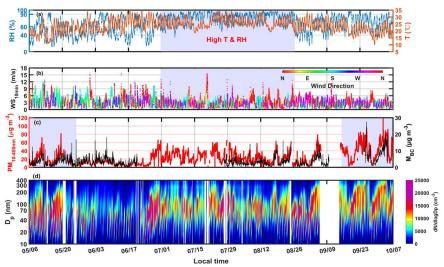


Figure 2. Time series of (a) ambient relative humidity (RH; unit: %) and temperature (*T*; unit: °C), (b) wind direction (WD) and 10-minute-averaged wind speed (WS; unit: m s⁻¹), (c) mass





concentration of 10–400 nm particles (PM₁₀₋₄₀₀, in red; unit: μ g m⁻³), assuming that the aerosol density is 1.6 g cm⁻³, and mass concentration of black carbon (M_{BC} , in black; unit: μ g m⁻³), and (**d**) particle number size distribution at the Xingtai site from 6 May 2016 to 6 October 2016.

201202203

204

205

206

207208

209

210

211

212

213

214

215

216

217

218

219

220

221222

223

224

199200

In this study, the total mass concentration of 10-400-nm particles (PM₁₀₋₄₀₀) (Fig. 2c) was calculated using PNSD data (Fig. 2d), assuming that the aerosol density was 1.6 g cm⁻³. The average PM_{10-400} concentrations in warm and cold months were 19.68 ± 13.58 and 29.79 ± 21.37 µg m⁻³, respectively, indicating much higher aerosol pollution in cold months than in warm months. In cold months, PM_{10-400} accumulated periodically as accumulation-mode ($D_p > 100$ nm) particles increased. This is closely related to cyclic changes in general atmospheric circulation, reflected by the cycle of winds (Fig. 2b). However, PM₁₀₋₄₀₀ was lower in May than in September and October, likely due to the weaker particle growth in May. During warm months, PM₁₀₋₄₀₀ reached its lowest value in June with the lowest number concentration of accumulation-mode particles of all months (Fig. S2), suggesting that meteorological conditions in June were not conducive to particle growth. The high T and RH in July and August were beneficial to particle growth by promoting atmospheric photochemical and liquid chemical reactions (Z. Wu et al., 2018; Peng et al., 2021). Figure 2c suggests that PM₁₀₋₄₀₀ was much higher in July and August than in June, although the mass concentrations of black carbon (M_{BCS}) in these months were considerable. However, PM_{10-400} was lower in August than in July, likely because of the better atmospheric diffusion conditions in August. Figure 2c also shows that changes in $M_{\rm BC}$ and ${\rm PM}_{10-400}$ were similar, suggesting the non-trivial role of BC in the formation processes of aerosol pollution. Recently, F. Zhang et al. (2020) demonstrated that BC-catalyzed sulfate formation involving NO2 and NH3 plays an important role in the formation

225226

227

228

229

230

231232

233

3.2 Monthly and diurnal variations in SF-PDF

volatility and mixing state of soot particles.

Figure 3 shows wavelength-dependent, size-resolved mean SF-PDFs at XT. In general, SF-PDFs had three peak modes, namely, at $SF \approx 0.4$ [very volatile (VV) mode], 0.6 [slightly volatile (SV) mode], and 0.9 [nonvolatile (NV) mode]. The trimodal distributions of SF-PDFs at XT in the central NCP differ from those at sites in the northern NCP (S. Zhang et al., 2016; Y. Wang et al., 2017), implying highly complex volatility and mixing state of soot particles at XT. Note that the SF-PDF of 40-nm particles has a quasi-unimodal distribution pattern, with low fractions of NV-

In summary, during the field campaign, meteorological conditions varied. Changes in

meteorological parameters could influence the aging processes of particles, generating different

aerosol pollution levels in different months. These changes would have a large impact on the





and SV-mode particles. Previous studies have indicated that most NV-mode particles are externally mixed soot particles (Cheng et al., 2012; Cheung et al., 2016). This suggests that soot particles in nucleation mode (represented by 40-nm particles) in this study had strong volatility and a high degree of internal mixing. Figure 3 also suggests that the fraction of NV-mode particles increased with increasing particle size, indicating a higher fraction of externally mixed soot particles in accumulation mode. This is related to the primary size of soot particles. Levy et al. (2014) and Wu et al. (2017) have suggested that freshly emitted refractory particles (like BC) are primarily in accumulation mode.

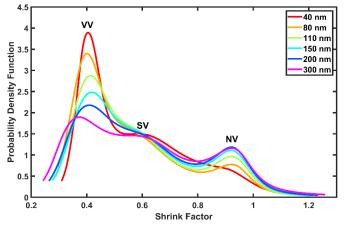


Figure 3. Size-resolved mean probability density functions of the shrink factor at different wavelenghts. VV stands for "very volatile", SV stands for "slightly volatile", and NV stands for "non-volative".

Figure 4a-b shows that VV-mode fractions in the *SF*-PDFs of 40-nm and 80-nm particles were higher in warm months than in cold months, indicating that nucleation-mode soot particles were more volatile in warm months. Our previous study has shown that new particle formation (NPF) events occurred frequently at XT (Y. Wang et al., 2018). Wehner et al. (2009) reported that most newly formed matter is composed of organics and sulfate, easily volatized at 300°C. All this implies that coating by newly formed secondary matter was the possible reason for the high volatility of nucleation-mode soot particles in warm months. For accumulation-mode (110–300 nm) particles (Fig. 4c-f), monthly changes in *SF*-PDF patterns are clearly seen. In general, *SF* peak values of the VV mode were smaller (meaning a thicker coating of volatile matter), and fractions of VV-mode particles were higher in warm months (especially in July) than in cold months, indicating that the coating on accumulation-mode soot particles was also stronger in warm months than in cold months. As previously mentioned, meteorological conditions in warm months (i.e., high *T* and RH) were



favorable to the particle growth of soot particles through atmospheric photochemical and liquid chemical reactions. In cold months (May, September, and October), the volatility of accumulation-mode soot particles was relatively lower, indicating thinner coating matter on the surfaces of soot particles in the polluted cold environment. This is consistent with measurements made at an urban site in Beijing (Y. Wang et al., 2017).

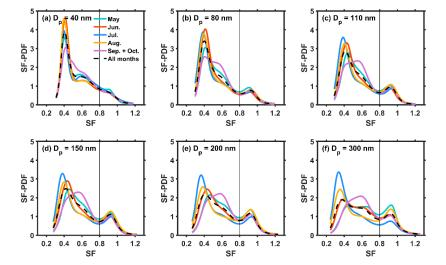


Figure 4. Monthly variations in the mean shrink factor (*SF*) probability distribution functions (*SF*-PDFs) for particles with diameters of (a) 40 nm, (b) 80 nm, (c) 110 nm, (d) 150 nm, (e) 200 nm, and (f) 300 nm.

Figure 5 shows diurnal variations in SF-PDF for different size particles, illustrating the distinct diurnal variation patterns of SF-PDF for nucleation- and accumulation-mode particles. VV-mode fractions for 40-nm and 80-nm particles ($\sim SF = 0.4$) increased sharply from around noon into the afternoon (Fig. 5a-b). Figure S3 shows that the number concentration of 40-nm and 80-nm particles increased quickly due to the influence of NPF events. This further corroborates that newly formed particles created during NPF events are the possible coating matter on nucleation-mode soot particles. Figure 5c-f suggests that NV-mode fractions in accumulation-mode soot particles ($\sim SF = 0.9$) were higher than those in nucleation-mode soot particles and that these fractions became higher with increasing particle size. NV-mode fractions in accumulation-mode soot particles clearly increased during the morning and evening rush hours. This suggests that anthropogenic emissions have a large impact on the volatility and mixing state of soot particles, especially for accumulation-mode soot particles. Previous studies have shown that some of the primary pollutants generated by human activities are composed of refractory materials, such as BC (Philippin et al., 2004; Levy et





al., 2014). An increase in primary refractory particles could weaken the ensemble volatility and mixing state of soot particles. Figure 3c-f also shows that the NV-mode fraction in the SF-PDF of accumulation-mode particles decreased sharply in the daytime, likely caused by the coating effect of volatile matter through photochemical reactions.

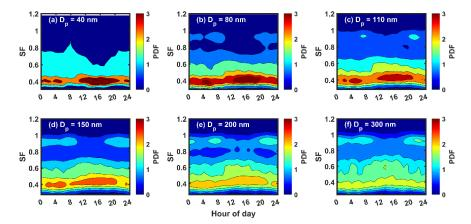


Figure 5. Diurnal variations in size-resolved shrink factor (*SF*) probability distribution functions (PDFs) for particles with diameters of (a) 40 nm, (b) 80 nm, (c) 110 nm, (d) 150 nm, (e) 200 nm, and (f) 300 nm.

In summary, the volatility and mixing state of soot particles were complex at XT during the field campaign. Soot particles in the nucleation mode had strong volatility and a high degree of internal mixing, likely due to the impact of frequent NPF events that occurred during this campaign. The strong volatility and high degree of internal mixing in warm months were likely caused by the aging processes of particles. Anthropogenic emissions also had a large impact on the volatility and mixing state of soot particles, especially in the accumulation mode. The impacts of anthropogenic emissions and secondary chemical reactions on the volatility and mixing state of soot particles will be further discussed next.

3.3 Factors influencing the volatility and mixing state of soot particles

 3.3.1 The impact of anthropogenic emissions on the volatility and mixing state of soot particles

As previously discussed, soot particles from anthropogenic emissions were always refractory and nonvolatile at 300°C. Analyzing the relationship between the number fraction of nonvolatile-mode particles ($NF_{\rm NV}$, SF > 0.8) in SF-PDFs and $M_{\rm BC}$ can verify this because BC is the main matter





in soot particles. Figure 6a shows that NF_{NV} reached two peak values, one during the morning rush hour at about 08:00 and the other during the evening rush hour at about 20:00. M_{BC} also reached two peak values at those same times (Fig. 6b). Overall, the diurnal variation trends of NF_{NV} for all sizes and M_{BC} were similar. This suggests the great impact of anthropogenic BC on the volatility and mixing state of soot particles. NF_{NV} decreased quickly after rush hours, especially in the morning (Fig. 6a), suggesting that the aging processes of primary soot particles were quick at this heavily polluted site.

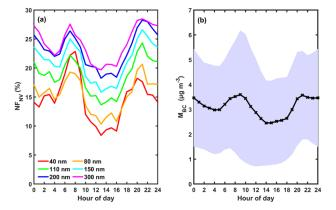


Figure 6. Diurnal variations in (**a**) wavelength-dependent, size-resolved number fractions of nonvolatile particles (NF_{NV}), and (**b**) mass concentration of black carbon (M_{BC}). The purple, shaded area shows the standard deviations of M_{BC} .

3.3.2 The impact of aging processes on the volatility and mixing state of soot particles

Lower SF_{mean} values mean stronger aerosol volatility, indicating a larger coating depth of volatile matter on soot particles. Figure 7a suggests that volatility is stronger during daytime than at night (i.e., a lower SF_{mean}), particularly for 40-nm particles. This illustrates the large impact of photochemical reactions on the volatility and mixing state of soot particles. The SF_{mean} of 80-nm particles was lower than that of 40-nm particles, meaning that the volatility of nucleation-mode soot particles became larger with increasing particle size. Inversely, SF_{mean} increased with increasing particle size in the accumulation mode (110–300 nm), suggesting weaker volatility and a smaller coating depth for larger accumulation-mode soot particles.



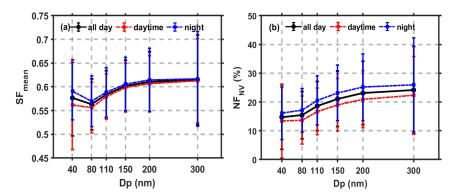


Figure 7. (a) Size-resolved ensemble mean shrink factors (SF_{mean}) and (b) size-resolved number fractions of nonvolatile particles (NF_{NV}) during the 24-hr day (black solid lines), during daytime (red dotted lines), and during nighttime (blue dotted lines). The error bars denote standard deviations.

Figure 8 shows the diurnal variation in SF_{mean} in different months for different particle sizes. Figure 8a-b shows that the SF_{mean} of 40-nm and 80-nm particles clearly increased during the morning and evening rush hours in all months. However, the SF_{mean} of 40-nm and 80-nm particles decreased sharply in the afternoon. This suggests that the volatility of nucleation-mode soot particles was easily influenced by anthropogenic emissions during rush hours and photochemical reactions in the daytime. The diurnal variation patterns of SF_{mean} (Fig. 8c-f) in the accumulation mode were diverse in different months. The SF_{mean} in warm months was usually lower than in cold months, indicating a larger impact of aging processes on the volatility of accumulation-mode soot particles in warm months. Figure 8c-f also shows that the SF_{mean} in accumulation mode was lowest in July. This suggests that high T, high RH, and the stable atmospheric environment in July were conducive to the coating of secondary matter on accumulation-mode soot particles, a possible reason for the high aerosol pollution levels in July. Moreover, Fig. 8 suggests that monthly variations in SF_{mean} became larger with increasing particle size. The seasonal variation in the coating effect should thus be considered when modeling physicochemical properties of soot particles, especially larger particles.

To further investigate the impact of aging processes on the mixing state of soot particles, size-resolved $NF_{\rm NV}$ in the daytime and at night were compared (Fig. 7b). $NF_{\rm NV}$ was always lower in the daytime than at night, meaning that the fraction of externally mixed soot particles in the daytime was lower. This further indicates that photochemical reactions in the daytime can transform externally mixed soot particles into internally mixed soot particles. Figure 7b also shows that $NF_{\rm NV}$ increased with increasing particle size, meaning a higher degree of external mixing of larger particles. This suggests that the degree of external mixing was higher for accumulation-mode soot particles than nucleation-mode particles.



The diurnal variation patterns of NF_{NV} (Fig. S4) and SF_{mean} (Fig. 8) in different months were similar. Externally mixed soot particles increased during the morning and evening rush hours due to enhanced anthropogenic emissions. Monthly differences in NF_{NV} increased with increasing particle size. Figure S4 also shows a lower number fraction of externally mixed soot particles (i.e., a smaller NF_{NV}) in warm months than in cold months.

These results illustrate the distinct volatilities and mixing states of soot particles between the nucleation and accumulation modes. A lower degree of external mixing and thicker coating depth in nucleation-mode particles exists. It is thus important to quantify the impact of the coating effect for nucleation-mode soot particles when studying aerosol physicochemical properties. The next section analyzes the coating depth and its influencing factors.

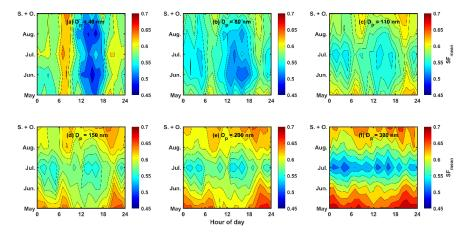


Figure 8. Diurnal variations in ensemble mean shrink factor (*SF*_{mean}) in different months for different particle sizes.


3.4 The coating depth of secondary matter on soot particles


The ensemble mean coating depth on soot particles ($D_{c,mean}$) can be calculated using Eq. (4). Figure 9 shows diurnal variations in $D_{c,mean}$ in different months for different particle sizes. The diurnal variation patterns of $D_{c,mean}$ for nucleation-mode and accumulation-mode soot particles differ greatly. The diurnal variation patterns of $D_{c,mean}$ in different months were similar for nucleation-mode soot particles (40-nm and 80-nm particles) but not for accumulation-mode soot particles (110–300-nm particles). The enhancement of $D_{c,mean}$ in the daytime occurred in all months for nucleation-mode soot particles but only in the warm months for accumulation-mode soot particles. At night, the enhancement of $D_{c,mean}$ for accumulation-mode soot particles was strong, especially in warm months. However, it was weak for nucleation-mode soot particles. These all





imply large differences in $D_{c,mean}$ in different months for nucleation-mode and accumulation-mode soot particles, likely caused by variations in meteorological conditions and aerosol pollution levels.








Figure 9. Diurnal variations in ensemble mean coating depth ($D_{c,mean}$) on soot particles in different months for different particle sizes. Note that the color bars have different ranges of values in each panel.

The relationships between $D_{c,mean}$ and several possible influencing factors (T, RH, and PM_{10-400nm}) were further analyzed (Fig. 10). Figures 10a and 10d show positive correlations between $D_{c,mean}$ and T for both nucleation-mode and accumulation-mode particles (represented by 40-nm and 300-nm particles, respectively). This is consistent with the results shown in Fig. 7. The high daytime T was conducive to the aging of soot particles likely caused by strong photochemical reactions. However, the relationships between RH and $D_{c,mean}$ (Figs. 9b and 9e) and between PM_{10-400nm} and $D_{c,mean}$ (Figs. 9c and 9f) were inverse between nucleation- and accumulation-mode soot particles.

 $D_{c,mean}$ in the nucleation mode decreased with increasing RH and PM_{10-400nm} for nucleation-mode soot particles (Fig. 9b-c). This suggests that high ambient RH and severe aerosol pollution events could inhibit the coating of nucleation-mode soot particles. Previous studies have reported that aerosol pollution events were generally associated with high RH in the NCP (G. Wang et al., 2016; Z. Wu et al., 2018). This suggests that highly polluted environments with high ambient RH are not beneficial to the formation of new particles, leading to the weak coating on nucleation-mode soot particles. However, $D_{c,mean}$ in the accumulation mode increased with increasing RH and PM_{10-400nm} (Fig. 9e-f). This suggests that highly polluted environments with high ambient RH favor the growth of accumulation-mode soot particles by coating. This is possibly related to enhanced liquid-phase chemical reactions under these environmental conditions. Considering that accumulation-mode particles are the dominant components of PM_{10-400nm}, this further implies that the coating on





soot particles is important to the formation of heavy aerosol pollution events.

In summary, high ambient T and RH levels appeared to promote the coating growth of accumulation-mode soot particles in highly polluted environments. High ambient T but low RH were beneficial to the coating growth of nucleation-mode soot particles in less polluted environments.

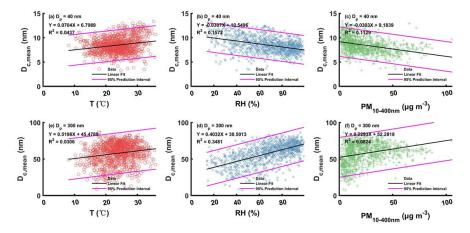


Figure 10. Relationships between ensemble mean coating depth ($D_{c,mean}$) and ambient T (a, d) and RH (b, e), and PM_{10-400nm} (c, f) for 40-nm (top panels) and 300-nm (bottom panels) particles. Black lines show the linear best-fit lines through the data, and magenta lines show the 95% prediction levels. Linear best-fit relations and coefficients of determination are given in each panel.

4. Summary and conclusions

Soot particles containing most of the black carbon (BC) in the atmosphere are the most important light-absorbing carbonaceous particles. Investigating the mixing state of soot particles in the field is crucial to accurately model aerosol absorption and reduce the uncertainty of radiative forcing caused by aerosols in climate models.

Here, over five months of volatility tandem differential mobility analyzer (VTDMA) data collected at a heavily polluted suburban site (Xingtai, or XT) from May to October of 2016 were used to study the volatility and mixing state of size-resolved soot particles and their influencing factors. Ambient meteorological variables [temperature (*T*), relative humidity (RH), and winds] varied between the warm (June, July, and August) and cold (May, September, and October) months of the field campaign. Variations in meteorological parameters could induce various aerosol aging processes and different levels of aerosol pollution, largely impacting the volatility and mixing state of soot particles.





The retrieved probability density function of the shrink factor (SF-PDF) at XT had three modes, demonstrating that the volatility and mixing state of soot particles were more complex at XT than at other sites in the North China Plain. Compared with accumulation-mode soot particles, nucleation-mode soot particles were more volatile and had a higher degree of internal mixing. The diurnal variation patterns of SF-PDFs suggest that coating by newly formed particles was the possible reason for the enhanced volatility of nucleation-mode soot particles in the daytime. Moreover, enhanced nocturnal liquid chemical reactions were responsible for the enhanced volatility of accumulation-mode soot particles in the nighttime. The ensemble mean SF (SF_{mean}) was size dependent and varied monthly. The monthly variations in SF_{mean} became larger with increasing particle size, implying a stronger seasonal variation of the coating effect on soot particles for larger-sized particles.

The similar diurnal variation trends of the number fraction of nonvolatile mode particles ($NF_{\rm NV}$) in SF-PDFs and the mass concentration of BC ($M_{\rm BC}$) suggest that human activities had a negative influence on the volatility and degree of internal mixing of soot particles, especially for accumulation-mode soot particles. In general, less externally mixed soot particles (i.e., a smaller $NF_{\rm NV}$) were present in warm months than in cold months. $NF_{\rm NV}$ was always lower in the daytime than at night, suggesting a lower fraction of externally mixed soot particles in the daytime. This suggests that daytime photochemical reactions may promote the transformation of externally mixed soot particles into internally mixed soot particles. Moreover, $NF_{\rm NV}$ increased with increasing particle size, meaning a higher degree of external mixing for larger-sized particles. This also suggests that the degree of external mixing was higher for accumulation-mode soot particles than for nucleation-mode soot particles.

To explore factors influencing soot-particle volatility and mixing state, the ensemble mean coating depth ($D_{c,mean}$) of volatile matter on soot particles was investigated. $D_{c,mean}$ was thicker in warm months than in cold months, even though aerosol pollution was heavier in cold months. In warm months, $D_{c,mean}$ was larger in July than in other months, likely because high T, high RH, and the stable atmospheric environment in July were conducive to the coating effect on soot particles. The relationships between $D_{c,mean}$ and possible influencing factors (i.e., T, RH, and PM_{10-400nm}) show that high ambient T and RH in a polluted environment promoted the coating growth of accumulation-mode soot particles. High ambient T but low RH in a clean environment was beneficial to the coating growth of nucleation-mode soot particles.

These results demonstrate great differences in the volatility and mixing state between nucleationand accumulation-mode soot particles. The impact of anthropogenic emissions on the volatility and mixing state of soot particles was clearly seen, especially for accumulation-mode soot particles. The monthly variations in meteorological conditions and aerosol pollution levels may induce different







471 study suggests that differences between the mixing states of nucleation- and accumulation-mode 472 soot particles and their influencing factors should be considered in climate models. 473 Acknowledgement. This work was funded by the National Natural Science Foundation of China 474 (NSFC) research project (grant no. 42030606, 42005067, 92044303), the National Key R&D 475 476 Program of the Ministry of Science and Technology, China (grant no. 2017YFC1501702), and the Open Fund of State Key Laboratory of Remote Sensing Science (grant no. 202015). We also thank 477 478 all participants in the campaign for their tireless work and cooperation. 479 Data availability. The measurement data from the field experiment used in this study are available 480 481 from the first author upon request (yuyingwang@nuist.edu.cn). 482 Author contributions. YW conceived the study and led the overall scientific questions. YW, 483 484 RH, and QW processed the measurement data and prepared this paper. ZL, MC copyedited the article. Other co-authors participated in the implementation of this experiment and the discussion 485 486 of this paper. 487 488 Competing interests. The authors declare that they have no conflict of interest. 489 490 491 References 492 493 Bellouin, N., Quaas, J., Gryspeerdt, E., Kinne, S., Stier, P., Watson-Parris, D., Boucher, O., Carslaw, K. 494 S., Christensen, M., Daniau, A. L., Dufresne, J. L., Feingold, G., Fiedler, S., Forster, P., Gettelman, 495 A., Haywood, J. M., Lohmann, U., Malavelle, F., Mauritsen, T., McCoy, D. T., Myhre, G., 496 Mülmenstädt, J., Neubauer, D., Possner, A., Rugenstein, M., Sato, Y., Schulz, M., Schwartz, S. E., 497 Sourdeval, O., Storelvmo, T., Toll, V., Winker, D., and Stevens, B.: Bounding global aerosol radiative 498 forcing of climate change, Rev. Geophys., 58, e2019R-e2660R, 2020. 499 Bond, T. C., Doherty, S. J., Fahey, D. W., Forster, P. M., Berntsen, T., DeAngelo, B. J., Flanner, M. G., 500 Ghan, S., Kärcher, B., Koch, D., Kinne, S., Kondo, Y., Quinn, P. K., Sarofim, M. C., Schultz, M. G., 501 Schulz, M., Venkataraman, C., Zhang, H., Zhang, S., Bellouin, N., Guttikunda, S. K., Hopke, P. K., 502 Jacobson, M. Z., Kaiser, J. W., Klimont, Z., Lohmann, U., Schwarz, J. P., Shindell, D., Storelvmo, T., 503 Warren, S. G., and Zender, C. S.: Bounding the role of black carbon in the climate system: A scientific 504 assessment, J. Geophys. Res. Atmos., 118, 5380-5552, https://doi.org/10.1002/jgrd.50171, 2013.

aerosol aging processes, strongly impacting the volatility and mixing state of soot particles. This







- Cheng, Y. F., Berghof, M., Garland, R. M., Wiedensohler, A., Wehner, B., Müller, T., Su, H., Zhang, Y.
- 506 H., Achtert, P., Nowak, A., Pöschl, U., Zhu, T., Hu, M., and Zeng, L. M.: Influence of soot mixing
- state on aerosol light absorption and single scattering albedo during air mass aging at a polluted
- regional site in northeastern China, J. Geophys. Res. Atmos., 114, 2009.
- 509 Cheng, Y. F., Su, H., Rose, D., Gunthe, S. S., Berghof, M., Wehner, B., Achtert, P., Nowak, A.,
- Takegawa, N., Kondo, Y., Shiraiwa, M., Gong, Y. G., Shao, M., Hu, M., Zhu, T., Zhang, Y. H.,
- 511 Carmichael, G. R., Wiedensohler, A., Andreae, M. O., and Pöschl, U.: Size-resolved measurement of
- 512 the mixing state of soot in the megacity Beijing, China: diurnal cycle, aging and parameterization,
- 513 Atmos. Chem. Phys., 12, 4477-4491, 2012.
- 514 Cheung, H. H., Tan, H., Xu, H., Li, F., Wu, C., Yu, J. Z., and Chan, C. K.: Measurements of non-volatile
- aerosols with a VTDMA and their correlations with carbonaceous aerosols in Guangzhou, China,
- 516 Atmos. Chem. Phys., 16, 8431-8446, 2016.
- 517 Christensen, M., Gettelman, A., Cermak, J., Dagan, G., Diamond, M., Douglas, A., Feingold, G.,
- Glassmeier, F., Goren, T., Grosvenor, D., Gryspeerdt, E., Kahn, R., Li, Z., Ma, P. L., Malavelle, F.,
- 519 McCoy, I., McCoy, D., McFarquhar, G., Mülmenstädt, J., Pal, S., Possner, A., Povey, A., Quaas, J.,
- 520 Rosenfeld, D., Schmidt, A., Schrödner, R., Sorooshian, A., Stier, P., Toll, V., Watson-Parris, D.,
- Wood, R., Yang, M., and Yuan, T.: Opportunistic experiments to constrain aerosol effective radiative
- 522 forcing, Atmos. Chem. Phys. Discuss., 2021, 1-60, 2021.
- 523 Gustafsson, Ö., and Ramanathan, V.: Convergence on climate warming by black carbon aerosols, Proc.
- Natl. Acad. Sci. U.S.A., 113, 4243, https://doi.org/10.1073/pnas.1603570113, 2016.
- Hong, J., Äijälä, M., Häme, S. A. K., Hao, L., Duplissy, J., Heikkinen, L. M., Nie, W., Mikkilä, J.,
- Kulmala, M., Prisle, N. L., Virtanen, A., Ehn, M., Paasonen, P., Worsnop, D. R., Riipinen, I., Petäjä,
- 527 T., and Kerminen, V. M.: Estimates of the organic aerosol volatility in a boreal forest using two
- 528 independent methods, Atmos. Chem. Phys., 17, 4387-4399, https://doi.org/10.5194/acp-17-4387-
- 529 2017, 2017.
- Hossain, A. M. M. M., Park, S., Kim, J. S., and Park, K.: Volatility and mixing states of ultrafine particles
- from biomass burning, J. Hazard. Mater., 205-206, 189-197, 2012.
- 532 IPCC: Climate change 2021: The Physical Science Basis, sixth assessment of the Inter-governmental
- Panel on Climate Change, in press, 2021.
- Kuniyal, J. C., and Guleria, R. P.: The current state of aerosol-radiation interactions: a mini review, J.
- 535 Aerosol Sci., 130, 45-54, 2019.
- 536 Levy, M. E., Zhang, R., Zheng, J., Tan, H., Wang, Y., Molina, L. T., Takahama, S., Russell, L. M., and
- 537 Li, G.: Measurements of submicron aerosols at the California Mexico border during the Cal-Mex
- 538 2010 field campaign, Atmos. Environ., 88, 308-319, 2014.
- 539 Li, Z., Wang, Y., Guo, J., Zhao, C., Cribb, M. C., Dong, X., Fan, J., Gong, D., Huang, J., Jiang, M., Jiang,
- 540 Y., Lee, S. S., Li, H., Li, J., Liu, J., Qian, Y., Rosenfeld, D., Shan, S., Sun, Y., Wang, H., Xin, J., Yan,
- 541 X., Yang, X., Yang, X., Zhang, F., and Zheng, Y.: East Asian Study of Tropospheric Aerosols and
- their Impact on Regional Clouds, Precipitation, and Climate (EAST-AIR_{CPC}), J. Geophys. Res.
- 543 Atmos., 124, 13,026-13,054, https://doi.org/10.1029/2019JD030758, 2019.
- Novakov, T., Ramanathan, V., Hansen, J. E., Kirchstetter, T. W., Sato, M., Sinton, J. E., and Sathaye, J.
- A.: Large historical changes of fossil-fuel black carbon aerosols, Geophys. Res. Lett., 30,
- 546 https://doi.org/10.1029/2002GL016345, 2003.
- 547 Peng, J., Hu, M., Guo, S., Du, Z., Zheng, J., Shang, D., Zamora, M. L., Zeng, L., Shao, M., and Wu, Y.:
- Markedly enhanced absorption and direct radiative forcing of black carbon under polluted urban





- 549 environments, Proc. Natl. Acad. Sci. U.S.A., 113, 4266-4271, 2016.
- Peng, J., Hu, M., Shang, D., Wu, Z., Du, Z., Tan, T., Wang, Y., Zhang, F., and Zhang, R.: Explosive
- secondary aerosol formation during severe haze in the North China Plain, Environ. Sci. Technol., 55,
- 552 2189-2207, https://doi.org/10.1021/acs.est.0c07204, 2021.
- 553 Philippin, S., Wiedensohler, A., and Stratmann, F.: Measurements of non-volatile fractions of pollution
- aerosols with an eight-tube volatility tandem differential mobility analyzer (VTDMA-8), J. Aerosol
- 555 Sci., 35, 185-203, https://doi.org/10.1016/j.jaerosci.2003.07.004, 2004.
- 856 Ramana, M. V., Ramanathan, V., Feng, Y., Yoon, S., Kim, S., Carmichael, G. R., and Schauer, J. J.:
- Warming influenced by the ratio of black carbon to sulphate and the black-carbon source, Nat. Geosci.,
- 558 3, 542-545, https://doi.org/10.1038/ngeo918, 2010.
- 559 Ren, R., Li, Z., Yan, P., Wang, Y., Wu, H., Cribb, M., Wang, W., Jin, X., Li, Y., and Zhang, D.:
- Measurement report: the effect of aerosol chemical composition on light scattering due to the
- hygroscopic swelling effect, Atmos. Chem. Phys., 21, 9977-9994, 2021.
- 562 Seinfeld, J. H., Bretherton, C., Carslaw, K. S., Coe, H., DeMott, P. J., Dunlea, E. J., Feingold, G., Ghan,
- 563 S., Guenther, A. B., Kahn, R., Kraucunas, I., Kreidenweis, S. M., Molina, M. J., Nenes, A., Penner, J.
- E., Prather, K. A., Ramanathan, V., Ramaswamy, V., Rasch, P. J., Ravishankara, A. R., Rosenfeld,
- D., Stephens, G., and Wood, R.: Improving our fundamental understanding of the role of aerosol-
- cloud interactions in the climate system, Proc. Natl. Acad. Sci. U.S.A., 113, 5781, 2016.
- 567 Stolzenburg, M. R., and McMurry, P. H.: TDMAFIT user's manual, University of Minnesota,
- Department of Mechanical Engineering, Particle Technology Laboratory, Minneapolis, 1-61, 1988.
- 569 Stolzenburg, M. R., and McMurry, P. H.: Equations governing single and tandem DMA configurations
- and a new lognormal approximation to the transfer function, Aerosol Sci. Tech., 42, 421-432, 2008.
- 571 Swietlicki, E., Hansson, H. C., Hämeri, K., Svenningsson, B., Massling, A., Mcfiggans, G., Mcmurry, P.
- H., Petäjä, T., Tunved, P., Gysel, M., Topping, D., Weingartner, E., Baltensperger, U., Rissler, J.,
- 573 Wiedensohler, A., and Kulmala, M.: Hygroscopic properties of submicrometer atmospheric aerosol
- particles measured with H-TDMA instruments in various environments—a review, Tellus B: Chem.
- 575 Phys. Meteor., 60, 432-469, https://doi.org/10.1111/j.1600-0889.2008.00350.x, 2008.
- Twohy, C. H., Coakley Jr., J. A., and Tahnk, W. R.: Effect of changes in relative humidity on aerosolscattering near clouds, J. Geophys. Res. Atmos., 114, 2009.
- Wang, G., Zhang, R., Gomez, M. E., Yang, L., Zamora, M. L., Hu, M., Lin, Y., Peng, J., Guo, S., and
- Meng, J.: Persistent sulfate formation from London Fog to Chinese haze, Proc. Natl. Acad. Sci. U.S.A.,
- 580 113, 13,630-13,635, 2016.
- 581 Wang, Y., Zhang, F., Li, Z., Tan, H., Xu, H., Ren, J., Zhao, J., Du, W., and Sun, Y.: Enhanced
- 582 hydrophobicity and volatility of submicron aerosols under severe emission control conditions in
- 583 Beijing, Atmos. Chem. Phys., 17, 5239-5251, https://doi.org/10.5194/acp-17-5239-2017, 2017.
- 584 Wang, Y., Li, Z., Zhang, Y., Du, W., Zhang, F., Tan, H., Xu, H., Fan, T., Jin, X., Fan, X., Dong, Z.,
- Wang, Q., and Sun, Y.: Characterization of aerosol hygroscopicity, mixing state, and CCN activity at
- a suburban site in the central North China Plain, Atmos. Chem. Phys., 18, 11,739-11,752,
- 587 https://doi.org/10.5194/acp-18-11739-2018, 2018.
- 588 Wang, Y., Li, Z., Zhang, R., Jin, X., Xu, W., Fan, X., Wu, H., Zhang, F., Sun, Y., Wang, Q., Cribb, M.,
- and Hu, D.: Distinct ultrafine- and accumulation-mode particle properties in clean and polluted urban
- 590 environments, Geophys. Res. Lett., 46, 10,918-10,925, https://doi.org/10.1029/2019GL084047, 2019.
- 591 Wang, Y., Wang, J., Li, Z., Jin, X., Sun, Y., Cribb, M., Ren, R., Lv, M., Wang, Q., Gao, Y., Hu, R.,





- 592 Shang, Y., and Gong, W.: Contrasting aerosol growth potential in the northern and central-southern
- 593 regions of the North China Plain: implications for combating regional pollution, Atmos. Environ.,
- 594 267, 118723, https://doi.org/10.1016/j.atmosenv.2021.118723, 2021.
- Wehner, B., Berghof, M., Cheng, Y. F., Achtert, P., Birmili, W., Nowak, A., Wiedensohler, A., Garland,
- 896 R. M., Pöschl, U., and Hu, M.: Mixing state of nonvolatile aerosol particle fractions and comparison
- with light absorption in the polluted Beijing region, J. Geophys. Res. Atmos., 114, 85-86, 2009.
- 598 Wu, Y., Wang, X., Tao, J., Huang, R., Tian, P., Cao, J., Zhang, L., Ho, K. F., Han, Z., and Zhang, R.:
- Size distribution and source of black carbon aerosol in urban Beijing during winter haze episodes,
- 600 Atmos. Chem. Phys., 17, 7965-7975, https://doi.org/10.5194/acp-17-7965-2017, 2017.
- 601 Wu, Z., Wang, Y., Tan, T., Zhu, Y., Li, M., Shang, D., Wang, H., Lu, K., Guo, S., Zeng, L., and Zhang,
- Y.: Aerosol liquid water driven by anthropogenic inorganic salts: implying its key role in haze
- formation over the North China Plain, Environ. Sci. Tech. Lett., 5, 160-166,
- 604 https://doi.org/10.1021/acs.estlett.8b00021, 2018.
- 605 Zhang, F., Wang, Y., Peng, J., Chen, L., Sun, Y., Duan, L., Ge, X., Li, Y., Zhao, J., Liu, C., Zhang, X.,
- Zhang, G., Pan, Y., Wang, Y., Zhang, A. L., Ji, Y., Wang, G., Hu, M., Molina, M. J., and Zhang, R.:
- An unexpected catalyst dominates formation and radiative forcing of regional haze, Proc. Natl. Acad.
- 608 Sci. U.S.A., 117, 3960, https://doi.org/10.1073/pnas.1919343117, 2020.
- 609 Zhang, S. L., Ma, N., Kecorius, S., Wang, P. C., Hu, M., Wang, Z. B., Größ, J., Wu, Z. J., and
- Wiedensohler, A.: Mixing state of atmospheric particles over the North China Plain, Atmos. Environ.,
- 611 125, Part A, 152-164, https://doi.org/10.1016/j.atmosenv.2015.10.053, 2016.
- 612 Zhang, Y., Zhang, Q., Cheng, Y., Su, H., Kecorius, S., Wang, Z., Wu, Z., Hu, M., Zhu, T., Wiedensohler,
- A., and He, K.: Measuring the morphology and density of internally mixed black carbon with SP2
- and VTDMA: new insight into the absorption enhancement of black carbon in the atmosphere, Atmos.
- Meas. Tech., 9, 1833-1843, https://doi.org/10.5194/amt-9-1833-2016, 2016.
- 616 Zhang, Y., Du, W., Wang, Y., Wang, Q., Wang, H., Zheng, H., Zhang, F., Shi, H., Bian, Y., Han, Y., Fu,
- P., Canonaco, F., Prévôt, A. S. H., Zhu, T., Wang, P., Li, Z., and Sun, Y.: Aerosol chemistry and
- particle growth events at an urban downwind site in North China Plain, Atmos. Chem. Phys., 18,
- 619 14,637-14,651, https://doi.org/10.5194/acp-18-14637-2018, 2018.
- Edou, C., Zhang, H., Zhao, S., and Li, J.: Simulated effects of internal mixing of anthropogenic aerosols
- on the aerosol-radiation interaction and global temperature, Int. J. Climatol., 37, 972-986, 2017.