Atmos. Chem. Phys. Discuss., https://doi.org/10.5194/acp-2018-800 Manuscript under review for journal Atmos. Chem. Phys.

Discussion started: 31 August 2018 © Author(s) 2018. CC BY 4.0 License.





Characterization of black carbon-containing fine particles 1 in Beijing during wintertime 2 Junfeng Wang<sup>1</sup>, Dantong Liu<sup>2</sup>, Xinlei Ge<sup>1\*</sup>, Yangzhou Wu<sup>1</sup>, Fuzhen Shen<sup>1</sup>, Mindong Chen<sup>1</sup>, Jian 3 Zhao<sup>3,4</sup>, Conghui Xie<sup>3,4</sup>, Qingqing Wang<sup>3</sup>, Weiqi Xu<sup>3,4</sup>, Jie Zhang<sup>5</sup>, Jianlin Hu<sup>1</sup>, James Allan<sup>2,6</sup>, 4 Rutambhara Joshi<sup>2</sup>, Pingqing Fu<sup>3</sup>, Hugh Coe<sup>2</sup> and Yele Sun<sup>3,4</sup> 5 <sup>1</sup>Jiangsu Key Laboratory of Atmospheric Environment Monitoring and Pollution Control, School of 6 Environmental Science and Engineering, Nanjing University of Information Science and Technology, 7 Nanjing 210044, China 8 <sup>2</sup>School of Earth and Environmental Sciences, University of Manchester, M13 9PL, Manchester, UK 9 10 <sup>3</sup>State Key Laboratory of Atmospheric Boundary Layer Physics and Atmospheric Chemistry, Institute of Atmospheric Physics, Chinese Academy of Sciences, Beijing 100029, China 11 12 <sup>4</sup>University of Chinese Academy of Sciences, Beijing 100049, China <sup>5</sup>Atmospheric Sciences Research Center, University at Albany, State University of New York, NY, 13 12203, USA 14 <sup>6</sup>National Centre for Atmospheric Science, University of Manchester, M13 9PL, Manchester, UK 15 16 \*Corresponding author, Email: caxinra@163.com 17 18 Phone: +86-25-58731394 19 20 21 22 23 24

Manuscript under review for journal Atmos. Chem. Phys.

Discussion started: 31 August 2018 © Author(s) 2018. CC BY 4.0 License.



25

48



### Abstract

Refractory black carbon (BC) is a product from incomplete combustion of fossil fuel, biomass and 26 biofuel, etc. By mixing with other species, BC can play significant roles in climate change, visibility 27 impairment and human health. Such BC-containing particles in very densely-populated megacities, 28 like Beijing, may have specific sources and properties, that are very important to the haze formation 29 and air quality. In this work, we characterized exclusively the BC-containing particles only in urban 30 Beijing, by using a laser-only Aerodyne soot particle aerosol mass spectrometer (SP-AMS), as a part 31 of the Air Pollution and Human Health (APHH) 2016 winter campaign. The average mass ratio of 32 coating-to-BC ( $R_{\rm BC}$ ) was found to be ~5.0, much smaller than those of highly aged BC, indicating 33 dominant contributions from primary emissions. Positive matrix factorization indeed shows the 34 dominance of fossil fuel and biomass burning organics. Yet secondary species, including both sulfate, 35 nitrate and oxygenated organic aerosol (OA) species, could have significant impacts on the properties 36 of BC-containing particles, especially for ones with larger BC core sizes and thicker coatings. Analyses 37 38 of the sources and diurnal cycles of organic coating reveal significant afternoon photochemical production of secondary OA (SOA), as well as the nighttime production of a portion of highly 39 oxygenated OA. Besides SOA, photochemical production of nitrate, not sulfate, was very important. 40 41 Further investigations on BC-containing particles at different periods show that, on average, more 42 polluted periods would have more contributions from secondary species, and more thickly coated BC 43 tended to associate with more secondary species, indicating the important role of chemical aging to the air pollution in urban Beijing during wintertime. However, for individual pollution events, 44 aqueous-phase production of sulfate, nitrate and SOA might aggravate the pollution obviously under 45 high relative humidity conditions, while sometimes local primary emissions (coal and biomass burning) 46 47 could lead to serious and extremely polluted event too.

Manuscript under review for journal Atmos. Chem. Phys.

Discussion started: 31 August 2018 © Author(s) 2018. CC BY 4.0 License.



49



### 1. Introduction

Black carbon (BC) is generated from incomplete combustion of carbon-based fuels (Ramanathan 50 and Carmichael, 2008), and can exert significant impacts on global and regional climate, planetary 51 boundary layer height (PBLH), air quality and human health, etc. (Lee et al., 2017; Bond et al., 52 2013; Ding et al., 2016). BC can strongly absorb solar radiation and warm up the atmosphere directly. 53 By internally or externally mix with non-BC materials (coatings, including co-emitted primary 54 organics/inorganics and secondary materials that associate with BC) (Chen et al., 2016a; Lee et al., 55 2017; Wang et al., 2017a), the properties and morphologies of BC might be altered greatly (Liu et al., 56 2013; Liu et al., 2017; Liu et al., 2015; Cappa et al., 2012; Peng et al., 2016). Thick coating can increase 57 the mass absorption cross section of BC, thus enhance the light absorption of BC core via "lensing 58 effect" (Jacobson, 2011; Liu et al., 2015; Pokhrel et al., 2017). However, coating thickness of BC-59 containing particles significantly depends on their sources/chemical composition and aging processes, 60 thus there are great uncertainties on light absorption enhancement  $(E_{abs})$  of BC as well as its global 61 62 radiative forcing (Cappa et al., 2012; Liu et al., 2017; Cui et al., 2016; Liu et al., 2015). For instance, the mass ratio of coatings to BC core (R<sub>BC</sub>, an analog of coating thickness) from biomass burning is usually 63 greater than 3 (Liu et al., 2017) and can be larger than 10 in remote sites (Wang et al., 2017a). Normally, 64 65 when  $R_{\rm BC}$  is less than 1.5, it is probably from traffic sources, whereas secondary organic aerosol (SOA) 66 dominated BC-containing particles is usually with a  $R_{\rm BC}$  greater than 4 (Lee et al., 2017). Moreover, 67 the coating species can modify the hygroscopicity of BC-containing particles (Liu et al., 2013) when 68 associated with hydrophilic materials, and some of them can serve as cloud condensation nuclei (CCN), therefore alter the albedo and precipitation of clouds indirectly (Dusek et al., 2010; Dusek et al., 2006). 69 In the past decades, a number of field studies on BC have been conducted in the winter of Beijing, 70 71 and mainly focused on BC mass loadings, mixing states, optical properties, human health impacts and sources (coal combustion, biomass burning and vehicles, etc.) (Wu et al., 2017; Cheng et al., 2017; Ji 72 et al., 2017; Wang et al., 2017b; Wu et al., 2016; Chen et al., 2016b; Meng et al., 2016; Wang et al., 73 2016b; Liu et al., 2016; Yang et al., 2014; Schleicher et al., 2013a; Schleicher et al., 2013b; Song et al., 74 2013; Zhang et al., 2017). There were real-time studies on BC, and on the chemical characteristics of 75 total fine particles (including particles with and without BC) in Beijing. However, to the best of our 76 knowledge, no study was conducted in real-time to characterize exclusively only BC-containing 77 particles in Beijing despite the important effects of coating materials on BC properties aforementioned. 78

Manuscript under review for journal Atmos. Chem. Phys.

Discussion started: 31 August 2018 © Author(s) 2018. CC BY 4.0 License.





79 Currently, a few studies have explored BC-containing particles in other locations, e.g., Toronto (Willis et al., 2016; Lee et al., 2015), California (Lee et al., 2017; Massoli et al., 2015; Cappa et al., 2012), 80 London (Liu et al., 2015) and Tibet (Wang et al., 2017a) by using the Aerodyne soot-particle Aerosol 81 Mass Spectrometer (SP-AMS) (Onasch et al., 2012; Lee et al., 2015; Wang et al., 2016a; Ge et al., 82 2017b). The SP-AMS physically combines the 1064 nm laser vaporizer of single particle soot 83 photometer (SP2) into a high-resolution aerosol mass spectrometer (HR-AMS) (Onasch et al., 84 2012; Canagaratna et al., 2007). After removal of the AMS tungsten vaporizer and by operating the 85 instrument with the laser vaporizer only, refractory BC as well as its associated coating can be 86 87 evaporated since the 1064 nm laser can selectively heat the BC (Massoli et al., 2015). In other words, the laser-only SP-AMS can exclusively measure BC cores and the species coated on BC cores. This 88 unique technique allows us to explore in details the characteristics of BC-coating species with no 89 perturbations from other co-existing non-BC containing particles in ambient air. 90

Beijing, as the most reprehensive megacity with a large population in developing countries, the BC-containing particles may have specific source profiles and physiochemical properties, therefore elucidation of its characteristics is important to understand the haze formation and improve air quality in such regions. In this work, we report for the first time the real-time measurement results on the chemical composition, mass loading, size distribution, and sources/processes of the BC-containing particles during wintertime of 2016 in urban Beijing by using the laser-only SP-AMS. Results regarding mixing states and optical properties are presented in other publications in this special issue.

98 99

100101

102

103

104105

106

107

108

91 92

93 94

95

96

97

# 2. Experiments

# 2.1 Sampling site and instrumentation

As a part of the UK-CHINA Air Pollution & Human Health (APHH) winter campaign, we conducted measurements at the Tower Division of Institute of Atmospheric Physics (IAP), Chinese Academy of Science (39°58′N, 116°22′E) in Beijing (Figure S1 in the supplement), from 15 November to 13 December of 2016. The site was surrounded by residential infrastructures and a freeway in the east (360m).

The SP-AMS was deployed on the rooftop of Herong Building (~8m above the ground), with a PM<sub>2.5</sub> cyclone (Model URG-2000-30EN) and a diffusion dryer in front of the inlet. The single particle soot photometer (SP2, Droplet Measurement Technology, Inc., Boulder, CO, USA) was operated

Manuscript under review for journal Atmos. Chem. Phys.

Discussion started: 31 August 2018 © Author(s) 2018. CC BY 4.0 License.



109

110

111

112

113

114

115

116

117

118

119

120

121122

123

124125

126

127

128

129

130131

132

133134

135

136

137

138



simultaneously nearby inside another container (~20 m away) on the ground. The SP2 incandescence signal was calibrated for BC mass by using Aquadag® black carbon standard (Aqueous Deflocculated Acheson Graphite, Acheson Inc., USA) (Laborde et al., 2012). For the SP-AMS, since the filament that ejects electrons can still heat the tungsten vaporizer up to ~200 °C (Willis et al., 2014) even it is turned off, the tungsten vaporizer was thus physically removed to make sure only BC and its associates were vaporized by the laser, and to eliminate influences from species uncoated on the BC cores.

The tuning and calibration procedures of the SP-AMS followed the procedures described previously (Lee et al., 2015; Willis et al., 2016; Massoli et al., 2015; Wang et al., 2017a). During the campaign, the SP-AMS was run with a 10-minutes cycle: one W mode with high chemical resolution (2.5 min) and two mass sensitive V modes including one with particle time of flight (PToF) mode (2.5 min) and another one (5 min) with the measured m/z up to 2000 to investigate fullerene-like carbon clusters (Wang et al., 2016a). The filtered air measurement was performed for a day to determine the detection limits (DLs) of various aerosol species and to adjust the fragmentation table. The ionization efficiency (IE) and relative ionization efficiency (RIE) of sulfate and nitrate were calibrated by using pure ammonium nitrate and ammonium sulfate according to Jayne et al. (2000), respectively. RIE of BC was calibrated by using Regal Black (RB, REGAL 400R pigment black, Cabot Corp.) (Onasch et al., 2012), and the average ratio of C<sub>1</sub><sup>+</sup> to C<sub>3</sub><sup>+</sup> was determined to be 0.53 to minimize the influence of C<sub>1</sub><sup>+</sup> from non-refractory organics. However, it should be aware that laser-only SP-AMS cannot vaporize ammonium nitrate/sulfate if they do not coat on BC, thus the IE and RIE calibrations were done before removal of the tungsten vaporizer and the values were assumed to be unchanged after the tungsten heater's removal (Willis et al., 2016). Note the RIE of BC was calibrated before the campaign and was repeated in the middle and end of the campaign. RIEs of nitrate, ammonium, sulfate and BC were determined to be 1.1, 3.82, 0.82, and 0.17, respectively. The default value of 1.4 was used as RIE of organics (Canagaratna et al., 2007). Polystyrene latex (PSL) spheres (100-700 nm) (Duke Scientific Corp., Palo Alto, CA) were used to calibrate the size before the campaign (Canagaratna et al., 2007).

# 2.3 Data Analysis

Standard AMS data analysis software (Squirrel and Pika) based on Igor Pro 6.37 (Wavemetrixs, Lake Oswego, OR, USA) were used to obtain the concentrations, mass spectra and size distributions of BC and its coating species. All data were calculated based on high-resolution fitting results. Due to different vaporization schemes between the SP-AMS and HR -AMS, mass spectra from these two

Manuscript under review for journal Atmos. Chem. Phys.

Discussion started: 31 August 2018 © Author(s) 2018. CC BY 4.0 License.





139 instruments even for the same population of particles are not entirely the same. Laser-only SP-AMS can result in overall less fragmentation, therefore the mass profile may contain more large m/z140 fragments and less small m/z fragments compared with that from HR-AMS (Massoli et al., 2015). 141 142 Therefore, here the elemental ratios of organics, i.e., oxygen-to-carbon, hydrogen-to-carbon and nitrogen-to-carbon ratios (O/C, H/C and N/C) were determined by the Aiken approach first (Aiken et 143 al., 2008), and then O/C and H/C were corrected by using factors of 0.83 and 1.16, respectively 144 (Canagaratna et al., 2015). 145 Source apportionment for organics coated on BC was conducted by using Positive matrix 146 factorization (PMF) (Paatero and Tapper, 1994) Evaluation Tool written in Igor (Ulbrich et al., 2009). 147 In this study, high-resolution mass spectra (HR-MS) of organic (including BC) and inorganic species 148 were combined together to perform the PMF analyses (Sun et al., 2012; Wang et al., 2017a; Wang et al., 149 2018). It should be noticed that, only fragment ions from polycyclic aromatic hydrocarbons (PAHs) 150 were included for m/z range of ~150 to ~250 in the PMF analysis because of the limited mass resolution 151 152 of SP-AMS. All PMF solutions were evaluated following the standard instruction (Zhang et al., 2011). Finally, four types of organic aerosol (OA) associated with BC were determined eventually, including 153 154 a fossil fuel combustion OA (FFOA), a biomass burning OA (BBOA) and two oxygenated OA (OOA1 155 and OOA2). 156 Supporting data such as meteorological parameters including relative humidity (RH), wind speed 157 (WS), wind direction (WD) and temperature (T), as well as concentrations of gaseous species such as 158 O<sub>3</sub>, SO<sub>2</sub>, NO, NO<sub>2</sub>, NO<sub>x</sub>, NO<sub>y</sub>, NO<sub>z</sub>, and CO were measured in parallel simultaneously. All data reported here were at local time (Beijing Time, UTC+8). 159

160161

162

163

164

165

166

167

168

# 3. Results and discussions

### 3.1 Overview of BC-containing aerosol characteristics

Figs. 1 and 2 show the temporal variations of meteorology parameters, mass loadings of gaseous pollutants (CO, NO<sub>x</sub>, SO<sub>2</sub> and O<sub>3</sub>), BC and its associated coating components (sulfate, nitrate, ammonium, chloride, total OA and the four PMF-resolved OA factors). The campaign-averaged composition of BC-containing particles and mass contributions of the four OA factors to total OA were also displayed in Fig. 2. Overall, wind directions and speeds had close associations with the overall mass loadings of BC-containing particles. The pollution periods (characterized by concentrations of

Manuscript under review for journal Atmos. Chem. Phys.

Discussion started: 31 August 2018 © Author(s) 2018. CC BY 4.0 License.





BC-containing particles above 10 µg m<sup>-3</sup>) were accompanied by low wind speeds (<4 m s<sup>-1</sup>) and in a relatively large part from southern air masses since Beijing is at the foot of the mountains which facilitate the accumulation of pollutants from southern North China Plain (NCP). The clean periods (characterized by the concentrations of BC-containing particles below 10 µg m<sup>-3</sup>) were mainly under the control of strong winds (>4 m s<sup>-1</sup>) from the northwest. During the campaign, the mass loadings of BC cores and BC-containing particles ranged from 0.11 ~26.54 µg m<sup>-3</sup> and 0.71~174.40 µg m<sup>-3</sup>, with an average of 4.9 µg m<sup>-3</sup> and 29.4 µg m<sup>-3</sup>, respectively. We also compared BC concentrations determined by the SP-AMS with those from SP2, and they correlated quite well with each other ( $r^2$  of 0.93; Fig. S3), indicating the quantification of BC by the SP-AMS is reliable. 

The coating species occupied on average about 83.4% of the mass of BC-containing particles, indicating BC was generally thickly coated throughout the whole campaign, with an average mass ratio of coatings to BC ( $R_{BC}$ ) of ~5. Organic aerosol (OA) was the most abundant coating component, taking up to 59.4% of the total mass, followed by nitrate, sulfate, ammonium and chloride (8.8%, 6.5%, 4.7% and 4.0%, respectively). OA correlated quite well with BC ( $r^2$  of 0.97), suggesting that many OA species were co-emitted and mixed with BC, and indeed, primary OA (POA=FFOA+BBOA) was found to dominate the OA mass (66.3%=43.9%+22.4%). Chloride (Cl¹) had a great correlation with BC ( $r^2$  of 0.94), suggesting it was mainly associated with primary emissions, for example, gasoline, diesel and coal combustion during wintertime in urban Beijing. Sulfate and nitrate are typically secondarily formed, therefore their correlations with BC were relatively weak ( $r^2$  of 0.64 for SO<sub>4</sub><sup>2-</sup> vs. BC, and 0.60 for NO<sub>3</sub><sup>-</sup> vs. BC). Their properties are discussed in more details in the following sections.

# 3.2 Chemically-resolved size distributions of BC-containing particles

Fig. 3a shows the campaign-averaged mass-based size distributions of major BC-coating species, including organics (BC-Org), sulfate (BC-Sulfate), nitrate (BC-Nitrate), chloride (BC-Chl) and *BC* core itself. It should be noticed that the size distribution of BC was scaled from that of m/z 24 (C<sub>2</sub><sup>+</sup>), as other major carbon cluster ions might be significantly affected by other ions, for example, C<sub>1</sub><sup>+</sup> at m/z 12 can be influenced by fragments from non-BC organics, C<sub>3</sub><sup>+</sup> at m/z 36 by HCl<sup>+</sup>, C<sub>4</sub><sup>+</sup> at m/z 48 by SO<sup>+</sup>, and C<sub>5</sub><sup>+</sup> at m/z 60 by C<sub>2</sub>H<sub>4</sub>O<sub>2</sub><sup>+</sup> etc. Similarly, the size distribution of BC-Chl was scaled from Cl<sup>+</sup> signal at m/z 35. As shown in Fig. 3a, on average, size distributions of BC-Sulfate, BC-Nitrate and BC-Org displayed a similar pattern with a major peak at ~550 nm (vacuum aerodynamic diameter,  $D_{va}$ ),

Manuscript under review for journal Atmos. Chem. Phys.

Discussion started: 31 August 2018 © Author(s) 2018. CC BY 4.0 License.





suggesting that they were relatively well internally mixed. However, the BC presented a remarkably different pattern with a much broader distribution and smaller peak sizes than its coating species, and in particular, relatively small particles tended to have thin coatings.

Figs. 3b-f further present image plots of size distributions of the major aerosol components as a function of  $R_{\rm BC}$  (as a surrogate for coating thickness). Different from the average data shown in Fig. 3a, the coating species can be roughly classified into two modes separated by  $R_{\rm BC}$  of ~4.5. Most sulfate and nitrate concentrated at  $R_{\rm BC}$ >4.5 (Figs. 3b and 3c): Sulfate peaked in a narrow  $R_{\rm BC}$  range of 5.5~6.5, while significant nitrate mass could distribute across a wider  $R_{\rm BC}$  range (even to  $R_{\rm BC}$  of ~8). Only organics and chloride had a significant portion of mass distributed on relatively thinly coated BC-containing particles at  $R_{\rm BC}$ <4.5 (Figs. 3e and 3f). Specifically, they both showed a sub-mode locating in the regime with  $R_{\rm BC}$  of ~3.5-4.5 and  $D_{\rm va}$  of ~200-700nm. These sub-modes suggest that organics or chloride are partially from primary sources as freshly emitted BC are more likely thinly coated. This is consistent with that organics included species from fossil fuel and biomass burning combustion revealed by the PMF analysis. Similarly, coal burning might contribute to chloride during wintertime in Beijing (Sun et al., 2016). As for sulfate and nitrate, since they are predominantly secondary species, they would coat on BC cores due to chemical aging therefore mostly distributed at higher  $R_{\rm BC}$ .

#### 3.3 Sources of organic coating species

The high-resolution mass spectra (HRMS) of different factors of the organic coating resolved from PMF analyses, their relative contributions and diurnal cycles of temporal variations relative to BC are shown in Fig. 4. Fig. 4a illustrates the mass profile of the fossil fuel combustion OA with BC carbon clusters (FFOA + BC). This factor had a low O/C ratio of 0.16. In this work, this factor might include emissions from both traffic and coal combustion, as it contained a series of significant PAHs ion fragments in the mass spectrum (PAHs fragments are negligible in other factors) indicative of coal burning (Sun et al., 2014;Sun et al., 2016), and presented a good correlation with  $C_4H_9^+$  ( $r^2$  of 0.72) which is a AMS tracer ion of vehicle emissions (Zhang et al., 2005). Temporal variations of FFOA also correlated well with  $C_9H_7^+$  (m/z 115,  $r^2$  of 0.92) and  $Cl^-$  ( $r^2$  of 0.60), which have been proposed as possible coal combustion tracer species (Yan et al., 2018;Sun et al., 2014). The FFOA/BC (Fig. 4f) appeared to be higher during nighttime than that during daytime. Note the diurnal pattern of BC itself (Fig. 5c) was similar as that of FFOA/BC. The diurnal variations of BC might be influenced by both

Manuscript under review for journal Atmos. Chem. Phys.

Discussion started: 31 August 2018 © Author(s) 2018. CC BY 4.0 License.



258



229 fossil fuel combustion activities and relatively low PBLH during nighttime. The fossil fuel combustion included coal burning and vehicle emissions (gasoline cars, and the heavy-duty diesel vehicles that are 230 only allowed to enter the city during later night). The mass ratios of different factors to BC shall have 231 232 less influences from PBLH, therefore high levels of FFOA/BC strongly indicate that co-emitted organic species with BC from fossil fuel combustion were enhanced during nighttime. 233 Figure 4b shows the mass spectrum of BBOA and related BC clusters. One feature of this factor 234 is that it had relatively high fractional contributions of C<sub>2</sub>H<sub>4</sub>O<sub>2</sub><sup>+</sup> (1.47% of total) and C<sub>3</sub>H<sub>5</sub>O<sub>2</sub><sup>+</sup> (0.95%), 235 which are often regarded as AMS marker ions from biomass burning emitted levoglucosan (Cubison 236 et al., 2011; Mohr et al., 2009). Note the FFOA also contained appreciable C<sub>2</sub>H<sub>4</sub>O<sub>2</sub><sup>+</sup> and C<sub>3</sub>H<sub>5</sub>O<sub>2</sub><sup>+</sup> 237 signals, partially due to that coal burning (such as lignite) can emit some levoglucosan as well (Yan et 238 al., 2018). Nevertheless, mass fractions of C<sub>2</sub>H<sub>4</sub>O<sub>2</sub><sup>+</sup> and C<sub>3</sub>H<sub>5</sub>O<sub>2</sub><sup>+</sup> in FFOA were less than those in 239 BBOA, and they correlated much better with BBOA than those with FFOA (for examples,  $r^2$  of 0.90 240 for BBOA vs. C<sub>2</sub>H<sub>4</sub>O<sub>2</sub><sup>+</sup>, and 0.72 for FFOA vs. C<sub>2</sub>H<sub>4</sub>O<sub>2</sub><sup>+</sup>). The BBOA correlated very well with another 241 biomass burning tracer -  $K^+$  ( $r^2$  of 0.90). In addition, BBOA had negligible PAHs ion fragments while 242 the FFOA contained remarkably high PAHs signals. Such characteristics are generally in agreement 243 244 with previous AMS findings in the same location during wintertime in Beijing (Sun et al., 2016). For these reasons, the second factor was identified as BBOA. The diurnal pattern of BBOA/BC reached 245 246 minimum during afternoon and was overall high during nighttime, similar as FFOA/BC, indicating the 247 nighttime enhancement of BB-related organics emissions in wintertime Beijing. 248 Besides the two POA factors, we also identified two secondary OA factors (OOA1 and OOA2), whose O/C ratios were 0.45 and 0.28, respectively. OOA1 was the most oxidized OA factor that had a 249 higher CO<sub>2</sub>+/C<sub>2</sub>H<sub>3</sub>O+ ratio than that of OOA2. The correlation between OOA1 and sulfate was better 250 than it with nitrate ( $r^2$  of 0.99 vs. 0.86). As a comparison, the less oxygenated OOA2 correlated better 251 with nitrate than it with sulfate ( $r^2$  of 0.59 vs. 0.34). These characteristics are consistent with previous 252 AMS-PMF results (Zhang et al., 2011). Opposite to the diurnal cycles of FFOA and BBOA, the 253 OOA2/BC ratio arose significantly from early morning and peaked in the afternoon (~3pm). The 254 diurnal pattern of OOA1/BC presented a similar peak at ~3pm. This result demonstrates a clear 255 evidence and important role of photochemical reactions to the formation of secondary organic species. 256 However, the precursors leading to the formations of OOA1 and OOA2 remain to be elucidated. 257

Interestingly, for OOA1/BC, in addition to the peak during afternoon, the ratio increased during early

Manuscript under review for journal Atmos. Chem. Phys.

Discussion started: 31 August 2018 © Author(s) 2018. CC BY 4.0 License.





evening and remained at high levels until early morning. This result indicates that nighttime aqueous-phase processing (high levels of RH during nighttime shown in Fig. 5a) can also contribute to OOA1 production. As such behavior was not observed for OOA2/BC, it agrees with previous field and laboratory findings that aqueous-phase reactions tend to produce more highly oxygenated species (Ervens et al., 2011;Ge et al., 2012;Herrmann et al., 2015;Xu et al., 2017).

Overall, the mass fractions of BC cores that were associated with fossil fuel combustion, biomass burning, less and more oxygenated secondary processes were 32.7%, 31.8%, 18,7% and 16.9%, respectively (Fig. 4e). The BC was predominantly coated by primary species.

# 3.4. Diurnal patterns of BC and coating species

Fig. 5 presents the diurnal cycles of meteorological parameters (T, RH, WS and WD), BC concentrations and *R*<sub>BC</sub>, mass ratios of major species to BC, gaseous species (CO, SO<sub>2</sub> and NO<sub>x</sub>), O/C and OS<sub>c</sub> (oxidation state, defined as 2\*O/C-H/C)(Kroll et al., 2011). Note BC did not present a peak at 8:00 am, yet *R*<sub>BC</sub>, Org/BC, SO<sub>4</sub><sup>2-</sup>/BC, NO<sub>3</sub>-/BC and Cl<sup>-</sup>/BC were all low at ~8:00 am. This was likely attributed to increase of the mass fractions of fresh and barely coated *BC*-containing particles (rather than the increase of absolute concentrations of fresh BC-containing particles) emitted during morning rush hours from traffic emissions, etc. This was consistent with the decreases of O/C and OS<sub>c</sub> and increases of CO and NO<sub>2</sub> at 8:00 am of the day. On the contrary, the *R*<sub>BC</sub> drop at ~4:00 pm was unlikely due to influences of afternoon rush hours, as there were no increases of CO, NO<sub>2</sub>, and both O/C and OS<sub>c</sub> were at high levels. In fact, the 4:00pm *R*<sub>BC</sub> drop was mainly caused by the large decrease of organics coating concentration - mainly fossil fuel and biomass burning OA (Fig. 4f).

The diurnal variation of NO<sub>3</sub>-/BC peaked at ~3-4 pm, consistent with the variation of T, and similar as those in the previous reports during wintertime in Beijing (Ge et al., 2017a;Sun et al., 2016), reflecting the dominated contribution of photochemical formation of nitrate.  $SO_4^{2-}/BC$  showed a relatively small afternoon increase, indicating partial sulfate was produced from photochemical activities; it also presented a nighttime enhancement, similar as OOA1/BC, suggesting the sulfate formation in aqueous-phase, consistent with the nighttime increase of RH and decrease of temperature (Fig. 5a). Due to increases of FFOA/BC, BBOA/BC and OOA1/BC (the portion likely from aqueous-phase production), Org/BC remained at high levels during nighttime. All these increases added together, leading to the high  $R_{BC}$  during nighttime. In addition, Cl<sup>-</sup>/BC varied generally similar to those of

Manuscript under review for journal Atmos. Chem. Phys.

Discussion started: 31 August 2018 © Author(s) 2018. CC BY 4.0 License.





FFOA/BC and BBOA/BC, again indicating its strong association with primary emissions.

### 3.5 Characteristics of coating species during different periods

# 3.5.1 Coating compositions at clean and pollution periods

Fig. 6 shows the variations of BC-coating compositions as a function of coating thickness during clean (CP) and pollution periods (PP) (separated by the concentration of 10 μg/m³), respectively. Contrasting difference of the coating composition during these two cases was observed: primary OA (especially FFOA) appeared to be the most abundant component during CP while mass contributions of secondary organic and inorganic species were remarkably high during PP (Figs. 6a and b), and the average *R*<sub>BC</sub> during PP (~5.1) was also higher than that during CP (~4.5) (Fig. 6f). These results again reinforce the importance of secondarily formed species to the heavy haze pollution in urban Beijing (Huang et al., 2014). Furthermore, the BC coating composition as well as OS<sub>c</sub> during CP were both relatively stable against *R*<sub>BC</sub> (Fig. 6c). On the contrary, during PP, with the increase of *R*<sub>BC</sub>, the mass fractions of secondary species (OOA1, nitrate and sulfate) increased clearly, especially at *R*<sub>BC</sub>>5; consistently, OS<sub>c</sub> of organic coating increased from ~-0.85 to >-0.70. Such behavior again highlights the contribution of chemical aging process to the heavy haze pollution.

Relative to other observations (Wang et al., 2017a;Massoli et al., 2015;Cappa et al., 2012), the levels of  $R_{BC}$  during both CP and PP are much smaller than those for highly aged BC, which might have  $R_{BC}$ >10. This can be expected for urban aerosols. On the other hand, the  $R_{BC}$  levels here are also generally higher than those found for the BC-containing particles in Los Angeles where the average  $R_{BC}$  was typically smaller than 4 due to predominant influence of vehicle emissions (Lee et al., 2017). Regarding the variations of coating composition vs.  $R_{BC}$ , the behavior during PP is in fact consistent with a few previous field measurement results in American or European urban locations (Massoli et al., 2015;Liu et al., 2017;Lee et al., 2017;Cappa et al., 2012;Collier et al., 2018), indicating a general behavior for BC-containing particles in urban area that more aged BC tends to have thicker coating. Yet this property can be altered if significant POA emissions exist, such as the case during CP in this work, and a case with heavy BBOA influences observed in Tibet Plateau (Wang et al., 2017a).

### 3.5.2 Coating compositions at two different episodes

Although we demonstrated in Section 3.5.1, the heavy pollution of BC-containing particles was

Manuscript under review for journal Atmos. Chem. Phys.

Discussion started: 31 August 2018 © Author(s) 2018. CC BY 4.0 License.





on average associated with more secondary species, the underlying governing factors of individual pollution events might vary from each other. Here we investigated the characteristics of BC-containing particles in two most polluted episodes occurring during the campaign. The first episode (FE) was accompanied with relatively high RH (from 6:00 pm of 3 Dec. to 8:00 am of 4 Dec., 2016), while the second episode (SE) was dominated by primary emissions (from 0:00 am to 6:00 am of 11 Dec., 2016). The average mass loadings of BC cores and BC-containing particles were 18.1  $\mu$ g m<sup>-3</sup> and 123.1  $\mu$ g m<sup>-3</sup> during FE, 14.4  $\mu$ g m<sup>-3</sup> and 80.0  $\mu$ g m<sup>-3</sup> during SE, respectively - both were much higher than the campaign-averaged BC of 4.9  $\mu$ g m<sup>-3</sup> and BC-containing particles of 29.4  $\mu$ g m<sup>-3</sup>.

For FE, the average T and RH were ~4.2 °C and ~78%, respectively. The average T was close to the campaign-average value of 4.8°C, but the air was more humid than the campaign-average RH of

the campaign-average value of 4.8°C, but the air was more humid than the campaign-average RH of ~50%. Correspondingly, we observed clear increases of the mass contributions of sulfate from 6.5% to 10.3%, nitrate from 8.8% to 10.2%, OOA1 from 7.5% to 11.5% (Figs. 7a and 7c). Such enhancements were very likely linked with the aqueous-phase processing as this episode occurred during nighttime and was characterized with high RH conditions. During FE, nitrate and sulfate also correlated very well ( $r^2$  of 0.94; Fig. S4), therefore formation of nitrate would also relate with aqueous-phase processing in this episode. As a comparison, the mass fraction of photochemical-relevant OOA2 decreased significantly from campaign-average 13.3% to 9.8%. In addition, mass fraction of Cl<sup>-</sup> also increased from campaign-average 4.0% to 5.3%; meanwhile, we found that relative to the campaign-average values, the KCl<sup>+</sup>/BC ratio decreased 14%, the K<sub>3</sub>SO<sub>4</sub>+/BC ratio increased 28%, possibly indicating that the heterogeneous replacement reactions of coal-burning related Cl<sup>-</sup> by SO<sub>4</sub>-during FE (Fig. S4). Overall, due to mainly the aqueous-phase production of secondary coating components, comparing to campaign-average values, the average  $R_{BC}$  during FE became larger (5.5 vs. 5.0), the OA became more oxygenated (O/C of 0.18 vs. 0.15), and size distributions of OA, sulfate and nitrate all shifted to larger peak sizes (Fig. S5a).

On the other hand, for SE, even though it also occurred during nighttime, the average RH was significantly low (~47%), and it was overwhelmingly dominated by primary species (50.6% of FFOA, 15.2% of BBOA and 18% of BC). Secondary sulfate and nitrate only occupied 2.5% and 2.2% of the total mass of BC-containing particles. Nighttime aqueous-phase related OOA1 contribution was nearly negligible (only 0.8%), which in another way, manifests that nighttime efficient OOA1 production was strongly associated with high RH conditions. Due to the contribution of fresh primary emissions, the

Manuscript under review for journal Atmos. Chem. Phys.

Discussion started: 31 August 2018 © Author(s) 2018. CC BY 4.0 License.





coating OA was less oxygenated than that of campaign-averaged OA (O/C of 0.12 vs. 0.15), and the average  $R_{BC}$  during PE was consistently smaller (4.5 vs. 5.0). Mass spectrum of BC-Org (Fig. 7b) also contained significant PAHs fragments, in line with the large contribution from FFOA (mainly coal combustion). Average size distribution of OA during SE was broader and peaked in a smaller diameter (<500 nm  $D_{va}$ ) (Fig. S5b), in response to the dominance of POA. Occurrence of the highly polluted SE demonstrates that even though the pollutions of BC-containing particles in urban Beijing during winter are on average governed by secondary species, local primary emissions sometimes can lead to serious and short-term pollution events as well.

### 4. Conclusions

As part of the UK-China 2016 APHH winter campaign, for the first time, an Aerodyne SP-AMS was introduced to exclusively determine the chemical compositions of BC-containing particles in urban Beijing. We found the average concentrations of *BC* and its coating species were 4.9 and 24.5 µg m<sup>-3</sup>, namely the *R*<sub>BC</sub> (mass ratio of coating to *BC*) was ~5.0. The coating was dominated by organics (59.4% of total mass of BC-containing particles), followed by nitrate and sulfate (15.3% together). Size distribution data demonstrate that larger BC-containing particles tend to have thicker coating, more secondary species and more internally mixed coating components. PMF analyses further identified two POA factors related with fossil fuel and biomass burning, respectively, which dominated the total OA mass. Two SOA factors were also separated, and both of them were found to be mainly contributed by photochemical activities, besides a fraction of the highly oxidized OA factor could be produced by nighttime aqueous-phase reactions. In addition, significant photochemical formation of nitrate rather than sulfate was observed.

Comparisons of the coating compositions between clean and pollution periods shows the critically important role of chemical aging for the pollution of BC-containing particles in urban Beijing. We also found that in one case, aqueous-phase production might lead to serious pollution under high RH conditions, while in another case, fossil fuel combustion could cause extreme and short-term heavy pollution. Comparisons between the BC-containing particles and the total submicron aerosol particles during this campaign will be presented in details in near future.

### Acknowledgements

Manuscript under review for journal Atmos. Chem. Phys.

Discussion started: 31 August 2018 © Author(s) 2018. CC BY 4.0 License.





- 379 This work was supported by the National Key R&D program of China (2016YFC0203501), the
- 380 Natural Science Foundation of China (21777073, 91544220, 21577065, and 41571130034,), and the
- 381 International ST Cooperation Program of China (2014DFA90780), the UK Natural Environment
- 382 Research Council (grant ref. NE/N00695X/1).

383 384

#### References

- 385 Aiken, A. C., Decarlo, P. F., Kroll, J. H., Worsnop, D. R., Huffman, J. A., Docherty, K. S., Ulbrich, I. M., Mohr, C., Kimmel,
- J. R., Sueper, D., Sun, Y., Zhang, Q., Trimborn, A., Northway, M., Ziemann, P. J., Canagaratna, M. R., Onasch, T. B.,
- 387 Alfarra, M. R., Prevot, A. S. H., Dommen, J., Duplissy, J., Metzger, A., Baltensperger, U., and Jimenez, J. L.: O/C and
- OM/OC ratios of primary, secondary, and ambient organic aerosols with high-resolution time-of-flight aerosol mass
- 389 spectrometry, Environ. Sci. Tech., 42, 4478-4485, 2008.
- Bond, T. C., Doherty, S. J., Fahey, D. W., Forster, P. M., Berntsen, T., DeAngelo, B. J., Flanner, M. G., Ghan, S., Kärcher,
- B., Koch, D., Kinne, S., Kondo, Y., Quinn, P. K., Sarofim, M. C., Schultz, M. G., Schulz, M., Venkataraman, C.,
- Zhang, H., Zhang, S., Bellouin, N., Guttikunda, S. K., Hopke, P. K., Jacobson, M. Z., Kaiser, J. W., Klimont, Z.,
- Lohmann, U., Schwarz, J. P., Shindell, D., Storelvmo, T., Warren, S. G., and Zender, C. S.: Bounding the role of black
- carbon in the climate system: A scientific assessment, J. Geophy. Res.-Atmos., 118, 5380-5552, 2013.
- 395 Canagaratna, M. R., Jayne, J. T., Jimenez, J. L., Allan, J. D., Alfarra, M. R., Zhang, Q., Onasch, T. B., Drewnick, F., Coe,
- 396 H., Middlebrook, A., Delia, A., Williams, L. R., Trimborn, A. M., Northway, M. J., DeCarlo, P. F., Kolb, C. E.,
- Davidovits, P., and Worsnop, D. R.: Chemical and microphysical characterization of ambient aerosols with the
- aerodyne aerosol mass spectrometer, Mass Spectrom. Rev., 26, 185-222, 2007.
- 399 Canagaratna, M. R., Massoli, P., Browne, E. C., Franklin, J. P., Wilson, K. R., Onasch, T. B., Kirchstetter, T. W., Fortner,
- 400 E. C., Kolb, C. E., Jayne, J. T., Kroll, J. H., and Worsnop, D. R.: Chemical compositions of black carbon particle cores
- 401 and coatings via soot particle aerosol mass spectrometry with photoionization and electron ionization, J. Phys. Chem.
- 402 A, 119, 4589-4599, 2015.
- 403 Cappa, C. D., Onasch, T. B., Massoli, P., Worsnop, D. R., Bates, T. S., Cross, E. S., Davidovits, P., Hakala, J., Hayden, K.
- L., Jobson, B. T., Kolesar, K. R., Lack, D. A., Lerner, B. M., Li, S.-M., Mellon, D., Nuaaman, I., Olfert, J. S., Petäjä,
- T., Quinn, P. K., Song, C., Subramanian, R., Williams, E. J., and Zaveri, R. A.: Radiative absorption enhancements due to the mixing state of atmospheric black carbon, Science, 337, 1078-1081, 2012.
- Chen, C., Fan, X., Shaltout, T., Qiu, C., Ma, Y., Goldman, A., and Khalizov, A. F.: An unexpected restructuring of
- 408 combustion soot aggregates by subnanometer coatings of polycyclic aromatic hydrocarbons, Geophys. Res. Lett., 43,
- 409 11080-11088, 2016a.
- 410 Chen, Y., Schleicher, N., Fricker, M., Cen, K., Liu, X.-l., Kaminski, U., Yu, Y., Wu, X., and Norra, S.: Long-term variation
- 411 of black carbon and PM2.5 in Beijing, China with respect to meteorological conditions and governmental measures,
- 412 Environ. Pollut., 212, 269-278, 2016b.
- 413 Cheng, Y., He, K.-b., Engling, G., Weber, R., Liu, J., Du, Z.-y., and Dong, S.-p.: Brown and black carbon in Beijing aerosol:
- Implications for the effects of brown coating on light absorption by black carbon, Sci. Total. Environ., 599-600, 1047-
- 415 1055, 2017.
- 416 Collier, S., Williams, L. R., Onasch, T. B., Cappa, C. D., Zhang, X., Russell, L. M., Chen, C.-L., Sanchez, K. J., Worsnop,
- 417 D. R., and Zhang, Q.: Influence of emissions and aqueous processing on particles containing black carbon in a polluted
- 418 urban environment: insights from a soot particle-aerosol mass spectrometer, J. Geophys. Res.-Atmos., 123, 6648-
- 419 6666, 2018
- 420 Cubison, M. J., Ortega, A. M., Hayes, P. L., Farmer, D. K., Day, D., Lechner, M. J., Brune, W. H., Apel, E., Diskin, G. S.,

Manuscript under review for journal Atmos. Chem. Phys.





- 421 Fisher, J. A., Fuelberg, H. E., Hecobian, A., Knapp, D. J., Mikoviny, T., Riemer, D., Sachse, G. W., Sessions, W.,
- 422 Weber, R. J., Weinheimer, A. J., Wisthaler, A., and Jimenez, J. L.: Effects of aging on organic aerosol from open
- 423 biomass burning smoke in aircraft and laboratory studies, Atmos. Chem. Phys., 11, 12049-12064, 2011.
- 424 Cui, X., Wang, X., Yang, L., Chen, B., Chen, J., Andersson, A., and Gustafsson, Ö.: Radiative absorption enhancement 425 from coatings on black carbon aerosols, Sci. Total Environ., 551–552, 51-56, 2016.
- 426 Ding, A. J., Huang, X., Nie, W., Sun, J. N., Kerminen, V. M., Petäjä, T., Su, H., Cheng, Y. F., Yang, X. Q., Wang, M. H.,
- 427 Chi, X. G., Wang, J. P., Virkkula, A., Guo, W. D., Yuan, J., Wang, S. Y., Zhang, R. J., Wu, Y. F., Song, Y., Zhu, T.,
- 428 Zilitinkevich, S., Kulmala, M., and Fu, C. B.: Enhanced haze pollution by black carbon in megacities in China, 429 Geophys. Res. Lett., 43, 2873-2879, 2016.
- 430 Dusek, U., Reischl, G. P., and Hitzenberger, R.: CCN activation of pure and coated carbon black particles, Environ. Sci. 431 Tech., 40, 1223-1230, 2006.
- Dusek, U., Frank, G. P., Curtius, J., Drewnick, F., Schneider, J., Kurten, A., Rose, D., Andreae, M. O., Borrmann, S., and Poschl, U.: Enhanced organic mass fraction and decreased hygroscopicity of cloud condensation nuclei (CCN) during new particle formation events, Geophys. Res. Lett., 37 (3):174-180, 2010.
- Ervens, B., Turpin, B. J., and Weber, R. J.: Secondary organic aerosol formation in cloud droplets and aqueous particles (aqSOA): a review of laboratory, field and model studies, Atmos. Chem. Phys., 11, 22301-22383, 2011.
- 437 Ge, X., Zhang, Q., Sun, Y., Ruehl, C. R., and Setyan, A.: Effect of aqueous-phase processing on aerosol chemistry and size distributions in Fresno, California, during wintertime, Environ. Chem., 9, 221-235, 2012.
- Ge, X., He, Y., Sun, Y., Xu, J., Wang, J., Shen, Y., and Chen, M.: Characteristics and formation mechanisms of fine particulate nitrate in typical urban areas in china, Atmosphere, 8, 62, 2017a.
- Ge, X., Li, L., Chen, Y., Chen, H., Wu, D., Wang, J., Xie, X., Ge, S., Ye, Z., Xu, J., and Chen, M.: Aerosol characteristics
   and sources in Yangzhou, China resolved by offline aerosol mass spectrometry and other techniques, Environ. Pollut.,
   225, 74-85, 2017b.
- Herrmann, H., Schaefer, T., Tilgner, A., Styler, S. A., Weller, C., Teich, M., and Otto, T.: Tropospheric aqueous-phase chemistry: kinetics, mechanisms, and its coupling to a changing gas phase, Chem. Rev., 115, 4259, 2015.
- Huang, R.-J., Zhang, Y., Bozzetti, C., Ho, K.-F., Cao, J.-J., Han, Y., Daellenbach, K. R., Slowik, J. G., Platt, S. M., Canonaco,
- 447 F., Zotter, P., Wolf, R., Pieber, S. M., Bruns, E. A., Crippa, M., Ciarelli, G., Piazzalunga, A., Schwikowski, M.,
- Abbaszade, G., Schnelle-Kreis, J., Zimmermann, R., An, Z., Szidat, S., Baltensperger, U., Haddad, I. E., and Prévôt,
- A. S. H.: High secondary aerosol contribution to particulate pollution during haze events in China, Nature, 514, 218-450 222, 2014.
- Jacobson, M. Z.: Strong radiative heating due to the mixing state of black carbon in atmospheric aerosols. Nature, 409, 695–697, 2001.
- Jayne, J. T., Leard, D. C., Zhang, X., Davidovits, P., Smith, K. A., Kolb, C. E., and Worsnop, D. R.: Development of an
- 454 aerosol mass spectrometer for size and composition analysis of submicron particles, Aerosol Sci. Tech., 33, 49 70, 2000.
- 456 Ji, D., Li, L., Pang, B., Xue, P., Wang, L., Wu, Y., Zhang, H., and Wang, Y.: Characterization of black carbon in an urbanrural fringe area of Beijing, Environ. Pollut., 223, 524-534, 2017.
- 458 Kroll, J.H., Donahue, N.M., Jimenez, J.L., Kessler, S.H., Canagaratna, M.R., Wilson, K.R., Altieri, K.E., Mazzoleni, L.R.,
- Wozniak, A.S., Bluhm, H., Mysak, E.R., Smith, J.D., Kolb, C.E., Worsnop, D.R.: Carbon oxidation state as a metric for describing the chemistry of atmospheric organic aerosol. Nat. Chem. 3, 133-139, 2011.
- Laborde, M., Schnaiter, M., Linke, C., Saathoff, H., Naumann, K., Möhler, O., Berlenz, S., Wagner, U., Taylor, J., and Liu,
   D.: Single particle soot photometer intercomparison at the AIDA chamber, Atmos. Meas. Tech., 5, 3077-3097, 2012.
- 463 Lee, A. K. Y., Willis, M. D., Healy, R. M., Onasch, T. B., and Abbatt, J. P. D.: Mixing state of carbonaceous aerosol in an
- 464 urban environment: single particle characterization using the soot particle aerosol mass spectrometer (SP-AMS),

Manuscript under review for journal Atmos. Chem. Phys.





- 465 Atmos. Chem. Phys., 15, 1823-1841, 2015.
- 466 Lee, A. K. Y., Chen, C. L., Liu, J., Price, D. J., Betha, R., Russell, L. M., Zhang, X., and Cappa, C. D.: Formation of
- secondary organic aerosol coating on black carbon particles near vehicular emissions, Atmos. Chem. Phys., 2017, 1-20, 2017.
- 469 Liu, D., Allan, J., Whitehead, J., Young, D., Flynn, M., Coe, H., McFiggans, G., Fleming, Z. L., and Bandy, B.: Ambient
- black carbon particle hygroscopic properties controlled by mixing state and composition, Atmos. Chem. Phys., 13,
- 471 2015-2029, 2013.
- 472 Liu, D., Whitehead, J., Alfarra, M. R., Reyes-Villegas, E., Spracklen, D. V., Reddington, C. L., Kong, S., Williams, P. I.,
- Ting, Y.-C., Haslett, S., Taylor, J. W., Flynn, M. J., Morgan, W. T., McFiggans, G., Coe, H., and Allan, J. D.: Black-
- carbon absorption enhancement in the atmosphere determined by particle mixing state, Nat. Geosci., 10, 184-188, 2017.
- Liu, Q., Ma, T., Olson, M. R., Liu, Y., Zhang, T., Wu, Y., and Schauer, J. J.: Temporal variations of black carbon during haze and non-haze days in Beijing, Sci. Rep., 6, 33331, 2016.
- 478 Liu, S., Aiken, A. C., Gorkowski, K., Dubey, M. K., Cappa, C. D., Williams, L. R., Herndon, S. C., Massoli, P., Fortner, E.
- 479 C., Chhabra, P. S., Brooks, W. A., Onasch, T. B., Jayne, J. T., Worsnop, D. R., China, S., Sharma, N., Mazzoleni, C.,
- 480 Xu, L., Ng, N. L., Liu, D., Allan, J. D., Lee, J. D., Fleming, Z. L., Mohr, C., Zotter, P., Szidat, S., and Prevot, A. S. H.:
- Enhanced light absorption by mixed source black and brown carbon particles in UK winter, Nat. Commun., 6:8435, 2015.
- 483 Massoli, P., Onasch, T. B., Cappa, C. D., Nuamaan, I., Hakala, J., Hayden, K., Li, S.-M., Sueper, D. T., Bates, T. S., Quinn,
- 484 P. K., Jayne, J. T., and Worsnop, D. R.: Characterization of black carbon-containing particles from soot particle aerosol
- 485 mass spectrometer measurements on the R/V Atlantis during CalNex 2010, J. Geophys. Res.-Atmos., 120, 2014JD022834, 2015.
- Meng, J., Liu, J., Guo, S., Li, J., Li, Z., and Tao, S.: Trend and driving forces of Beijing's black carbon emissions from sectoral perspectives, J. Clean. Prod., 112, 1272-1281, 2016.
- 489 Mohr, C., Huffman, J. A., Cubison, M. J., Aiken, A. C., Docherty, K. S., Kimmel, J. R., Ulbrich, I. M., Hannigan, M., and
- 490 Jimenez, J. L.: Characterization of primary organic aerosol emissions from meat cooking, trash burning, and motor
- vehicles with high-resolution aerosol mass spectrometry and comparison with ambient and chamber observations,
- 492 Environ. Sci. Tech., 43, 2443-2449, 2009.
- Onasch, T. B., Trimborn, A., Fortner, E. C., Jayne, J. T., Kok, G. L., Williams, L. R., Davidovits, P., and Worsnop, D. R.:
- 494 Soot particle aerosol mass spectrometer: development, validation, and initial application, Aerosol Sci. Tech., 46, 804-495 817, 2012.
- 496 Paatero, P., and Tapper, U.: Positive matrix factorization: A non-negative factor model with optimal utilization of error
- 497 estimates of data values, Environmetrics, 5, 111-126, 1994.
- 498 Peng, J., Hu, M., Guo, S., Du, Z., Zheng, J., Shang, D., Levy, Z. M., Zeng, L., Shao, M., and Wu, Y. S.: Markedly enhanced
   499 absorption and direct radiative forcing of black carbon under polluted urban environments, P Natl. Acad. Sci. USA,
   500 113, 4266, 2016.
- 501 Pokhrel, R. P., Beamesderfer, E. R., Wagner, N. L., Langridge, J. M., Lack, D. A., Jayarathne, T., Stone, E. A., Stockwell,
- 502 C. E., Yokelson, R. J., and Murphy, S. M.: Relative importance of black carbon, brown carbon, and absorption enhancement from clear coatings in biomass burning emissions, Atmos. Chem. Phys., 17, 5063-5078, 2017.
- Ramanathan, V., and Carmichael, G.: Global and regional climate changes due to black carbon, Nat. Geosci, 1, 221-227, 2008.
- 506 Schleicher, N., Cen, K., and Norra, S.: Daily variations of black carbon and element concentrations of atmospheric particles
- 507 in the Beijing megacity Part 1: general temporal course and source identification, Chem Erde Geochem., 73, 51-60,
- 508 2013a.

Manuscript under review for journal Atmos. Chem. Phys.





- Schleicher, N., Norra, S., Fricker, M., Kaminski, U., Chen, Y., Chai, F., Wang, S., Yu, Y., and Cen, K.: Spatio-temporal
   variations of black carbon concentrations in the Megacity Beijing, Environ. Pollut., 182, 392-401, 2013b.
- Song, S., Wu, Y., Xu, J., Ohara, T., Hasegawa, S., Li, J., Yang, L., and Hao, J.: Black carbon at a roadside site in Beijing:
   Temporal variations and relationships with carbon monoxide and particle number size distribution, Atmos. Environ.,
   77, 213-221, 2013.
- Sun, Y., Jiang, Q., Wang, Z., Fu, P., Li, J., Yang, T., and Yin, Y.: Investigation of the sources and evolution processes of severe haze pollution in Beijing in January 2013, J Geophys. Res.-Atmos., 119, 4380-4398, 2014.
- Sun, Y., Du, W., Fu, P., Wang, Q., Li, J., Ge, X., Zhang, Q., Zhu, C., Ren, L., Xu, W., Zhao, J., Han, T., Worsnop, D. R.,
  and Wang, Z.: Primary and secondary aerosols in Beijing in winter: sources, variations and processes, Atmos. Chem.
  Phys., 16, 8309-8329, 2016.
- Sun, Y., Zhang, Q., Schwab, J. J., Yang, T., Ng, N. L., and Demerjian, K. L.: Factor analysis of combined organic and
   inorganic aerosol mass spectra from high resolution aerosol mass spectrometer measurements, Atmos. Chem. Phys.,
   12, 8537-8551, 2012.
- Ulbrich, I. M., Canagaratna, M. R., Zhang, Q., Worsnop, D. R., and Jimenez, J. L.: Interpretation of organic components from Positive Matrix Factorization of aerosol mass spectrometric data, Atmos. Chem. Phys., 9, 2891-2918, 2009.
- Wang, J., Onasch, T. B., Ge, X., Collier, S., Zhang, Q., Sun, Y., Yu, H., Chen, M., Prévôt, A. S. H., and Worsnop, D. R.:
  Observation of fullerene soot in eastern China, Environ. Sci. Tech. Lett., 3, 121-126, 2016a.
- Wang, J., Zhang, Q., Chen, M.-D., Collier, S., Zhou, S., Ge, X., Xu, J., Shi, J., Xie, C., Hu, J., Ge, S., Sun, Y., and Coe, H.:
  First chemical characterization of refractory black carbon aerosols and associated coatings over the Tibetan Plateau
  (4730 m a.s.l), Environ. Sci. Tech., 51 (24):14072, 2017a.
- Wang, J., Wu, Y., Ge, X., Shen, Y., Ge, S., Chen, M.: Characteristics and sources of ambient refractory black carbon aerosols:
   Insights from soot particle aerosol mass spectrometer. Atmos. Environ., 185, 147-152, 2018.
- Wang, Q., Huang, R.-J., Cao, J., Tie, X., Shen, Z., Zhao, S., Han, Y., Li, G., Li, Z., Ni, H., Zhou, Y., Wang, M., Chen, Y.,
   and Su, X.: Contribution of regional transport to the black carbon aerosol during winter haze period in Beijing, Atmos.
   Environ., 132, 11-18, 2016b.
- Wang, Y., de Foy, B., Schauer, J. J., Olson, M. R., Zhang, Y., Li, Z., and Zhang, Y.: Impacts of regional transport on black carbon in Huairou, Beijing, China, Environ. Pollut., 221, 75-84, 2017b.
- Willis, M. D., Lee, A. K. Y., Onasch, T. B., Fortner, E. C., Williams, L. R., Lambe, A. T., Worsnop, D. R., and Abbatt, J. P.
   D.: Collection efficiency of the Soot-Particle Aerosol Mass Spectrometer (SP-AMS) for internally mixed particulate black carbon, Atmos. Meas. Tech., 7, 5223-5249, 2014.
- Willis, M. D., Healy, R. M., Riemer, N., West, M., Wang, J. M., Jeong, C. H., Wenger, J. C., Evans, G. J., Abbatt, J. P. D.,
   and Lee, A. K. Y.: Quantification of black carbon mixing state from traffic: implications for aerosol optical properties,
   Atmos. Chem. Phys., 16, 4693-4706, 2016.
- Wu, Y., Zhang, R., Tian, P., Tao, J., Hsu, S. C., Yan, P., Wang, Q., Cao, J., Zhang, X., and Xia, X.: Effect of ambient humidity on the light absorption amplification of black carbon in Beijing during January 2013, Atmos Environ., 124, 217-223, 2016.
- Wu, Y., Wang, X., Tao, J., Huang, R., Tian, P., Cao, J., Zhang, L., Ho, K. F., Han, Z., and Zhang, R.: Size distribution and
   source of black carbon aerosol in urban Beijing during winter haze episodes, Atmos. Chem. Phys., 17, 7965-7975,
   2017.
- Xu, W., Han, T., Du, W., Wang, Q., Chen, C., Zhao, J., Zhang, Y., Li, J., Fu, P., Wang, Z., Worsnop, D. R., and Sun, Y.:
   Effects of aqueous-phase and photochemical processing on secondary organic aerosol formation and evolution in
   Beijing, China, Environ. Sci. Tech., 51, 762-770, 2017.
- Yan, C., Zheng, M., Sullivan, A. P., Shen, G., Chen, Y., Wang, S., Zhao, B., Cai, S., Desyaterik, Y., Li, X., Zhou, T.,
  Gustafsson, Ö., and Collett, J. L.: Residential coal combustion as a source of levoglucosan in China, Environ. Sci.

Manuscript under review for journal Atmos. Chem. Phys.





553	Tech., 52, 1665-1674, 2018.
554	Yang, T., Guilin, H., and Zhifang, X.: Atmospheric Black Carbon Deposit in Beijing and Zhangbei, China, Procedia Earth
555	and Planet. Sci., 10, 383-387, 2014.
556	Zhang, Q., Alfarra, M. R., Worsnop, D. R., Allan, J. D., Coe, H., Canagaratna, M. R., and Jimenez, J. L.: Deconvolution
557	and quantification of hydrocarbon-like and oxygenated organic aerosols based on aerosol mass spectrometry, Environ.
558	Sci. Tech., 39, 4938-4952, 2005.
559	Zhang, Q., Jimenez, J., Canagaratna, M., Ulbrich, I., Ng, N., Worsnop, D., and Sun, Y.: Understanding atmospheric organic
560	aerosols via factor analysis of aerosol mass spectrometry: a review, Anal. Bioanal. Chem., 401, 3045-3067, 2011.
561	Zhang, S., Wu, Y., Yan, H., Du, X., Max Zhang, K., Zheng, X., Fu, L., and Hao, J.: Black carbon pollution for a major road
562	in Beijing: Implications for policy interventions of the heavy-duty truck fleet, Transport. Res. D-TR E, 2017.
563	

Atmos. Chem. Phys. Discuss., https://doi.org/10.5194/acp-2018-800 Manuscript under review for journal Atmos. Chem. Phys.

Discussion started: 31 August 2018 © Author(s) 2018. CC BY 4.0 License.





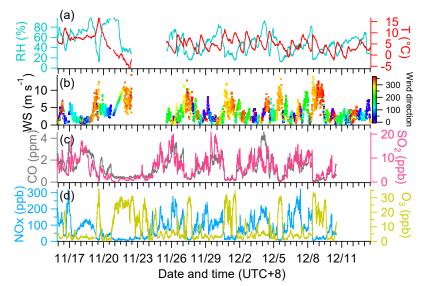


Figure 1. Temporal variation of (a) relative humidity (RH) and temperature (T,  $^{\circ}$ C), (b) wind speed (WS, m s<sup>-1</sup>) and wind direction (WD), and (c)(d) mass loadings of CO, SO<sub>2</sub>, NO<sub>x</sub> and O<sub>3</sub>.

Atmos. Chem. Phys. Discuss., https://doi.org/10.5194/acp-2018-800 Manuscript under review for journal Atmos. Chem. Phys. Discussion started: 31 August 2018

© Author(s) 2018. CC BY 4.0 License.





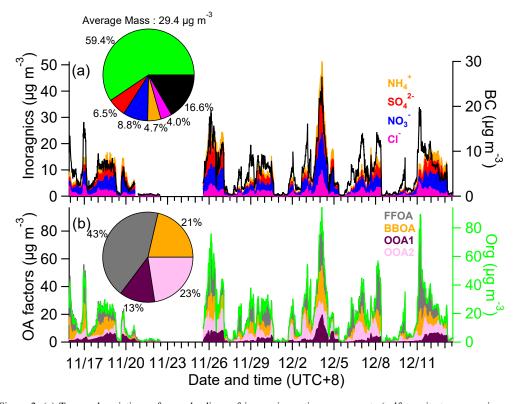


Figure 2. (a) Temporal variations of mass loadings of inorganic coating components (sulfate, nitrate, ammonium and chloride) and BC cores, and (b) temporal variations of mass loadings of organic coating (Org) and PMF separated OA factors (inset pie charts show the average composition of total BC-containing particles, and organics, respectively).

Atmos. Chem. Phys. Discuss., https://doi.org/10.5194/acp-2018-800 Manuscript under review for journal Atmos. Chem. Phys.

Discussion started: 31 August 2018 © Author(s) 2018. CC BY 4.0 License.



574 575

576

577

578



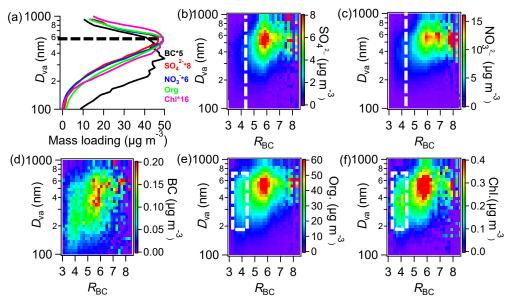


Figure 3. Mass-based campaign-averaged size distributions: (a) major coating components and BC cores, and (b-f) image plots of size distributions of sulfate, nitrate, BC, organics, and chloride as a function of  $R_{\rm BC}$  (mass ratio of coating-to-BC) (Note size distributions of BC and chloride were scaled from those of m/z 24 and m/z 35, respectively)

Manuscript under review for journal Atmos. Chem. Phys.

Discussion started: 31 August 2018 © Author(s) 2018. CC BY 4.0 License.





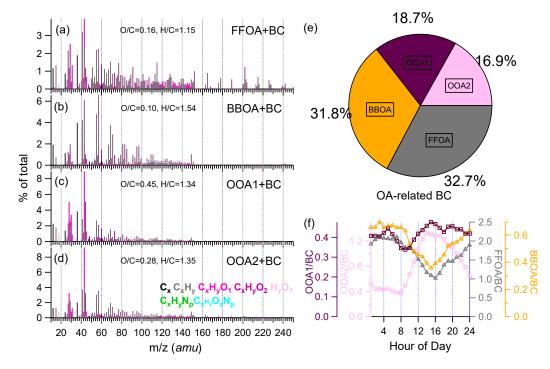


Figure 4. High-resolution mass spectra of (a) fossil fuel combustion OA (FFOA + BC), (b) biomass burning OA (BBOA + BC), (c) OOA1 + BC, (d) OOA2 + BC, (e) Mass fractions of the BC fragments apportioned in different OA factors, and (f) diurnal cycles of the four OA factors relative to BC.

Atmos. Chem. Phys. Discuss., https://doi.org/10.5194/acp-2018-800 Manuscript under review for journal Atmos. Chem. Phys.

Discussion started: 31 August 2018 © Author(s) 2018. CC BY 4.0 License.



585 586

587

588



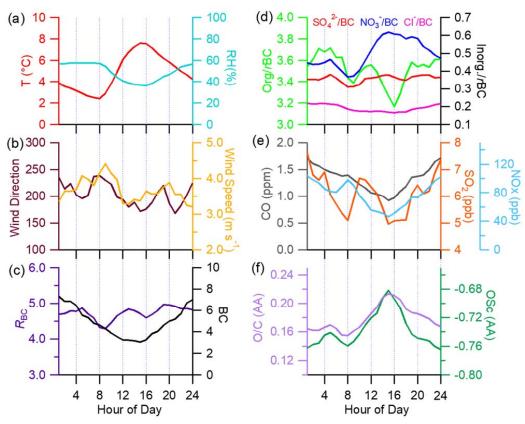


Figure 5. Diurnal cycles of (a) T and RH, (b) wind direction and wind speed, (c) mass ratio of coatings to BC ( $R_{BC}$ ) and BC, (d) Org/BC, SO<sub>4</sub><sup>2</sup>/BC, NO<sub>3</sub>/BC and Cl<sup>-</sup>/BC, (e) mass loading of gaseous species (CO, SO<sub>2</sub>, NO<sub>x</sub>), and (f) O/C and oxidation state (OS<sub>c</sub>=2\*O/C-H/C).

Atmos. Chem. Phys. Discuss., https://doi.org/10.5194/acp-2018-800 Manuscript under review for journal Atmos. Chem. Phys. Discussion started: 31 August 2018

Discussion started: 31 August 2018 © Author(s) 2018. CC BY 4.0 License.





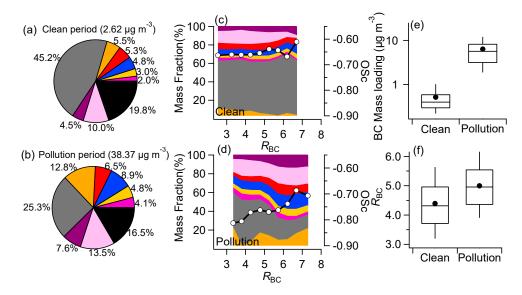


Figure 6. (a)(b) Average compositions of BC-containing particles during clean and pollution periods, (c)(d) mass fractions of the non-BC coating components (left y-axis) and  $OS_c$  (right y-axis) during clean and pollution periods as a function of  $R_{BC}$ , box plots of BC mass loadings (e) and  $R_{BC}$  during clean and pollution periods (colors of the components are consistent with those in Fig. 2).

Manuscript under review for journal Atmos. Chem. Phys.

Discussion started: 31 August 2018 © Author(s) 2018. CC BY 4.0 License.





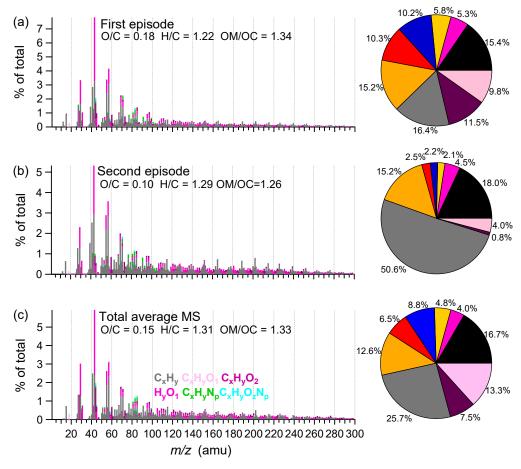


Figure 7. High-resolution mass spectra of the average OA at different episodes: (a) first episode (FE), (b) second episode (SE) and (c) whole campaign (inset pies show the average compositions during corresponding episodes; colors of different components are consistent with those in Fig. 2).