Characterization of nighttime formation of particulate organic

nitrates based on high-resolution aerosol mass spectrometry in an

urban atmosphere in China

- 4 Kuangyou Yu^{1,2,*}, Qiao Zhu^{1,*}, Ke Du², Xiao-Feng Huang¹
- 5 ¹Key Laboratory for Urban Habitat Environmental Science and Technology, School of Environment and Energy, Peking
- 6 University Shenzhen Graduate School, Shenzhen, 518055, China.
- ²Department of Mechanical and Manufacturing Engineering, University of Calgary, Calgary, Canada.
- * Authors have equal contribution.

9 10

11

12

13

14

15

16

17

18

19

20

21

22

23

24

1

2

3

Abstract. Organic nitrates are important atmospheric species that significantly affect the cycling of NOx and ozone production. However, characterization of particulate organic nitrates and their sources in polluted atmosphere is a big challenge and has not been comprehensively studied in Asia. In this study, an Aerodyne high-resolution time-of-flight aerosol mass spectrometer (HR-ToF-AMS) was deployed at an urban site in China from 2015 to 2016 to characterize particulate organic nitrates in total nitrates with high time resolution. Based on the cross validation of two different data processing methods, organic nitrates were effectively quantified to contribute a notable fraction of organic aerosol (OA): 9-21% in spring, 11-25% in summer, 9-20% in autumn, while very small fraction in winter. The good correlation between organic nitrates and fresh secondary organic aerosol (SOA) at night, as well as the diurnal trend of size distribution of organic nitrates, indicated a key role of nighttime local secondary formation of organic nitrates in Shenzhen. Furthermore, theoretical calculations of nighttime SOA production of NO₃ reactions with volatile organic compounds (VOCs) measured during the spring campaign were performed, resulting in three biogenic VOCs (α -pinene, limonene, and camphene) and one anthropogenic VOC (styrene) identified as the possible key VOC precursors for particulate organic nitrates. The comparison with similar studies in the literature implied that nighttime particulate organic nitrates formation is highly relevant with NOx levels. This study proposes that unlike the documented cases in the United States and Europe, modeling nighttime particulate organic nitrate formation in China should incorporate not only biogenic VOCs but also anthropogenic VOCs for urban air pollution, which needs the support of relevant smog chamber studies in the future.

2526

Correspondence to: X.-F. Huang (huangxf@pku.edu.cn)

1. Introduction

29

30

31

32

33

34

35

40

41

42

43

44

45

46

47

48

49

50

51

52

53

54

55

56

57

58

59

60

61

Organic nitrates (ON) in aerosols have an important impact on the fate of NO_X and ozone production (Lelieveld et al., 2016), which can be formed in a minor channel of the reaction between peroxy radicals and NO (R1 and R2) (usually, an increased fraction of this reaction leads to the formation of alkoxy radicals and NO₂ (R3)) or via the NO₃-induced oxidation of unsaturated hydrocarbons (R4). Even though some recent studies have suggested that the formation of organic nitrates from peroxy radicals and NO may play a larger role than previously recognized (Teng et al., 2015, 2017), yields of organic nitrates via NO₃ reacting with alkenes are generally much higher (Fry et al., 2009; Ayres et al., 2015; Boyd et al., 2015, 2017).

Several methods have been developed to directly measure total organic nitrates (gas + particle) in the real atmosphere. For example, Rollins et al.(2012) used a thermal-dissociation laser-induced fluorescence technique (TD-LIF) to observe organic nitrates in the United States; Sobanski et al. (2017) measured organic nitrates in Germany using the thermal dissociation cavity ring-down spectroscopy (TD-CRDS). Field and laboratory studies around the world indicated that particulate organic nitrates could contribute a large portion of secondary organic aerosol (SOA) (Rollins et al., 2012; Xu et al., 2015a; Fry et al., 2013; Ayres et al., 2015; Boyd et al., 2015; Lee et al., 2016). Recently, researchers have proposed some estimation methods for particle-phase organic nitrates based on aerosol mass spectrometry (AMS) with high time resolution (Farmer et al., 2010; Hao et al., 2014; Xu et al., 2015a, 2015b). Ng et al. (2017) reviewed the nitrate radical chemistry and the abundance of particulate organic nitrates in the United States and Europe, and further concluded that particulate organic nitrates are formed substantially via NO₃+BVOC chemistry, which plays an important role in SOA formation. Unfortunately, relevant Chinese datasets are scarce yet and not included in this review. This was because (1) the contributions of organic nitrates in SOA and total nitrates in Chinese atmosphere remain poorly understood; (2) the anthropogenic and biogenic precursor emissions in China are significantly different from those in the United States and Europe, and thus cannot be easily estimated. To our best knowledge, few studies have investigated the concentrations and formation pathways of particulate organic nitrates in China. Xu et al. (2017) estimated the mass concentration of organic nitrogen in Beijing using AMS, but in this study they ignored the contribution of NO_X⁺ family, which are the major fragments of organic nitrates. Shenzhen is a megacity of China in a subtropical region, where NOx involved photochemical reactions are very active, given considerable biogenic and anthropogenic VOC emissions (Zhang et al., 2008). To assess the evolution of particulate organic nitrates in a polluted urban atmosphere, we deployed an Aerodyne high-resolution time-of-flight aerosol mass spectrometer (HR-ToF-AMS) and other instruments in Shenzhen from 2015 to 2016 in this study. Organic nitrates and their contributions to OA in different seasons were estimated by different methods using the HR-ToF-AMS datasets, based on which, the secondary formation pathway of particulate organic nitrates in Shenzhen was further explored.

2. Experiment methods

2.1 Sampling site and period

The sampling site (22.6°N, 113.9°E) was on the roof (20 m above ground) of an academic building on the campus of Peking University Shenzhen Graduate School (PKUSZ), which is located in the western urban area in Shenzhen (Figure 1). This site is mostly surrounded by subtropical plants without significant anthropogenic emission sources nearby, except a local road that is ~100 m from the site. In this study, we used the statistical data from the Meteorological Bureau of Shenzhen Municipality (http://www.szmb.gov.cn/site/szmb/Esztq/index.html) as the reference data to determine the sampling periods for four different seasons during 2015-2016, as shown in Table 1.

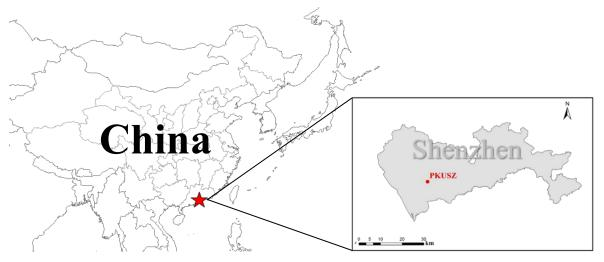


Figure 1.The location of the sampling site.

Table 1.Meteorological conditions, PM_1 species concentrations and relevant parameters for different sampling periods in Shenzhen.

	Sampling period	4.1-4.30, 2016	8.1-8.31, 2015	11.4-11.30,2015	1.21-2.3, 2016
		Spring	Summer	Autumn	Winter
Meteorology	T (°C)	24.5±2.5	29.0±3.0	23.6±3.7	10.7±4.7
Wickell blogy	RH (%)	78.0±12.7	71.2±17.5	68.2±15.8	75.4±18.7
	WS (m s ⁻¹)	1.4±0.8	1.0±0.7	1.2±0.7	1.5±0.8
	Org	4.3±3.2	10.0±6.9	7.8±5.9	5.1±3.5
a .	SO ₄ ²⁻	3.2±1.8	5.8±3.3	2.3±1.5	1.9±1.2
Species	Total NO ₃	0.96±1.4	0.91±0.90	1.3±1.4	1.6±1.0

(ug m ⁻³)	NH ₄ ⁺	1.4±0.8	2.0±1.1	1.1±0.8	1.2±0.6 0.64±0.85	
(µg m)	Cl	0.14±0.19	0.03±0.05	0.22±0.36		
	BC	1.9±2.1	2.4±1.6	3.5±2.6	2.4±1.5	
	Total	12.0±8.9	15.1±13.8	11.8±9.5	12.2±7.2	
ON relevant	R_{NH4NO3}	2.80	3.20	3.32	3.48	
	R_{obs}	3.74	6.14	4.30	3.55	
parameters	Fraction of positive numbers of	99%	99%	84%	47%	
	R_{obs} - R_{NH4NO3}					

2.2 Instrumentation

2.2.1 High Resolution Time-of-Flight Aerosol Mass Spectrometer

During the sampling periods, chemical composition of non-refractory PM₁ was measured by an Aerodyne HR-ToF-AMS, and detailed descriptions of this instrument are given in the literature (DeCarlo et al., 2006; Canagaratna et al., 2007). The setup and operation of the HR-ToF-AMS can be found in our previous publications (Huang et al., 2010, 2012; Zhu et al., 2016). To remove coarse particles, a PM_{2.5} cyclone inlet was installed before the sampling copper tube with a flow rate of 10 1 min⁻¹. Before entering the AMS, the sampled air was dried by a nafion dryer (MD-070-12S-4, Perma Pure Inc.) to eliminate the potential influence of relative humidity on particle collection (Matthew et al., 2008). The ionization efficiency (IE) calibrations were performed using pure ammonium nitrate every two weeks. The relative ionization efficiencies (RIEs) used in this study were 1.2 for sulfate, 1.1 for nitrate, 1.3 for chloride, 1.4 for organics and 4.0 for ammonium, respectively (Jimenez et al., 2003). Composition-dependent collection efficiencies (CEs) were applied to the data according to the method in Middlebrook et al. (2012). The instrument was operated at two ion optical modes with a cycle of 4 min, including 2 min for the mass-sensitive V-mode and 2 min for the high mass resolution W-mode. The HR-ToF-AMS data analysis was performed using the software SQUIRREL (version 1.57) and PIKA (version 1.16) written in Igor Pro 6.37 (Wave Metrics Inc.) (http://cires1.colorado.edu/jimenezgroup/ToFAMSResources/ToFSoftware / index.html).

2.2.2 Other co-located instruments

In addition to the HR-ToF-AMS, other relevant instruments were deployed at the same sampling site. An aethalometer (AE-31, Magee) was used for measurement of refractory black carbon (BC) with a resolution of 5 min. An SMPS system (3775 CPC and 3080 DMA, TSI Inc.) was used to obtain the particle number size distribution in 15–615 nm (mobility diameter) with a time resolution of 5 min. Ozone and NO_X were measured by a 49i ozone analyzer and a 42i nitrogen oxide analyzer (Thermo Scientific), respectively. In the spring campaign, ambient VOC concentrations were also measured using an on-line VOC monitoring system (TH-300B, Tianhong Corp.), including an ultralow-temperature preconcentration cold trap and an

automated in-situ gas chromatograph (Agilent 7820A) equipped with a mass spectrometer (Agilent 5977E). The system had both a flame ionization detector (FID) gas channel for C2-C5 hydrocarbons and a mass spectrometer (MS) gas channel for C5-C12 hydrocarbons, halohydrocarbons and oxygenated VOCs. A complete working cycle of the system was one hour and included six steps: sample collection, freeze-trapping, thermal desorption, GC-FID/MS analysis, heating and anti-blowing purification. The sample collection time was 5 min. The sampling flow speed was 60 ml min⁻¹. The anti-blowing flow speed was 200 ml min⁻¹. The calibration of over 100 VOCs was performed using mixed standard gas before and after the campaign. Detection limits for most compounds were near 5 pptv. More description of this instrument can be found in Wang et al. (2014).

2.3 Organic nitrates estimation methods

96

97

98

99

100

101

102

103

104

105

106

107

108

111 112

113

114

115

116

117

118

119

120

121

122

123

124

125

126

127

In this study, we used two independent methods to estimate particulate organic nitrates based on the AMS data, following the approaches in Xu et al. (2015b). The first method is based on the NO⁺/NO₂⁺ ratio (NO_X⁺ ratio) in the HR-AMS spectrum. Due to the very different NO_X⁺ ratios of organic nitrates and inorganic nitrate (i.e., R_{ON} and R_{NH4NO3}, respectively) (Farmer et al., 2010; Boyd et al., 2015; Fry et al., 2008; Bruns et al., 2010), the NO_2^+ and NO^+ concentrations of organic nitrates ($NO_{2.0N}$ and NO_{ON}) can be quantified with the HR-AMS data via Eqs. (1) and (2), respectively (Farmer et al., 2010):

where R_{obs} is the NO_X⁺ ratio from the observation. The value of R_{ON} is difficult to determine because it varies between

instruments and precursor VOCs. However, R_{NH4NO3} was determined by IE calibration using pure NH₄NO₃ every two weeks

for each campaign and the results showed stable values: In spring, the average R_{NH4NO3} was 2.66 for the first IE calibration and

109
$$NO_{2}^{+}_{,ON} = \frac{NO_{2}^{+}_{,obs} \times (R_{obs} - R_{NH4NO3})}{R_{ON} - R_{NH4NO3}}$$
 (1)
$$110 \qquad NO_{ON}^{+} = R_{ON} \times NO_{2ON}$$
 (2)

 $NO^+_{ON} = R_{ON} \times NO_{2,ON}$

2.94 for the second one; in summer, the average R_{NH4NO} was 3.05 and 3.34 for the first and second IE calibrations, respectively; in autumn, the average R_{NH4NO3} was 3.33 and 3.31 for the first and second IE calibrations, respectively; in winter, the average R_{NH4NO3} was 3.45 and 3.51 for the first and second IE calibrations, respectively. We adopted the R_{ON}/R_{NH4NO3} estimation range (from 2.08 to 3.99) for variation of precursor VOCs in the literature to determine Ron (Farmer et al., 2010; Boyd et al., 2015; Bruns et al., 2010; Sato et al., 2010; Xu et al., 2015b), and thus two R_{ON} values were calculated for each season to provide the upper bound (NO_{3 org ratio 1}) and lower bound (NO_{3 org ratio 2}) of NO_{3,org} mass concentration. The second method is based on the traditional positive matrix factorization (PMF) analysis of HR organic mass spectra, which resolves different organic factors (Zhang et al., 2011; Ng et al., 2010; Huang et al., 2013). Combined with NO⁺ and NO₂⁺ ions, the same analysis of HR organic mass spectra was performed to separate NO⁺ and NO₂⁺ ions into different organic factors and an inorganic nitrate factor (Hao et al., 2014; Xu et al., 2015b). The PMF analysis procedures in this study can be found in our previous publications (Huang et al., 2010; Zhu et al., 2016; He et al., 2011), resulting in three organic factors and one inorganic factor in spring, summer and autumn: a hydrocarbon-like OA (HOA) characterized by C_nH_{2n+1} and C_nH_{2n-1} and O/C of 0.11 to 0.18, a less-oxidized oxygenated OA (LO-OOA) characterized by C_xH_yO_z⁺ especially C₂H₃O⁺ and O/C of 0.28 to 0.70, a more-oxidized oxygenated OA (MO-OOA) also characterized by $C_xH_yO_z^+$ especially CO_2^+ and O/C of 0.78 to 1.24, and a

nitrate inorganic aerosol (NIA) characterized by overwhelming NO⁺ and NO₂⁺, as indicated in Fig S6. According to the diagnostic plots of the PMF analysis shown in Figure S2 to S4, the same organic factors as those in the traditional PMF analysis of only organic mass spectra were obtained. The NO⁺ and NO₂⁺ ions were distributed among different OA factors and the NIA factor; thus the concentrations of nitrate functionality (NO_{org}^+ and $NO_{2,org}^+$) in organic nitrates (NO_{3, org}) are equal to the sum of NO₂⁺ and NO⁺ via Eqs. (3) and (4), respectively (Xu et al., 2015b):

$$NO_{2,org}^{+} = \sum ([OA factor]_i \times f_{NO2,i})$$
 (3)

$$NO_{org}^{+} = \sum ([OA factor]_i \times f_{NO,i})$$
 (4)

where $[OA\ factor]_i$ represents the mass concentration of OA factor i, and $f_{NO2,i}$ and $f_{NO,i}$ represent the mass fractions of NO_2^+ and NO^+ , respectively.

It should be noted that the 4-factor solution seemed to have a "mixed factor" problem to some extent (Zhu et al., 2018). For example, HOA mixed with COA (clear C₃H₃O⁺ in m/z 55 for spring, summer and autumn) (Mohr et al., 2012), and BBOA mixed with LO-OOA (clear m/z 60 and 73 signals in LO-OOA in autumn) (Cubison et al., 2011). However, running PMF with more factors would produce unexplained factors but less influence on the apportionment of NO⁺ and NO₂⁺ ions between organic nitrates and inorganic nitrate (Table S1). In addition, the standard deviations of NO⁺ and NO₂⁺ ions in the OA factors across different FPEAK values (from -1.0 to 1.0) were very small (Table S2). Therefore, the 4-factor solution was used for quantifying organic nitrates in spring, summer and autumn.

3. Results and discussion

3.1 Organic nitrates estimation

Table 2 shows the concentrations of nitrate functionality in organic nitrates (i.e., $NO_{3, org}$), estimated by both the NO^+/NO_2^+ ratio method and PMF method, as well as their contributions to the total measured nitrate. It should be noted that the small difference between the average R_{obs} and R_{NH4NO3} in winter leads to a large portion of negative data using the NO^+/NO_2^+ ratio method (Table 1). The result from the PMF method shows that the contribution of organic nitrates in total nitrates is only 4.2% in winter (Figure S6), suggesting a negligible contribution of organic nitrates. Thus, we will only discuss organic nitrate estimation results in spring, summer and autumn. The analytical outcomes by the NO^+/NO_2^+ ratio method and by the PMF method consistently suggest that organic nitrates had the highest ambient concentration (0.34-0.53 μg m³) and proportion in total nitrates (41-64%) in summer among the different seasons. This finding agrees with the finding in (Ng et al., 2017) and it implies a seasonal trend in comparison with that of total nitrates in Table 1. Assuming the average molecular weight of organic nitrates of 200 to 300 g mol⁻¹ (Rollins et al., 2012), we found that organic nitrates contributed 9-21% to OA in spring, 11-25% in summer, and 9-20% in autumn.

In the PMF method, the mass fractions of organic nitrates in HOA, LO-OOA and MO-OOA were 31%, 49% and 20%,

respectively, in spring; 28%, 52% and 20%, respectively, in summer; 30%, 46% and 24%, respectively, in autumn. The major

fraction of organic nitrates occurring in LO-OOA for the three seasons implied that organic nitrates were mostly related to fresher secondary OA formation. The NIA factors in all seasons were dominated by but are not limited to NO^+ and NO_2^+ . Some organic fragments, such as CO_2^+ and $C_2H_3O^+$, are also part of these factors, which agreed with the findings in the literature (Hao et al., 2014; Xu et al., 2015b; Sun et al., 2012). This indicated the potential interference of organics in the NIA factor. It is also worth to be noted that the NO^+/NO_2^+ ratios in NIA (2.93 for spring, 3.53 for summer and 3.54 for autumn) were higher than that for pure NH_4NO_3 (Table 1), indicating an underestimation of $NO_{3.org}$ concentration by the PMF method. This finding may also explain the reason that the concentration of $NO_{3.org}$ estimated using the PMF method was always close to the lower estimation bound of $NO_{3.org}$ concentration estimated using the NO^+/NO_2^+ ratio method in each season (Table 2).

Table 2.Summary of organic nitrates estimations using the NO⁺/NO₂⁺ ratio method and the PMF method

Sampling period	NO ⁺ /NO ₂ ⁺ ratio method				PMF method		
	NO _{3,org} (μg m ⁻³) ^a		$NO_{3,org}/NO_3$		NO _{3,org} (μg m ⁻³) ^b	$NO_{3,org}/NO_3$	
	lower	upper	lower	upper			
Spring	0.12	0.19	13%	21%	0.12	12%	
Summer	0.34	0.53	41%	64%	0.39	43%	
Autumn	0.21	0.33	16%	25%	0.21	16%	
Winter	/	/	/	/	0.07	4.2%	

^a NO_{3, org} for upper bound is denoted as NO_{3_org_ratio_1}, and NO_{3, org} for lower bound is denoted as NO_{3_org_ratio_2}.

To further verify the reliability of the estimated results of organic nitrates, the $NO_{3, org}$ concentration time series calculated by the two methods in each season are shown in Figure 2a. The computed correlation coefficients (R) are good (0.82 for spring, 0.82 for summer and 0.77 for autumn), indicating that similar results were achieved. The inorganic nitrate ($NO_{3_inorg^*}$) obtained by subtracting $NO_{3_org_ratio_1}$ from total measured nitrates also correlated well with the inorganic nitrate estimated using the PMF method (R=0.92 for spring, 0.87 for summer and 0.86 for autumn). While they were distinctive from those of inorganic nitrate (Figure 2b), which indicates that organic nitrates had been well separated from inorganic nitrate in this study, the diurnal trends of organic nitrates obtained by the two methods were similar in each season, with lower concentrations in the daytime and higher concentrations at night.

 $[^]b$ NO_{3, org} estimated using the PMF method is denoted as NO_{3_org_PMF}.

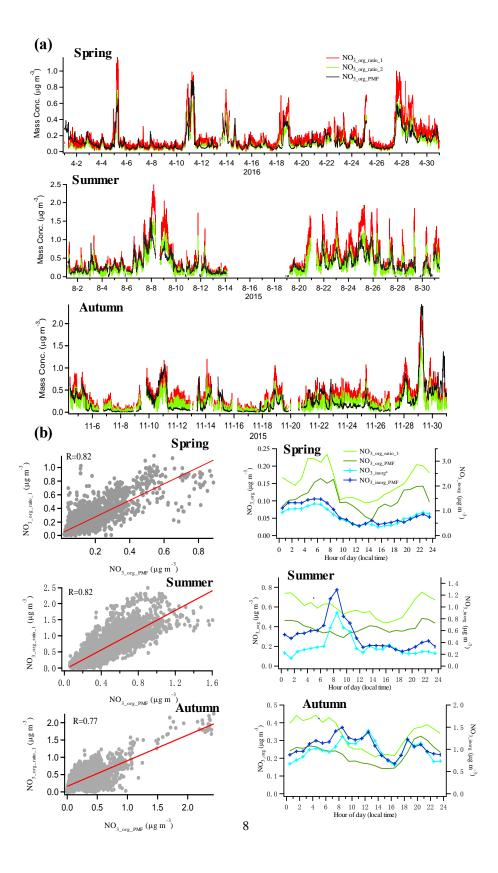
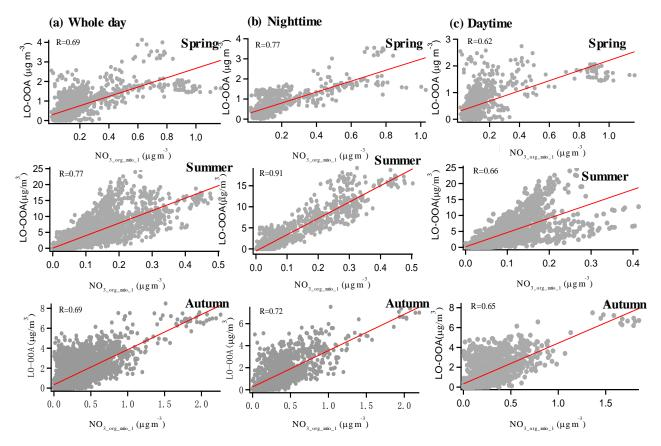


Figure 2. (a) Time series of NO_{3, org} concentration estimated by the NO⁺/NO₂⁺ ratio method and PMF method for each season; (b) correlations between NO_{3_org_ratio_1} and NO_{3_org_PMF} (left panel); diurnal trends of organic nitrates and NO_{3, org} estimated by the different methods (right panel).

3.2 Correlation between organic nitrates and OA factors

As indicated by the results in the PMF method, the majority of organic nitrates were associated with LO-OOA in spring, summer and autumn in the urban atmosphere in Shenzhen, implying a dominant secondary origin of organic nitrates. To further confirm this relationship, we made the correlation analysis between organic nitrates estimated by the NO+/NO2+ ratio method and the three factors resolved by the PMF analysis with only organic mass spectra in the three seasons. Generally, organic nitrates were found better-correlated with LO-OOA (R=0.69-0.77 in Figure 3) than with HOA and MO-OOA (R=0.03-0.69 in Figures S6-S8), which is consistent with the fact that the majority of organic nitrates were associated with LO-OOA in the PMF method. However, the moderate correlation between organic nitrates and HOA implied possibility of direct emissions of organic nitrates. Furthermore, we found a noticeably improved correlation between LO-OOA and organic nitrates at night (19:00-6:00) and a reduced correlation during the daytime (7:00-18:00) in Figure 3, especially in summer, implying that organic nitrates formation might be more closely related to secondary formation at night.



3.3 Size distribution characteristics of organic nitrates

194

195

196

197

198 199

200

201202

203

204

205

206

207

208209

210

211

212

213214

215

216

217

In this section, we attempt to use the NO⁺/NO₂⁺ ratio as an indicator to investigate the size distribution characteristics of organic nitrates. Unfortunately, due to the lack of HR-PToF data, our analyses used the UMR-PToF data of m/z 30 and 46, which might contain the interferences of $CH_2O_X^+$ (Fry et al., 2018). In our case, the time variations of contributions of CH_2O^+ in m/z 30 and CH₂O₂+ in m/z 46 in the HR data of PM₁ for the four seasons are shown in Figure S10. For all the four seasons, the average contributions of $CH_2O_X^+$ in m/z 30 and 46 in the HR data of PM₁ were less than 10%, suggesting that the m/z 30/m/z 46 ratio could mostly represent the NO⁺/NO₂⁺ ratio. The average size distributions of m/z 30 and m/z 46 for the four seasons are shown in Figure S11, and Figure 4a shows the average size distributions of different aerosol species and the m/z 30/m/z 46 ratio in the four seasons. It is clearly found that the m/z 30/m/z 46 ratio exhibited a decreasing trend in spring, summer and autumn, while it kept constant in winter, similar to the value of R_{NH4NO3} (red dotted line in Figure 4a). In addition, in spring, summer and autumn, the lowest values of the m/z 30/m/z 46 ratio, occurring at ~1 µm, were approximate to the corresponding seasonal values of R_{NH4NO3}. It should be noted that the similar size distribution patterns of the m/z 30/m/z 46 ratio under the highest interferences (<15%) and lowest interferences (<5%) of CH₂O_X⁺, indicated by the HR data of PM₁, for spring, summer and autumn (Figure S12) imply that the size distribution patterns of the m/z 30/m/z 46 ratio were not affected significantly by the interferences of $CH_2O_{X^+}$. We also used the size distributions of the m/z 30/m/z 46 ratio to separate the size distributions of inorganic and organic nitrates, as shown in Figure S13, and the results indicate that organic nitrates were relatively more concentrated at small sizes compared to inorganic nitrates. Furthermore, the diurnal trends of the size distribution of the m/z 30/m/z 46 ratio in spring, summer and autumn in Figure 4b show apparent higher values at small sizes at night, suggesting an important nighttime local origin of organic nitrates. Combining with the analysis in section 3.2, the local nighttime secondary formation of organic nitrates in warmer seasons in the urban polluted atmosphere in Shenzhen is highlighted. This is consistent with the previous findings in the US and Europe that the nighttime NO₃+VOCs reactions serve as an important source for particulate organic nitrates (Rollins et al., 2012; Xu et al., 2015a, 2015b; Fry et al., 2013; Lee et al., 2016). We will then explore the nighttime NO₃+VOCs reactions in Shenzhen in more detail in the following section.

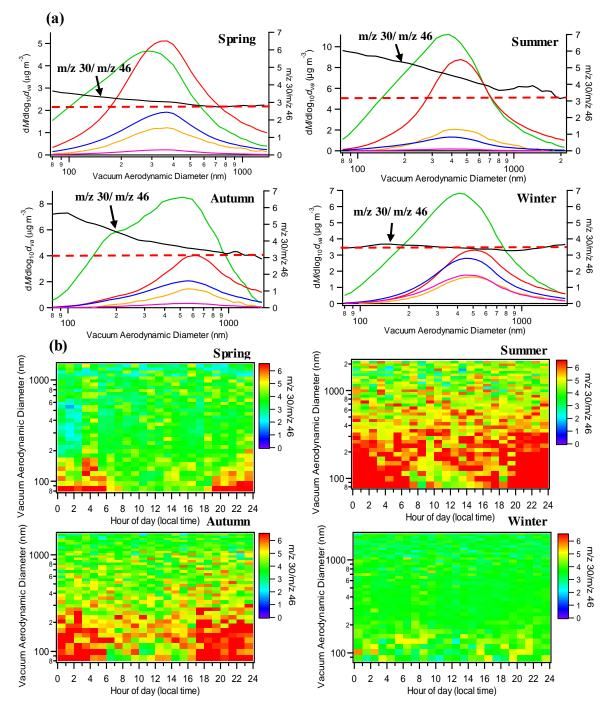


Figure 4.(a) Average size distributions of aerosol species and m/z 30/m/z 46 ratio (red dotted line represents R_{NH4NO3}); (b) diurnal trends of size distribution of m/z 30/m/z 46 ratio.

3.4 Nighttime particulate organic nitrates formation via NO₃+VOCs

Since on-line VOCs measurement was only performed during the spring campaign (described in section 2.2), the following theoretical analysis of NO₃+VOCs reactions applies only to the spring case. NO₃+VOCs reactions would yield a large mass of gas- and particle-phase organic nitrates (Rollins et al., 2012; Nah et al., 2016; Boyd et al., 2015, 2017; Xu et al., 2015a, 2015b; Lee et al., 2016). We used Eq. (9) to roughly judge the production potential (PP) of organic nitrates from a NO₃+VOC reaction: [Production Potential] $_{NO_3+VOC_i} = K_i \cdot [VOC_i] \cdot [NO_3]$ (9)

Where K_i represents the reaction rate coefficient for NO₃ radical and a VOC; $[VOC_i]$ is the concentration of the specific VOC; $[NO_3]$ is the concentration of NO₃ radical. It should be noted that no organic nitrates yield parameter was introduced in Eq. (9), because only a few organic nitrate yields for BVOCs were available in the literature (Fry et al., 2014; Ng et al., 2017). However, given the fact that the values of $K_i \cdot [VOC_i] \cdot [NO_3]$ for different VOC species can differ by orders of magnitude, not multiplying the organic nitrate yields (ranging from 0 to 1) would not significantly affect the PP ranking of VOCs. In the spring campaign, the diurnal variations of NO₂, O₃ and estimated NO₃ radical concentrations are shown in Figure S14. It was found that as a comparison to the nighttime NO₃ radical concentration reported in literature in the United States (Rollins et al., 2012; Xu et al., 2015a), high concentration of NO₂ (19.93 \pm 2.31 ppb) at night leaded to high yield of NO₃ radical (1.24 \pm 0.76 ppt) in Shenzhen, as calculated in Text S1.

The reaction rate coefficients of typical measured nighttime VOC concentrations with NO_3 radical and the production potentials are listed in Table S3 and shown in Figure 5. These VOCs were considered based on their higher ambient concentrations and availability for reaction kinetics with NO_3 radical. According to the distribution of production potential, five biogenic VOCs (BVOCs) (i.e., α -pinene, limonene, camphene, β -pinene and isoprene) and one anthropogenic VOC (styrene) were identified as notable VOC precursors with high production potential, while the sum of production potential from the other VOCs was negligible as shown in Figure 5b.

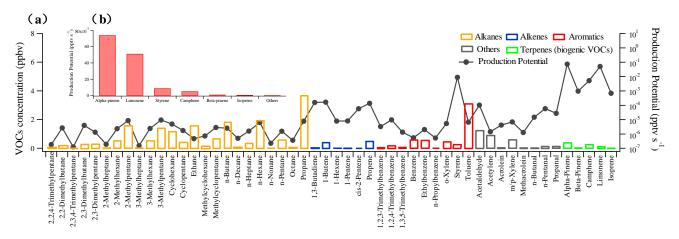


Figure 5. (a) Mean concentrations of VOCs and the corresponding calculated production potential of NO₃+VOC at night during the spring campaign; (b) production potential ranking of VOCs at night during the spring campaign.

Based on the production potential evaluation above, we further explore SOA yield of NO₃+the six notable VOC precursors according to the analysis method of particulate organic nitrate formation in Xu et al. (2015a). Briefly, NO₃ and ozone are two main oxidants for SOA formation from VOCs at night. Based on the concentrations of oxidants and the reaction rate constants for VOCs with NO₃ and ozone, the branching ratio of each VOC that reacts with NO₃ can be estimated as in Eq. (10). By combining the estimated branching ratios and SOA yields from chamber studies (Table 3, where the chamber conditions to obtain the yields covered the range of aerosol mass loading in the spring campaign), potential SOA production from these VOCs can be calculated as in Eq. (11) (Xu et al., 2015a):

$$branching \ ratio_{species \ i+NO3} = \frac{{}^{k}_{[species \ i+NO3]} \times [NO_3]}{{}^{k}_{[species \ i+NO3]} \times [NO_3] + {}^{k}_{[species \ i+O3]} \times [O_3]}} \ (10)$$

$$[SOA]_{species,oxidant} = [species] \times branching \ ratio_{species,oxidant} \times yield_{species,oxidant} \ (11)$$

The results in Table 3 show that all six notable VOC species were prone to react with NO₃ radical instead of O₃ at night, and the estimated potential SOA production from NO₃+VOCs reactions using SOA mass yields in the literature was 0-0.33 μg mr³ for α -pinene, 0.09-1.28 μg mr³ for limonene, 0.24 μg mr³ for styrene, 0.004-0.06 μg mr³ for β -pinene and 0.002-0.02 μg mr³ for isoprene. The SOA yield from camphene is currently unknown in the literature. It is seen that the average observed nighttime concentration of particulate organic nitrates during the spring campaign (0.39-0.83 μg mr³, converting NO_{3.org_ratio_1}, NO_{3.org_PMF} in Figure 6 into organic nitrates assuming the average molecular weight of organic nitrates of 200 to 300 g mol⁻¹) was well within the estimated SOA concentration ranges produced by α -pinene, limonene and styrene in Table 3, indicating that these three VOCs were the key VOC precursors in urban atmosphere in Shenzhen. Considering both the production potentials and SOA yields, the contributions of β -pinene and isoprene to nighttime formation of particulate organic nitrates could be negligible.

Table 3.Average concentrations, reaction branching and SOA production of α -pinene, limonene, styrene, camphene, β -pinene and isoprene with respect to different oxidants at night in the spring campaign.

Species	Concentration	Rate coefficient a		Branching ratio		SOA yield from	SOA from	
	(ppbv)					the literature	$VOCs + NO_3$	
	_	NO_3	O ₃	NO ₃	O ₃	(with NO ₃)	$(\mu g m^{-3})$	
α-pinene	0.39	6.64E-12	7.2E ⁻ 17	0.962	0.038	0-0.16 ^b	0-0.33	
Limonene	0.14	1.22E ⁻ 11	1.54E ⁻ 16	0.957	0.043	0.12-1.74 ^c	0.09-1.28	
Styrene	0.19	1.50E-12	1.70E-17	0.941	0.059	0.23 ^d	0.24	
Camphene	0.28	6.20E-13	9.0E-19	0.992	0.008	/	/	
β-pinene	0.01	2.51E ⁻ 12	1.50E-17	0.968	0.032	0.07-1.04 ^e	0.004-0.06	
Isoprene	0.032	6.96E-13	1.27E-17	0.908	0.091	0.02-0.24 f	0.002-0.02	

- ^a Rate coefficients for all species except camphene are from the Master Chemical Mechanism model
- 267 (http://mcm.leeds.ac.uk/MCM/; under 25 °C), rate coefficients for camphene are from Martínez et al. (1999) and Atkinson et
- 268 al. (1990).
- ^b Hallquist et al. (1999); Spittler et al. (2006); Perraud et al. (2010); Fry et al. (2014).
- ^c Fry et al. (2011, 2014); Spittler et al. (2006); Boyd et al. (2017).
- 271 d Cabrera-Perez et al. (2017).
- ^e Griffin et al. (1999); Fry et al. (2009); Fry et al. (2014); Boyd et al. (2015).
- 273 f Rollins al. (2009); Ng et al. (2008).
- The estimation of potential SOA production above suggests significant contributions of α -pinene, limonene, and styrene to
- SOA, and the significant contribution of camphene is also possible. Thus, we further explore the diurnal variations of the PPs
- of these four VOCs. Figure 6 shows the diurnal trends of BC, LO-OOA, NO_{3,org ratio 1}, NO_{3,org PMF}, and the PPs of the four
- VOCs during the spring campaign. There were two apparent nighttime growth periods (i.e., I: 19:00–22:00 and II: 2:00–6:00)
- for both NO_{3.org_ratio_1} and NO_{3.org_PMF}. During Period I, BC maintained a relatively higher level, suggesting stable anthropogenic
- emissions. In contrast, the increases of all the PPs during Period I indicated that these precursors contributed to the organic
- nitrate growth. After 22:00, while the PPs still showed a rapid growth, BC and organic nitrates began to decrease, implying
- 281 possible existence of other important anthropogenic VOC precursors, which were not identified by the GC-FID/MS analysis
- but would dominate the formation of organic nitrates at this stage. During Period II, the anthropogenic emissions remained at
- a stable lower level, as indicated by BC, while all the PPs increased with organic nitrates again, indicating that these four
- precursors also contributed to, or could dominate, this organic nitrate growth. As shown in Figure S15, organic nitrates
- correlated better with the PPs (R=0.63-0.74) than with LO-OOA (R=0.19-0.31) or BC (R=0.02-0.05) during Period II at the
- spring campaign, suggesting the significant contributions of the NO₃ reactions with these precursors.

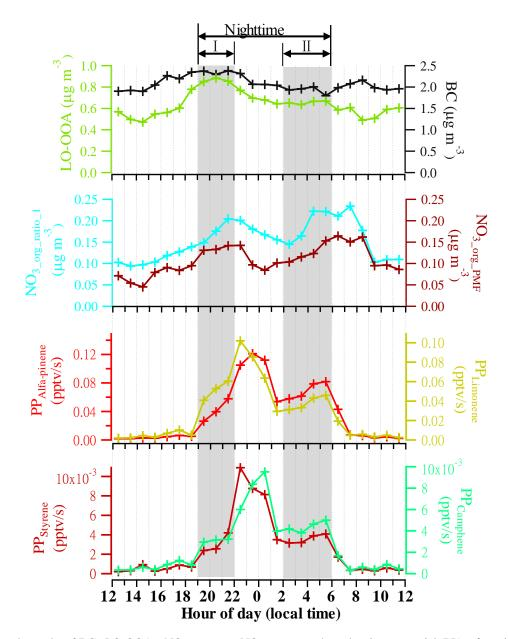


Figure 6. Diurnal trends of BC, LO-OOA, $NO_{3.org_ratio_1}$, $NO_{3.org_PMF}$ and production potential (PP) of α -pinene, limonene, styrene, and camphene during the spring campaign.

It should be noted that, all previous studies on nighttime organic nitrates formation in the US and Europe focused on mechanisms of NO₃ reactions with BVOCs (Hallquist et al., 1999; Spittler et al., 2006; Perraud et al., 2010; Fry et al., 2014; Nah et al., 2016; Boyd et al., 2015, 2017). In this study, however, we found that anthropogenic VOCs could also play significant roles in particulate organic nitrate formation at night. Besides styrene, one of major aromatics (Cabrera-Perez et al., 2016), there were also other important anthropogenic VOC precursors that we did not identify in the spring campaign. In China,

styrene has been actually identified as an important VOC of non-methane hydrocarbons (NMHCs) in urban areas, and has a notable contribution to ozone formation and SOA production (An et al., 2009; Yuan et al., 2013; Zhu et al., 2019). This study highlights the possible key roles of anthropogenic VOC precursors in nighttime particulate organic nitrate formation in urban atmosphere in China, and relevant smog chamber studies for anthropogenic VOCs+NO₃ reactions are needed to support parameterization in modeling.

3.5 Comparison with other similar studies and implications

Table 4 shows the average ambient temperatures, average concentrations of NO, NO₂, monoterpenes, NO_{3,org}, the ratio of NO_{3,org} to NO_{3,total} and the ratio of organic nitrates to total organics in several similar field campaigns available in the literature, which implies the key role of NO₃+VOCs reactions for nighttime particulate organic nitrate formation. In general, the variation of the particulate organic nitrates concentration is within an order of magnitude (0.06-0.98 μ g/m³) among the different sites. Higher concentrations of particulate organic nitrates generally are associated with higher NOx concentrations rather than BVOC concentrations. On the other hand, although the BVOCs concentrations in Bakersfield were far less than that in other campaigns, the concentration of particulate organic nitrates there showed an intermediate level among all the campaigns. Therefore, it is suggested that the formation of particulate organic nitrates may be more relevant with NOx than BVOCs, which is consistent with the finding that the organic nitrate production was dominated by NOx in the southeastern US (Edwards et al., 2017). In the spring campaign of this study, we examined the correlation between organic nitrates and NO₂ or VOCs (by the sum of α pinene, limonene, camphene and styrene) at night (Figure S16) and found a significant correlation of organic nitrates with NO₂ (R=0.40-0.47) rather than with VOCs (R=0.22-0.23), which further suggests that the organic nitrates formation was driven by the NOx-involved NO₃ chemistry.

Table 4. Average ambient temperatures, average concentrations of monoterpenes, NO_{3,total}, NO_{3,org}, NO_{3,org}/ NO_{3,total} and the ratio of organic nitrates to total organics (ON/Org) for different field campaigns around the world. The ON results at the European and US sites are from Kiendler-Scharr et al. (2016) and Ng et al. (2017).

Sampling site	Site	Sampling	Temperature	NO	NO ₂	Monoterpenes	NO _{3,org}	NO _{3,org} /	ON/Org	Reference/Note
	type	period	(°C)	(ppbv)	(ppbv)	(ppbv)	$(\mu g m^{-3})$	NO _{3,total}		
Bakersfield, US	rural	May-June, 2010	23.0		8.2	0.045 (α-pinene) 0.004 (β-pinene) 0.034 (limonene)	0.16	0.28	0.23	Rollins et al. (2012)/ NO3,org measured by TD-LIF
Woodland Park, US	high attitude	July-August, 2011	15.0		1.2	0.25 (monoterpene)	0.06	0.86	0.09	Fry et al. (2013)/ Use AMS data to estimate NO3,org
Centreville, US	rural	June-July, 2013	24.7	0.1	1.1	0.350 (α-pinene)* 0.312 (β-pinene)* 0.050 (limonene)*	0.08	1.00	0.10	Xu et al. (2015a) Xu et al. (2015b)/ Use AMS data to estimate NO3,org
Barcelona, Spain	urban	March, 2009	13.3	11.0	23.6	0.423 (monoterpene)	0.48	0.13	0.13	Mohr et al. (2012) Pandolfi et al. (2014) / Use AMS data to estimate NO3,org
Shenzhen, China	urban	April, 2016	24.5	8.0	19.4	0.391 (α-pinene)* 0.013 (β-pinene)* 0.137 (limonene)*	0.16	0.17	0.11	This study/ Use AMS data to estimate NO3,org

^{*}BVOC concentration at night.

4. Conclusions

An Aerodyne HR-ToF-AMS was deployed in urban Shenzhen for about one month per season during 2015–2016 to characterize particulate organic nitrates with high time resolution. We discovered high mass fractions of organic nitrates in total organics during warmer seasons, including spring (9-21%), summer (11-25%) and autumn (9-20%), while particulate organic nitrates were negligible in winter. The correlation analysis between organic nitrates and each OA factor showed high correlation (R=0.77 in spring, 0.91 in summer and 0.72 in autumn) between organic nitrates and LO-OOA at night. The diurnal trend analysis of size distribution of m/z 30/m/z 46 ratio further suggested that organic nitrates formation mainly occurred at night. It also suggested that organic nitrates concentrated at smaller sizes, indicating that they were mostly local products. The calculated theoretical nighttime production potential of NO₃ reacting with VOCs measured in spring showed that six VOC species (i.e., α -pinene, limonene, styrene, camphene, β -pinene and isoprene) were prominent precursors. The SOA yield analysis and the nighttime variation of production potential further indicated that α -pinene, limonene, camphene and styrene could contribute significantly to nighttime formation of particulate organic nitrates in spring in Shenzhen, highlighting the unique contribution of anthropogenic VOCs as a comparison to that documented in previous studies in the US and Europe. Finally, the comparison of the results in this study with other similar studies implied that nighttime formation of particulate organic nitrates is more relevant with NOx levels.

Author contributions.

- Xiao-Feng Huang designed the research. Kuangyou Yu and Oiao Zhu conducted data analysis and wrote the paper. Ke Du
- contributed to modelling and writing.

Acknowledgments

- This work was supported by National Key R&D Program of China (2018YFC0213901), National Natural Science Foundation
- of China (91544215; 41622304) and Science and Technology Plan of Shenzhen Municipality (JCYJ20170412150626172).

References

- An, J. L., Wang, Y. S., Sun, Y.: Effects of nonmethane hydrocarbons on ozone formation in Beijing. Ecology & Environmental
- 341 Sciences.
- Atkinson, R., Aschmann, S. M., Arey, J.: Rate constants for the gas-phase reactions of OH and NO3 radicals and O3 with
- sabinene and camphene at 296±2 K. Atmospheric Environment. Part A. General Topics, 24, (10), 2647-2654,
- 344 https://doi.org/10.1016/0960-1686(90)90144-C, 1990

- Ayres, B.R., Allen, H.M., Draper, D.C., Brown, S.S., Wild, R.J., Jimenez, J.L., Day, D.A., Campuzano-Jost, P., Hu, W., De
- Gouw, J.A., Koss, A., Cohen, R.C., Duffey, K.C., Romer, P., Baumann, K., Edgerton, E., Takahama, S., Thornton, J.A.,
- Lee, B.H., Lopez-Hilfiker, F.D., Mohr, C., Wennberg, P.O., Nguyen, T.B., Teng, A.P., Goldstein, A.H., Olson, K., Fry,
- J.L.: Organic nitrate aerosol formation via NO3+ biogenic volatile organic compounds in the southeastern United States.
- 349 Atmos. Chem. Phys. 15, 13377-13392. https://doi.org/10.5194/acp-15-13377-2015, 2015.
- Boyd, C.M., Nah, T., Xu, L., Berkemeier, T., Ng, N.L.: Secondary Organic Aerosol (SOA) from Nitrate Radical Oxidation of
- 351 Monoterpenes: Effects of Temperature, Dilution, and Humidity on Aerosol Formation, Mixing, and Evaporation. Environ.
- 352 Sci. Technol. 51, 7831–7841. https://doi.org/10.1021/acs.est.7b01460, 2017.
- Boyd, C.M., Sanchez, J., Xu, L., Eugene, A.J., Nah, T., Tuet, W.Y., Guzman, M.I., Ng, N.L.: Secondary organic aerosol
- 354 formation from the β-pinene+NO3 system: effect of humidity and peroxy radical fate. Atmos. Chem. Phys. 15, 7497-
- 355 7522. https://doi.org/10.5194/acp-15-7497-2015, 2015.
- Bruns, E.A., Perraud, V., Zelenyuk, A., Ezell, M.J., Johnson, S.N., Yu, Y., Imre, D., Finlayson-Pitts, B.J., Alexander, M.L.:
- Comparison of FTIR and particle mass spectrometry for the measurement of particulate organic nitrates. Environ. Sci.
- 358 Technol. 44, 1056-1061. https://doi.org/10.1021/es9029864, 2010.
- Cabrera-Perez, D., Taraborrelli, D., Sander, R., and Pozzer, A.: Global atmospheric budget of simple monocyclic aromatic
- 360 compounds, Atmos. Chem. Phys., 16, 6931-6947, https://doi.org/10.5194/acp-16-6931-2016, 2016.
- Cabrera-Perez, D., Taraborrelli, D., Lelieveld, J., Hoffmann, T., and Pozzer, A.: Global impact of monocyclic aromatics on
- tropospheric composition, Atmos. Chem. Phys. Discuss., https://doi.org/10.5194/acp-2017-928, 2017.
- Canagaratna, M.R., Jayne, J.T., Jimenez, J.L., Allan, J.D., Alfarra, M.R., Zhang, Q., Onasch, T.B., Drewnick, F., Coe, H.,
- Middlebrook, A., Delia, A., Williams, L.R., Trimborn, A.M., Northway, M.J., DeCarlo, P.F., Kolb, C.E., Davidovits, P.,
- Worsnop, D.R.: Chemical and microphysical characterization of ambient aerosols with the aerodyne aerosol mass
- 366 spectrometer. Mass Spectrom. Rev. 26, 185-222. https://doi.org/10.1002/mas.20115, 2007.
- Cubison, M. J., Ortega, A. M., Hayes, P. L., Farmer, D. K., Day, D., Lechner, M. J., Brune, W. H., Apel, E., Diskin, G. S.,
 - Fisher, J. A., Fuelberg, H. E., Hecobian, A., Knapp, D. J., Mikoviny, T., Riemer, D., Sachse, G. W., Sessions, W., Weber,
 - R. J., Weinheimer, A. J., Wisthaler, A., and Jimenez, J. L.: Effects of aging on organic aerosol from open biomass burning
 - smoke in aircraft and laboratory studies, Atmos. Chem. Phys., 11, 12049-12064, https://doi.org/10.5194/acp-11-12049-
- 371 **2011**, 2011.

369

- Day, D. A., Liu, S., Russell, L. M., and Ziemann, P. J.: Organonitrate group concentrations in submicron particles with high
- 373 nitrate and organic fractions in coastal southern California, Atmos. Environ., 44, 1970–1979,
- 374 https://doi.org/10.1016/j.atmosenv.2010.02.045, 2010.
- DeCarlo, P.F., Kimmel, J.R., Trimborn, A., Northway, M.J., Jayne, J.T., Aiken, A.C., Gonin, M., Fuhrer, K., Horvath, T.,
- Docherty, K.S., Worsnop, D.R., Jimenez, J.L.: Field-deployable, high-resolution, time-of-flight aerosol mass
- 377 spectrometer. Anal. Chem. 78, 8281-8289. https://doi.org/10.1021/ac061249n, 2006.

- Edwards, P. M.; Aikin, K. C.; Dube, W. P.; Fry, J. L.; Gilman, J. B.; de Gouw, J. A.; Graus, M. G.; Hanisco, T. F.; Holloway,
- J.; Hübler, G.; Kaiser, J.; Keutsch, F. N.; Lerner, B. M.; Neuman, J. A.; Parrish, D. D.; Peischl, J.; Pollack, I. B.;
- 380 Ravishankara, A. R.; Roberts, J. M.; Rverson, T. B.; Trainer, M.; Veres, P. R.; Wolfe, G. M.; Warneke, C.; Brown, S. S.;
- 381 Transition from high- to low-NOx control of night-time oxidation in the southeastern US. Nature Geoscienc, 10, (7), 490-
- 382 495. https://doi.org/10.1038/ngeo2976, 2017.
- Farmer, D.K., Matsunaga, A., Docherty, K.S., Surratt, J.D., Seinfeld, J.H., Ziemann, P.J., Jimenez, J.L.: Response of an aerosol
- mass spectrometer to organonitrates and organosulfates and implications for atmospheric chemistry. Proc. Natl. Acad.
- 385 Sci. 107, 6670-6675. https://doi.org/10.1073/pnas.0912340107, 2010.
- Fry, J. L., Brown, S. S., Middlebrook, A. M., Edwards, P. M., Campuzano-Jost, P., Day, D. A., Jimenez, J. L., Allen, H. M.,
- Ryerson, T. B., Pollack, I., Graus, M., Warneke, C., de Gouw, J. A., Brock, C. A., Gilman, J., Lerner, B. M., Dubé, W.
- P., Liao, J., and Welti, A.: Secondary organic aerosol (SOA) yields from NO3 radical + is oprene based on nighttime
- 389 aircraft power plant plume transects, Atmos. Chem. Phys., 18, 11663-11682, https://doi.org/10.5194/acp-18-11663-2018,
- 390 2018.

- 391 Fry, J.L., Draper, D.C., Barsanti, K.C., Smith, J.N., Ortega, J., Winkler, P.M., Lawler, M.J., Brown, S.S., Edwards, P.M.,
- 392 Cohen, R.C.: Secondary Organic Aerosol Formation and Organic Nitrate Yield from NO3 Oxidation of Biogenic
- 393 Hydrocarbons. Environ. Sci. Technol. 48, 11944–11953. https://doi.org/10.1021/es502204x, 2014.
- Fry, J.L., Draper, D.C., Zarzana, K.J., Campuzano-Jost, P., Day, D.A., Jimenez, J.L., Brown, S.S., Cohen, R.C., Kaser, L.,
 - Hansel, A., Cappellin, L., Karl, T., Hodzic Roux, A., Turnipseed, A., Cantrell, C., Lefer, B.L., Grossberg, N.:
- Observations of gas- and aerosol-phase organic nitrates at BEACHON-RoMBAS 2011. Atmos. Chem. Phys. 13, 8585-
- 397 8605. https://doi.org/10.5194/acp-13-8585-2013, 2013.
- Fry, J.L., Kiendler-Scharr, A., Rollins, A.W., Brauers, T., Brown, S.S., Dorn, H.P., Dubé, W.P., Fuchs, H., Mensah, A., Rohrer,
- F., Tillmann, R., Wahner, A., Wooldridge, P.J., Cohen, R. C.: SOA from limonene: Role of NO3 in its generation and
- 400 degradation. Atmos. Chem. Phys. 11, 3879-3894. https://doi.org/10.5194/acp-11-3879-2011, 2011.
- 401 Fry, J.L., Kiendlerscharr, A., Rollins, A.W., Wooldridge, P.J., Brown, S.S., Fuchs, H., Dube, W.P., Mensah, A., Dal Maso,
 - M., Tillmann, R.: Organic nitrate and secondary organic aerosol yield from NO 3 oxidation of β-pinene evaluated using
- 403 a gas-phase kinetics/aerosol partitioning model. Atmos. Chem. Phys. 9, 1431–1449. https://doi.org/10.5194/acp-9-1431-
- 404 **2009**, 2009.
- Griffin, R. J., Cocker, D. R., III, Flagan, R. C., and Seinfeld, J. H.: Organic aerosol formation from the oxidation of biogenic
- 406 hydrocarbons. J. Geophys. Res., 104, 3555–3567, https://doi.org/10.1029/1998jd100049, 1999.
- 407 Hallquist, M., Wängberg, I., Ljungström, E., Barnes, I., Becker, K.H.: Aerosol and product yields from NO3radical-initiated
- 408 oxidation of selected monoterpenes. Environ. Sci. Technol. 33, 553-559. https://doi.org/10.1021/es980292s, 1999.
- 409 Hao, L.Q., Kortelainen, A., Romakkaniemi, S., Portin, H., Jaatinen, A., Leskinen, A., Komppula, M., Miettinen, P., Sueper,
- D., Pajunoja, A., Smith, J.N., Lehtinen, K.E.J., Worsnop, D.R., Laaksonen, A., Virtanen, A.: Atmospheric submicron

- aerosol composition and particulate organic nitrate formation in a boreal forestland-urban mixed region. Atmos. Chem.
 Phys. 14, 13483-13495. https://doi.org/10.5194/acp-14-13483-2014, 2014.
- He, L.Y., Huang, X.F., Xue, L., Hu, M., Lin, Y., Zheng, J., Zhang, R., Zhang, Y.H.: Submicron aerosol analysis and organic
- source apportionment in an urban atmosphere in Pearl River Delta of China using high-resolution aerosol mass
- spectrometry. J. Geophys. Res. Atmos. 116, D12. https://doi.org/10.1029/2010JD014566, 2011.
- Huang, X.F., He, L.Y., Hu, M., Canagaratna, M.R., Sun, Y., Zhang, Q., Zhu, T., Xue, L., Zeng, L.W., Liu, X.G., Zhang, Y.H.,
- 417 Jayne, J.T., Ng, N.L., Worsnop, D.R.: Highly time-resolved chemical characterization of atmospheric submicron particles
- during 2008 Beijing Olympic games using an aerodyne high-resolution aerosol mass spectrometer. Atmos. Chem. Phys.
- 419 10, 8933-8945. https://doi.org/10.5194/acp-10-8933-2010, 2010.
- 420 Huang, X.F., He, L.Y., Xue, L., Sun, T.L., Zeng, L.W., Gong, Z.H., Hu, M., Zhu, T.: Highly time-resolved chemical
- characterization of atmospheric fine particles during 2010 Shanghai World Expo. Atmos. Chem. Phys. 12, 4897-4907.
- 422 https://doi.org/10.5194/acp-12-4897-2012, 2012.
- Huang, X.F., Xue, L., Tian, X.D., Shao, W.W., Sun, T. Le, Gong, Z.H., Ju, W.W., Jiang, B., Hu, M., He, L.Y.: Highly time-
- 424 resolved carbonaceous aerosol characterization in Yangtze River Delta of China: Composition, mixing state and
- 425 secondary formation. Atmos. Environ. 64, 200-207. https://doi.org/10.1016/j.atmosenv.2012.09.059, 2013.
- Jimenez, J. L., Jayne, J. T., Shi, Q., Kolb, C. E., Worsnop, D. R., Yourshaw, I., Seinfeld, J. H., Flagan, R. C., Zhang, X. F.,
- Smith, K. A., Morris, J. W., and Davidovits, P.: Ambient aerosol sampling using the aerodyne aerosol mass spectrometer,
- 428 J. Geophys. Res.-Atmos., 108, 447–457, https://doi.org/10.1029/2001JD001213, 2003.
- Kiendler-Scharr, A., Mensah, A. A., Friese, E., Topping, D., Nemitz, E., Prevot, A. S. H., Äijälä, M., Allan, J., Canonaco, F.,
- Canagaratna, M., Carbone, S., Crippa, M., Dall Osto, M., Day, D. A., De Carlo, P., Di Marco, C. F., Elbern, H., Eriksson,
- 431 A., Freney, E., Hao, L., Herrmann, H., Hildebrandt, L., Hillamo, R., Jimenez, J. L., Laaksonen, A., McFiggans, G., Mohr,
- 432 C., O'Dowd, C., Otjes, R., Ovadnevaite, J., Pandis, S. N., Poulain, L., Schlag, P., Sellegri, K., Swietlicki, E., Tiitta, P.,
- 433 Vermeulen, A., Wahner, A., Worsnop, D., and Wu, H. C.: Organic nitrates from night-time chemistry are ubiquitous in
- 434 the European submicron aerosol, Geophys. Res. Lett., 43, 7735–7744, https://doi:10.1002/2016GL069239, 2016.
- Lee, B.H., Mohr, C., Lopez-Hilfiker, F.D., Lutz, A., Hallquist, M., Lee, L., Romer, P., Cohen, R.C., Iyer, S., Kurten, T., Hu,
- W., Day, D.A., Campuzano-Jost, P., Jimenez, J.L., Xu, L., Ng, N.L., Guo, H., Weber, R.J., Wild, R.J., Brown, S.S., Koss,
- 437 A., de Gouw, J., Olson, K., Goldstein, A.H., Seco, R., Kim, S., McAvey, K., Shepson, P.B., Starn, T., Baumann, K.,
- 438 Edgerton, E.S., Liu, J., Shilling, J.E., Miller, D.O., Brune, W., Schobesberger, S., D'Ambro, E.L., Thornton, J.A.: Highly
- 439 functionalized organic nitrates in the southeast United States: Contribution to secondary organic aerosol and reactive
- 440 nitrogen budgets. Proc. Natl. Acad. Sci. 113, 1516-1521. https://doi.org/10.1073/pnas.1508108113, 2016.
- 441 Lelieveld, J., Gromov, S., Pozzer, A., Taraborrelli, D.: Global tropospheric hydroxyl distribution, budget and reactivity. Atmos.
- 442 Chem. Phys. 16, 12477-12493. https://doi.org/10.5194/acp-16-12477-2016, 2016.

- 443 Martínez, E.; Cabañas, B.; Aranda, A.; Martín, P.; Salgado, S.: Absolute Rate Coefficients for the Gas-Phase Reactions of
- NO3 Radical with a Series of Monoterpenes at T = 298 to 433 K. Journal of Atmospheric Chemistry, 33, (3), 265-282.
- 445 <u>https://doi.org/10.1023/A:1006178530211</u>, 1999.
- 446 Middlebrook, A.M., Bahreini, R., Jimenez, J.L., Canagaratna, M.R.: Evaluation of composition-dependent collection
- 447 efficiencies for the Aerodyne aerosol mass spectrometer using field data. Aerosol Sci. Technol. 46, 258-271.
- 448 <u>https://doi.org/10.1080/02786826.2011.620041</u>, 2012.
- Mohr, C., DeCarlo, P. F., Heringa, M. F., Chirico, R., Slowik, J. G., Richter, R., Reche, C., Alastuey, A., Querol, X., Seco, R.,
- 450 Peñuelas, J., Jiménez, J. L., Crippa, M., Zimmermann, R., Baltensperger, U., and Prévôt, A. S. H.: Identification and
- 451 quantification of organic aerosol from cooking and other sources in Barcelona using aerosol mass spectrometer data,
- 452 Atmos. Chem.Phys., 12, 1649–1665, https://doi.org/10.5194/acp-12-1649-2012, 2012.
- Nah, T., Sanchez, J., Boyd, C. M., and Ng, N. L.: Photochemical Aging of α-pinene and β-pinene Secondary Organic
- 454 Aerosol formed from Nitrate Radical Oxidation, Environ. Sci. Technol., 50, 222–231,
- 455 <u>https://doi:10.1021/acs.est.5b04594</u>, 2016.
- Ng, N. L., Brown, S. S., Archibald, A. T., Atlas, E., Cohen, R. C., Crowley, J. N., Day, D. A., Donahue, N. M., Fry, J. L.,
- 457 Fuchs, H., Griffin, R. J., Guzman, M. I., Herrmann, H., Hodzic, A., Iinuma, Y., Jimenez, J. L., Kiendler-Scharr, A., Lee,
- 458 B. H., Luecken, D. J., Mao, J., McLaren, R., Mutzel, A., Osthoff, H. D., Ouyang, B., Picquet-Varrault, B., Platt, U., Pye,
- 459 H. O. T., Rudich, Y., Schwantes, R. H., Shiraiwa, M., Stutz, J., Thornton, J. A., Tilgner, A., Williams, B. J., and Zaveri,
- 460 R. A.: Nitrate radicals and biogenic volatile organic compounds; oxidation, mechanisms, and organic aerosol, Atmos.
- 461 Chem. Phys., 17, 2103-2162, https://doi.org/10.5194/acp-17-2103-2017, 2017.
- 462 Ng, N. L., Canagaratna, M. R., Zhang, Q., Jimenez, J. L., Tian, J., Ulbrich, I. M., Kroll, J. H., Docherty, K.S., Chhabra, P.S.,
- Bahreini, R., Murphy, S.M., Seinfeld, J.H., Hildebrandt, L., Donahue, N.M., Decarlo, P.F., Lanz, V.A., Prévôt, A.S.H.,
- Dinar, E., Rudich, Y., Worsnop, D.R.: Organic aerosol components observed in Northern Hemispheric datasets from
- 465 Aerosol Mass Spectrometry. Atmos. Chem. Phys. 10, 4625-4641. https://doi.org/10.5194/acp-10-4625-2010, 2010.
- Ng, N. L., Kwan, A. J., Surratt, J. D., Chan, A. W. H., Chhabra, P. S., Sorooshian, A., Pye, H. O. T., Crounse, J. D., Wennberg,
 - P. O., Flagan, R. C., and Seinfeld, J. H.: Secondary organic aerosol (SOA) formation from reaction of isoprene with
 - nitrate radicals (NO3), Atmos. Chem. Phys., 8, 4117–4140, https://doi.org/10.5194/acp-8-4117-2008, 2008.
- 469 Pandolfi, M.; Querol, X.; Alastuey, A.; Jimenez, J. L.; Jorba, O.; Day, D.; Ortega, A.; Cubison, M. J.; Comerón, A.; Sicard,
- 470 M.; Mohr, C.; Prévôt, A. S. H.; Minguillón, M. C.; Pey, J.; Baldasano, J. M.; Burkhart, J. F.; Seco, R.; Peñuelas, J.; van
- 471 Drooge, B. L.; Artiñano, B.; Di Marco, C.; Nemitz, E.; Schallhart, S.; Metzger, A.; Hansel, A.; Lorente, J.; Ng, S.; Jayne,
- 472 J.: Szidat, S.: Effects of sources and meteorology on particulate matter in the Western Mediterranean Basin: An overview
- of the DAURE campaign. Journal of Geophysical Research: Atmospheres, 119, (8), 4978-5010.
- 474 https://10.1002/2013JD021079, 2014.

- Perraud, V., Bruns, E. A., Ezell, M. J., Johnson, S. N., Greaves, J., and Finlayson-Pitts, B. J.: Identification of organic nitrates
- in the NO3 radical initiated oxidation of α-pinene by atmospheric pressure chemical ionization mass spectrometry,
- 477 Environ. Sci. Technol., 44, 5887–5893. https://doi.org/10.1021/es1005658, 2010.
- 478 Rollins, A.W., Browne, E.C., Min, K.-E., Pusede, S.E., Wooldridge, P.J., Gentner, D.R., Goldstein, A.H., Liu, S., Day, D.A.,
- 479 Russell, L.M., Cohen, R.C.: Evidence for NOx Control over Nighttime SOA Formation. Science. 337, 1210-1212.
- 480 <u>https://doi.org/10.1126/science.1221520</u>, 2012.
- 481 Rollins, A. W., Kiendler-Scharr, A., Fry, J. L., Brauers, T., Brown, S. S., Dorn, H.-P., Dubé, W. P., Fuchs, H., Mensah, A.,
- Mentel, T. F., Rohrer, F., Tilmann, R., Wegener, R., Wooldridge, P. J., and Cohen, R. C.: Isoprene oxidation by nitrate
- radical: alkyl nitrate and secondary organic aerosol yields, Atmos. Chem. Phys., 9, 6685-6703,
- 484 https://doi.org/10.5194/acp-9-6685-2009, 2009.
- 485 Sato, K., Takami, A., Isozaki, T., Hikida, T., Shimono, A., Imamura, T.: Mass spectrometric study of secondary organic aerosol
- 486 formed from the photo-oxidation of aromatic hydrocarbons. Atmos. Environ. 44, 1080-1087.
- 487 <u>https://doi.org/10.1016/j.atmosenv.2009.12.013</u>, 2010.
- 488 Sobanski, N., Thieser, J., Schuladen, J., Sauvage, C., Song, W., Williams, J., Lelieveld, J., Crowley, J.N.: Day and night-time
- formation of organic nitrates at a forested mountain site in south-west Germany. Atmos. Chem. Phys. 17, 4115-4130.
- 490 <u>https://doi.org/10.5194/acp-17-4115-2017</u>, 2017.
- 491 Spittler, M., Barnes, I., Bejan, I., Brockmann, K.J., Benter, T., Wirtz, K.: Reactions of NO3 radicals with limonene and α-
- pinene: Product and SOA formation. Atmos. Environ. 40, 116–127. https://doi.org/10.1016/j.atmosenv.2005.09.093,
- 493 2006.
- 494 Sun, Y., Zhang, Q., Schwab, J.J., Yang, T., Ng, N.L., Demerjian, K.L.: Factor analysis of combined organic and inorganic
- 495 aerosol mass spectra from high resolution aerosol mass spectrometer measurements. Atmos. Chem. Phys. 12, 8537–8551.
- 496 <u>https://doi.org/10.5194/acp-12-8537-2012</u>, 2012.
- Teng, A.P., Crounse, J.D., Lee, L., St. Clair, J.M., Cohen, R.C., Wennberg, P.O.: Hydroxy nitrate production in the OH-
- 498 initiated oxidation of alkenes. Atmos. Chem. Phys. 139, 5367-5377. https://doi.org/10.5194/acp-15-4297-2015, 2015.
- Teng, A.P., Crounse, J.D., Wennberg, P.O.: Isoprene Peroxy Radical Dynamics. J. Am. Chem. Soc. 15, 4297-4316.
- 500 https://doi.org/10.1021/jacs.6b12838, 2017.
- 501 Wang, H.; Lu, K.; Chen, X.; Zhu, Q.; Chen, Q.; Guo, S.; Jiang, M.; Li, X.; Shang, D.; Tan, Z.; Wu, Y.; Wu, Z.; Zou, Q.; Zheng,
- 502 Y.; Zeng, L.; Zhu, T.; Hu, M.; Zhang, Y.: High N₂O₅ Concentrations Observed in Urban Beijing: Implications of a Large
- Nitrate Formation Pathway. Environmental Science & Technology Letters, 4, (10), 416-420.
- 504 <u>https://doi.10.1021/acs.estlett.7b00341</u>, 2018.
- Wang, M.; Zeng, L.; Lu, S.; Shao, M.; Liu, X.; Yu, X.; Chen, W.; Yuan, B.; Zhang, Q.; Hu, M.; Zhang, Z.: Development and
- validation of a cryogen-free automatic gas chromatograph system (GC-MS/FID) for online measurements of volatile
- organic compounds, 6, (23), 9424-9434. Analytical Methods, https://doi.10.1039/C4AY01855A, 2014.

- Xu, L., Guo, H., Boyd, C.M., Klein, M., Bougiatioti, A., Cerully, K.M., Hite, J.R., Isaacman-VanWertz, G., Kreisberg, N.M.,
- Knote, C., Olson, K., Koss, A., Goldstein, A.H., Hering, S. V., de Gouw, J., Baumann, K., Lee, S.-H., Nenes, A., Weber,
- 8.J., Ng, N.L.: Effects of anthropogenic emissions on aerosol formation from isoprene and monoterpenes in the
- 511 southeastern United States. Proc. Natl. Acad. Sci. 112, 37-42. https://doi.org/10.1073/pnas.1417609112, 2015a.
- Xu, L., Suresh, S., Guo, H., Weber, R.J., Ng, N.L.: Aerosol characterization over the southeastern United States using high-
- resolution aerosol mass spectrometry: Spatial and seasonal variation of aerosol composition and sources with a focus on
- organic nitrates. Atmos. Chem. Phys. 15, 7307-7336. https://doi.org/10.5194/acp-15-7307-2015, 2015b.
- 515 Xu, W., Sun, Y., Wang, Q., Du, W., Zhao, J., Ge, X., Han, T., Zhang, Y., Zhou, W., Li, J., Fu, P., Wang, Z., Worsnop, D.R.:
- Seasonal Characterization of Organic Nitrogen in Atmospheric Aerosols Using High Resolution Aerosol Mass
- 517 Spectrometry in Beijing, China. ACS Earth Sp. Chem. 1, 673–682. https://doi.org/10.1021/acsearthspacechem.7b00106,
- 518 2017.

- Yan, C., Nie, W., Äijälä, M., Rissanen, M.P., Canagaratna, M.R., Massoli, P., Junninen, H., Jokinen, T., Sarnela, N., Häme,
 - S.A.K., Schobesberger, S., Canonaco, F., Yao, L., Prévôt, A.S.H., Petäjä, T., Kulmala, M., Sipilä, M., Worsnop, D.R.,
- 521 Ehn, M.: Source characterization of highly oxidized multifunctional compounds in a boreal forest environment using
- 522 positive matrix factorization. Atmos. Chem. Phys. 16, 12715-12731. https://doi.org/10.5194/acp-16-12715-2016, 2016.
- Yuan, B., Hu, W. W., Shao, M., Wang, M., Chen, W. T., Lu, S. H., Zeng, L. M., and Hu, M.: VOC emissions, evolutions and
- 524 contributions to SOA formation at a receptor site in eastern China, Atmos. Chem. Phys., 13, 8815-8832,
- 525 <u>https://doi.org/10.5194/acp-13-8815-2013,2013.</u>
- 526 Zhang, Q., Jimenez, J.L., Canagaratna, M.R., Ulbrich, I.M., Ng, N.L., Worsnop, D.R., Sun, Y.: Understanding atmospheric
- organic aerosols via factor analysis of aerosol mass spectrometry: A review. Anal. Bioanal. Chem. 401, 3045-3067.
- 528 <u>https://doi.org/10.1007/s00216-011-5355-y</u>, 2011.
- 529 Zhang, Y.H., Su, H., Zhong, L.J., Cheng, Y.F., Zeng, L.M., Wang, X.S., Xiang, Y.R., Wang, J.L., Gao, D.F., Shao, M., Fan,
- 530 S.J., Liu, S.C.: Regional ozone pollution and observation-based approach for analyzing ozone-precursor relationship
- during the PRIDE-PRD2004 campaign. Atmos. Environ. 42, 6203-6218. https://doi.org/10.1016/j.atmosenv.2008.05.002,
- 532 2008.
- Zhu, B., Han, Y., Wang, C., Huang, X. F., Xia, S. Y., Niu, Y. B., Yin, Z. X, He, L.Y. :Understanding primary and secondary
- sources of ambient oxygenated volatile organic compounds in Shenzhen utilizing photochemical age-based
- parameterization method. Journal of Environmental Sciences, 75, 105-114. https://doi.org/10.1016/j.jes.2018.03.008,
- 536 2019.
- Zhu, Q., He, L.Y., Huang, X.F., Cao, L.M., Gong, Z.H., Wang, C., Zhuang, X., Hu, M.: Atmospheric aerosol compositions
- and sources at two national background sites in northern and southern China. Atmos. Chem. Phys. 16, 10283-10297.
- 539 https://doi.org/10.5194/acp-16-10283-2016, 2016.

Zhu, Q., Huang, X.-F., Cao, L.-M., Wei, L.-T., Zhang, B., He, L.-Y., Elser, M., Canonaco, F., Slowik, J. G., Bozzetti, C., El-Haddad, I., and Prévôt, A. S. H.: Improved source apportionment of organic aerosols in complex urban air pollution using the multilinear engine (ME-2), Atmos. Meas. Tech., 11, 1049-1060. https://doi.org/10.5194/amt-11-1049-2018, 2018.