Atmos. Chem. Phys. Discuss., 9, 26539–26575, 2009 www.atmos-chem-phys-discuss.net/9/26539/2009/ © Author(s) 2009. This work is distributed under the Creative Commons Attribution 3.0 License.



This discussion paper is/has been under review for the journal Atmospheric Chemistry and Physics (ACP). Please refer to the corresponding final paper in ACP if available.

# Evaluation of stratospheric chlorine chemistry for the Arctic spring 2005 using modelled and measured OCIO column densities

H. Oetjen<sup>1,2</sup>, F. Wittrock<sup>1</sup>, A. Richter<sup>1</sup>, M. P. Chipperfield<sup>3</sup>, T. Medeke<sup>1</sup>, N. Sheode<sup>1</sup>, B.-M. Sinnhuber<sup>1</sup>, M. Sinnhuber<sup>1</sup>, and J. P. Burrows<sup>1,4</sup>

Received: 20 October 2009 – Accepted: 17 November 2009 – Published: 10 December 2009

Correspondence to: A. Richter (richter@iup.physik.uni-bremen.de)

Published by Copernicus Publications on behalf of the European Geosciences Union.

# **ACPD**

9, 26539–26575, 2009

Evaluation of stratospheric chlorine chemistry for Arctic spring 2005

H. Oetjen et al.

Title Page

Abstract

Introduction

Conclusions

References

Tables

Figures

I4

ÞΙ





Back



Full Screen / Esc

Printer-friendly Version



<sup>&</sup>lt;sup>1</sup>University of Bremen, Institute of Environmental Physics, Bremen, Germany

<sup>&</sup>lt;sup>2</sup>University of Leeds, School of Chemistry, Leeds, UK

<sup>&</sup>lt;sup>3</sup>University of Leeds, School of Earth and Environment, Leeds, UK

<sup>&</sup>lt;sup>4</sup>Centre for Ecology and Hydrology, Wallingford, UK

#### **Abstract**

Chlorine dioxide, OCIO, column amounts retrieved from measurements of the SCIA-MACHY satellite instrument are presented and validated by comparison with simultaneous ground-based DOAS observations. In addition, the measurements are compared to model calculations taking into account the photochemical change along the light path.

Although OCIO does not participate directly in the destruction of ozone, its accurate measurement as well as modelling is crucial to understand the highly perturbed chlorine chemistry in the polar vortices. SCIAMACHY OCIO slant columns retrieved during spring 2005 have been quantitatively validated by comparison with slant columns retrieved from measurements made in Ny-Ålesund (79° N, 12° E), Summit (73° N, 38° W) and Bremen (53° N, 9° E). Overall, good agreement is found.

OCIO slant column densities modelled with a set of stacked box models and considering the light path through the atmosphere are also included in this comparison. The model predictions differ significantly from the measured quantities. OCIO amounts are underestimated for conditions of strong chlorine activation and at large solar zenith angles. Sensitivity studies for several parameters in the stacked box model have been performed and it is inferred that using the chemistry known to date, the observed OCIO cannot be adequately reproduced within the range of uncertainties given for the various model parameters.

#### 1 Introduction

One of the most important issues in atmospheric science remains the understanding of the stratospheric ozone depletion, especially, in polar regions and its response to environmental policy and global climate change (WMO, 2007). In the dark, cold polar winter, reservoir chlorine species of primarily anthropogenic origin are converted to radicals or their precursors by means of heterogeneous reactions taking place on

# **ACPD**

9, 26539–26575, 2009

Evaluation of stratospheric chlorine chemistry for Arctic spring 2005

H. Oetjen et al.

Title Page

Abstract Introduction

Conclusions References

Tables Figures

I ← ▶I

← Back Close

Full Screen / Esc

Printer-friendly Version



the surface of polar stratospheric cloud (PSC) particles. During this process, NO<sub>x</sub> (nitric oxide NO and nitrogen dioxide NO<sub>2</sub>) is trapped in the PSCs as nitric acid HNO<sub>3</sub> hindering the restoration of reservoir species like chlorine nitrate. The temperature threshold for the formation of PSCs is about 195 K and hence they can usually only be 5 observed in the winter-time polar stratosphere. The species formed on the surfaces are e.g. Cl<sub>2</sub> and HOCl. In spring, photolysis releases the chlorine radicals initiating the catalytic destruction of ozone resulting in the so-called ozone hole over the springtime pole (e.g. Chubachi, 1984; Farman et al., 1985). Within this context, the CIO-BrO-cycle is an efficient ozone destruction mechanism in the lower polar stratosphere (Yung et al., 1980; McElroy et al., 1986; Lary, 1997). In one of the channels of the BrO+ClO reaction chlorine dioxide OCIO is produced:

$$BrO+ClO \rightarrow Br+OClO$$
. (R1)

Reaction (R1) is thought to be the main production mechanism for atmospheric OCIO (Friedl and Sander, 1989; Tung et al., 1986) and assuming that the photolysis primarily leads to O+ClO results in a null cycle for ozone destruction.

The first measurements of atmospheric OCIO were performed by Solomon et al. (1987a) by means of ground-based UV-visible spectroscopy over Antarctica followed by several other studies for the Southern Hemisphere (e.g. Sanders et al., 1993; Kreher et al., 1996; Frieß et al., 2005) but also for the Arctic (e.g. Solomon et al., 1988; Perner et al., 1994; Gil et al., 1996; Otten et al., 1998; Tørnkvist et al., 2002) and at mid-latitudes (Aliwell et al., 1997; Richter et al., 1999). The same spectroscopic technique has been applied for balloon and air-borne measurements in order to retrieve profile information of OCIO (e.g. Wahner et al., 1989; Schiller et al., 1990; Pommereau and Piguard, 1994; Renard et al., 1997; Riviere et al., 2003)

The first satellite-based remote sensing of OCIO became available with the launch of the Global Ozone Monitoring Experiment (GOME-1) in April 1995. These data have been used extensively for OCIO studies (Burrows et al., 1999; Wagner et al., 2001, 2002; Kühl et al., 2004a, b; Richter et al., 2005). GOME-1 OCIO measurements were

# **ACPD**


9, 26539–26575, 2009

**Evaluation of** stratospheric chlorine chemistry for Arctic spring 2005

H. Oetjen et al.

Title Page

Introduction



Conclusions References **Tables Figures** Close Back Full Screen / Esc Printer-friendly Version Interactive Discussion



followed by observations from the Scanning Imaging Spectrometer for Atmospheric Cartography (SCIAMACHY) on ENVISAT (Kühl, 2005; Kühl et al., 2008) and also by OSIRIS on the Odin satellite (Krecl et al., 2006). Recently, the global presence of night-time OCIO has been detected in stellar occultation measurements performed by the GOMOS instrument which also operates on ENVISAT (Fussen et al., 2006).

Other species of the active chlorine family measured in the stratosphere are chlorine monoxide CIO through remote sensing (Solomon et al., 2000), and in-situ measurements (e.g. Brune and Anderson, 1986; Pierson et al., 1999; Avallone and Toohey, 2001; Vogel et al., 2003) and its dimer Cl<sub>2</sub>O<sub>2</sub> (Stimpfle et al., 2004; von Hobe et al., 2005). Extensive measurements of CIO from space have been provided by the MLS instruments on UARS and AURA and the SMR instrument on Odin (e.g. Barret et al., 2006; Berthet et al., 2005; Santee et al., 2008).

This study focuses on measurements in northern spring 2005. The Arctic winter 2004/2005 was characterised by extremely cold temperatures in the stratosphere (see e.g. Feng et al. (2007a) and references therein). In contrast to the previous years of SCIAMACHY observations (see Fig. 1 for a monthly average of the OCIO columns), a large and also persistent vortex developed in the Northern Hemisphere, leading to chlorine activation and large OCIO signals.

The aims of this study are to describe the retrieval of OCIO columns from SCIA-MACHY observations, to validate them with ground-based measurements, and to compare modelled and measured OCIO columns. In addition, the origins of the differences between measurements and model have been investigated. The manuscript is organised as follows: Sect. 2 describes the technique used for retrieving the OCIO columns for the three different data sets. Sections 3 and 4 are dedicated to the validation of the SCIAMACHY OCIO columns. The solar zenith angle dependence of the OCIO columns is investigated in Sect. 5. In Sect. 6, the sensitivity of the chemistry model to various parameters is tested and discussed. This study is then summarised in Sect. 7.

#### **ACPD**

9, 26539–26575, 2009

Evaluation of stratospheric chlorine chemistry for Arctic spring 2005

H. Oetjen et al.

Title Page

Abstract Introduction

Conclusions References

Tables Figures

I ← ▶I

← Back Close

Full Screen / Esc

Printer-friendly Version



#### Data sets

Comparisons of different measurements of OCIO with each other or with model predictions require the following issues to be taken adequately into account:

- the photolysis of OCIO, which in daylight is rapid,
- the changing column and profile during twilight,
  - the change of solar zenith angle (SZA) along the line of sight,
  - low signal to noise of the remote sensing of solar scattered radiation at large SZAs.

The comparison is best performed for the slant column densities. The slant column is the absorber density integrated along the light path of the instrument. Although the viewing geometry of the satellite- and ground-based measurements are very different, the air mass factors (AMF), which are the ratio between the slant column densities and the vertical column densities, yield similar values at large solar zenith angles. The AMF modelled for the same vertical profile (model OCIO profile for Ny-Ålesund on 4 March, for a description of the models see Sect. 2.3) for the two observation geometries agree within 4% in the SZA range between 89° and 91° and by ~13% at 80° SZA. Consequently, the slant column densities of OCIO from the different platforms can be compared directly. The modelled OCIO profiles are also converted to slant column densities for the given observational geometry assuming Arctic background conditions for the aerosol in the radiative transfer calculations. In the following, the three data sets used in this study are described.

#### 2.1 SCIAMACHY

The SCIAMACHY (SCanning Imaging Absorption spectroMeter for Atmospheric CartograpHY) instrument is a spectrometer designed to measure sunlight, transmitted,

# **ACPD**

9, 26539-26575, 2009

**Evaluation of** stratospheric chlorine chemistry for Arctic spring 2005

H. Oetjen et al.

Introduction

References

**Figures** 

M

Close



Title Page **Abstract** Conclusions Tables **Back** Full Screen / Esc

Printer-friendly Version



reflected and scattered by the Earth's atmosphere or surface in the ultraviolet, visible and near-infrared wavelength region (240 nm–2380 nm) at a moderate spectral resolution (0.2 nm–1.5 nm) (Bovensmann et al., 1999; Burrows et al., 1995). SCIAMACHY was launched on ENVISAT into a sun-synchronous orbit on 1 March 2002 having an equator crossing time of 10:00 a.m. LT (local time) (descending node). Global coverage is obtained within six days at the equator and within one day at 70° latitude in spring. The spatial resolution varies between 30 km×30 km and 240 km×30 km depending on location and season.

Interpretation of the satellite measurements is complicated by the rapid photochemistry of OCIO combined with the sun-synchronous orbit of the satellite. Along the satellite orbit, the solar zenith angle varies with latitude leading to a latitude dependent change in photolysis rates and thus OCIO amounts. In order to facilitate systematic validation with ground-based measurements, the OCIO amounts retrieved from the satellite over the stations are therefore compared with the OCIO column measured from the ground at the time of satellite-overpass.

The observed spectra are analysed with the well-known Differential Optical Absorption Spectroscopy (DOAS) method (see e.g. Solomon et al., 1987b). The fitting procedure, in a window from 365 to 389 nm, includes in addition to the OCIO cross section (Kromminga et al., 2003) and a polynomial for the compensation of broad-band features, the nitrogen dioxide  $NO_2$  (Vandaele et al., 2003), and the oxygen dimer  $O_4$  (Hermans et al., 1999) absorption cross sections as well as a rotational Raman scattering cross section (Vountas et al., 1998). A solar irradiance measurement is chosen as the background spectrum. Additional corrections have to be included to account for under-sampling and the polarisation sensitivity of the instrument. As an individual measurement of SCIAMACHY has only a very short exposure time and therefore limited signal-to-noise at low sun, all measurements within 200 km of a station are averaged over a day. The resulting fitting quality for OCIO is illustrated in Fig. 2. The overall accuracy of the averaged slant columns is estimated to be about 30% or higher.

#### **ACPD**

9, 26539–26575, 2009

Evaluation of stratospheric chlorine chemistry for Arctic spring 2005

H. Oetjen et al.





Printer-friendly Version

#### **Ground-based measurements: BREDOM**

The BREDOM (Bremian DOAS Network for Atmospheric Measurements) is a groundbased network of high-quality UV/visible spectrometers for atmospheric observations that has been set up by the Institute of Environmental Physics (IUP), University of Bre-5 men, Germany. The instruments are NDSC/NDACC-approved (Aliwell et al., 2002; Vandaele et al., 2005). The temperature-stabilised spectrometers are equipped with cooled CCD detectors. The spectral resolution is ~0.5–0.8 nm and about 7 to 12 detector pixels cover the full width at half maximum depending on the individual instrumental set-up. The instruments are connected to a multi-axis telescope via a quartz-fibre bundle and are described in more detail elsewhere (Richter et al., 1999; Wittrock et al., 2004; Heckel et al., 2005). In this study, only measurements of light scattered in the zenith are used. The measurement sites include Ny-Ålesund (Svalbard, 79° N, 12° E), Summit (Greenland, 73° N, 38°) and Bremen (Germany, 53° N, 9° E).

Similar settings for the retrieval and the same algorithm as for the SCIAMACHY data are applied to the ground-based spectra to retrieve the OCIO slant columns. A measurement recorded at a small solar zenith angle is used as the reference or background spectrum for the whole time series i.e. the measurement at a given SZA is divided by this spectrum of solar scattered radiation. It is assumed that there is no OCIO present in the background spectrum. A fit example for an OCIO slant column density of about 4×10<sup>14</sup> molecules cm<sup>-2</sup> measured in Ny-Ålesund on 19 February is presented in Fig. 2.

The spectral fit error is usually below 10% at 90° SZA (1  $\sigma$  error). This includes uncertainties introduced by spectral interferences of the different absorption cross sections, by the Ring effect, which results in in-filling of Fraunhofer lines and is produced by the inelastic rotational Raman scattering on air molecules, and by the wavelength calibration of the cross sections. The fit error increases towards smaller SZAs. Not included are systematic errors e.g. uncertainties in the absorption cross section of OCIO. The overall accuracy is about 20% at 90° SZA. The precision is much better. For most

#### **ACPD**

9, 26539–26575, 2009

**Evaluation of** stratospheric chlorine chemistry for Arctic spring 2005

H. Oetjen et al.

Title Page **Abstract** Introduction Conclusions References **Tables Figures** Close

Back

Full Screen / Esc

Printer-friendly Version



spectra, used in this study, the detection limit is smaller than  $5 \times 10^{13}$  molecules cm<sup>-2</sup> at  $90^{\circ}$  SZA.

#### 2.3 Modelling

The ground-based measurements and SCIAMACHY OCIO are compared to modelled slant columns. These are calculated in three steps: First of all, the results of the three-dimensional (3-D) chemical transport model SLIMCAT (Chipperfield, 1999) are extracted on a daily basis at 12:00 UT over the stations and thereafter, in a second step, used to initialise a set of one-dimensional (1-D) photochemical stacked box models to obtain absorber profiles for the individual species at high temporal resolution. More details can be found in Sinnhuber et al. (2002, 2005) where an almost identical model is used to simulate stratospheric bromine chemistry.

The OCIO profiles as a function of solar zenith angle are then used to derive slant column densities for the ground-based observation geometry. This third step is accomplished with the full-spherical radiative transfer model SCIATRAN (Rozanov et al., 2001, 2005), which includes the correct treatment of the photochemistry along the line of sight, i.e. the change of concentration of the absorber with local SZA is taken into account when the light path is simulated. This so-called photochemical enhancement is necessary for photo-labile substances with a short lifetime such as OCIO. It has been shown before that SCIATRAN is suitable to interpret ground-based scattered sunlight measurements up to a SZA of 93° (Wittrock et al., 2004; Hendrick et al., 2006; Wagner et al., 2007).

#### 3 Validation

In the following comparison, for SCIAMACHY data, all pixels with their centre within a radius of 200 km around the station are used and then the average SZA is given. The ground-based measurements are averaged over 2° SZA, i.e. ±1° SZA around the

# **ACPD**

9, 26539–26575, 2009

Evaluation of stratospheric chlorine chemistry for Arctic spring 2005

H. Oetjen et al.

Title Page

Abstract Introduction

Conclusions References

Tables Figures

I₫

Þ١

4



Back



Full Screen / Esc

Printer-friendly Version



SCIAMACHY SZA. The modelled columns on the other hand are calculated at the exact angle.

Figure 3 shows the OCIO slant columns for spring 2005 over Ny-Ålesund and Summit. Note that the SZA of the SCIAMACHY measurements is changing over the time series since the overpass takes place at a fixed time close to the local noon. Therefore, the variation in OCIO during this time period is mainly caused by the decreasing SZA and the associated increased photolysis rate of OCIO.

In Ny-Alesund, apart from the first few days, the agreement between ground-based and satellite-measured OCIO columns is excellent. As SZAs are rather large this early in year and in addition due to the rapid changes in photochemistry, only few photons are available reducing the signal to noise and introducing large scatter in the individual data of the ground-based measurements.

It should be noted that although the radiative transfer model simulations consider the photochemical enhancement, the 1-D model cannot reproduce possible horizontal gradients along the light path which can result from varying chlorine activation or different air mass origins. In contrast, the ground-based and satellite-based measurements in fact probe the atmosphere several hundred kilometres away from the ground station. The exact location of the probed air in turn depends on the position of the sun but is approximately the same for SCIAMACHY and the ground-based instrument: In polar spring, the sun is always located towards the south resulting in a shift of the measurement volume into this direction. In addition, as the SCIAMACHY data is averaged within a radius around the ground station and as there is a lack of measurements towards the polar night, i.e. the north, the majority of the measurements within this circle is shifted southward to smaller SZAs for days early in the year increasing the effect of the solar azimuth. A similar effect can be observed for the ground-based data: The averaging over a 2° range of SZAs results in a bias of the presented data to lower SZAs. In Ny-Ålesund, the SZA of 90° is only reached from 18 February onwards, but the time series already starts on 13 February indicating that the SZA for these days is rather at the lower limit of the accepted range given by the SCIAMACHY measurement.

#### **ACPD**

9, 26539–26575, 2009

Evaluation of stratospheric chlorine chemistry for Arctic spring 2005

H. Oetjen et al.







Over Summit, the agreement is only fair and variable. The ground-based measurements are up to 50% larger than the SCIAMACHY data whereas SCIAMACHY columns agree rather well with the modelled OCIO amounts, although the large peak on 3 January is missed. On the other hand, to the end of the chlorine activation the qualitative agreement between model and satellite is excellent despite the fact that measurements are already close to the detection limit: Note the slight enhancement in OCIO in the beginning of March. Also the decrease of OCIO on 13 February is captured by the model but unfortunately missed by the ground-based measurement due to some equipment problems on these days.

#### **OCIO** over Bremen

When the polar vortex becomes deformed and elongated it is possible that chlorineactivated air masses are transported to mid-latitudes. This provides an opportunity to detect OCIO above Bremen as well. In Fig. 4, the ground-based and modelled data presented at 90° SZA are compared, including the SCIAMACHY data which was taken at much smaller SZAs and the corresponding modelled data at the time of overflight. As the OCIO signal is small under these conditions, the SCIAMACHY data had to be normalised by subtraction of measurements over the Pacific to remove small instrumental drifts. Several episodes with enhanced OCIO are apparent in the data sets and excellent agreement is found between measurements and model results with differences around 1×10<sup>13</sup> molecules cm<sup>-2</sup> or less.

It is interesting to note that despite the relatively high sun, SCIAMACHY detects enhanced OCIO over Bremen during vortex excursions at SZAs as small as 65°. This illustrates the low detection limit of the measurements in spite of the offset problems which necessitate normalisation of the data. Unfortunately, the ground-based instrument in Bremen is not sensitive enough to detect these low amounts of OCIO present at these small SZAs, but modelled OCIO columns reproduce the observations from

# **ACPD**

9, 26539–26575, 2009

**Evaluation of** stratospheric chlorine chemistry for Arctic spring 2005

H. Oetjen et al.

Introduction

References

**Figures** 

Close



satellite. This is confirmation for the ability of the model to accurately reproduce OCIO columns at high sun.

#### SZA dependence of OCIO

For the SCIAMACHY validation, only the OCIO data at the time of the satellite overpass was used and very good agreement between model and measurements was found (within  $\sim 4 \times 0^{13}$  molecules cm<sup>-2</sup> at Ny-Ålesund,  $\sim 6 \times 10^{13}$  molecules cm<sup>-2</sup> at Summit, and  $\sim 1 \times 10^{13}$  molecules cm<sup>-2</sup> at Bremen for SZAs < 90° and for chlorine activated air masses only). However, it is also interesting and conventional to investigate the agreement between model and ground-based measurements at different SZAs.

In 2005 Ny-Ålesund was positioned well inside the vortex until 18 March. Figure 5 shows the ground-based and modelled OCIO slant columns for different SZAs. The general evolution of the chlorine activation, as well as the AM/PM-variation, is captured correctly by the model. In both data sets individual events like the peak on 24 February are also picked up. However, the model generally underestimates the OCIO columns. This effect increases towards larger SZA but also with increasing chlorine activation. On average, over the time period of strong chlorine activation until 8 March, the modelled columns are too low by about 10% at 88° SZA, about 20% at 90° and about 30% at 92° SZA. This is interpreted as indicating missing chemistry in the model, either related to photochemistry at low sun or to the formation of OCIO, which seems to be underestimated. The next section will investigate these model and measurement differences by examining the sensitivity of the results towards changes in certain model parameters.

#### Model studies

The box model simulations as well as the initialisation of it, presented in Sects. 3 to 5, were performed using the JPL 2002 (Sander et al., 2003) recommendations for the 26549

#### **ACPD**

9, 26539–26575, 2009

**Evaluation of** stratospheric chlorine chemistry for Arctic spring 2005

H. Oetjen et al.



















Full Screen / Esc

Printer-friendly Version



kinetic and photochemical parameters including the reaction of BrONO<sub>2</sub> with O(<sup>3</sup>P) (Soller et al., 2001).

Uncertainties in chemistry models originate from the limited accuracy of our knowledge of:

- the involved rate and equilibrium constants
- the absorption cross sections and quantum yields
- the photolysis frequencies of molecules
- the initialisation amount of trace species in the model
- the meteorology

Recently, several sensitivity studies of stratospheric chlorine chemistry suggested the need for adjusting some of the reaction rates as well as the absorption cross sections and consequently the photolysis rates of certain gases. These will be discussed in the following sections. The JPL recommendations have partly been updated (Sander et al., 2006, in future referred to as JPL 2006). Here, sensitivity tests are performed for the stacked box model simulations only and not for the simulation of the radiative transfer since it has been shown before that SCIATRAN is suitable to interpret ground-based scattered sunlight measurements up to a SZA of 93° (Wittrock et al., 2004; Hendrick et al., 2006; Wagner et al., 2007). Several scenarios will be investigated. The focus is on two days in Ny-Ålesund, i.e. 24 February with very high OCIO columns and 4th March with moderate chlorine activation. At 90° SZA, the measurements exceed the modelled columns by 30% on 24 February and by about 40% on 4 March, respectively.

# 6.1 CIO-dimer cycle chemistry

Comparisons of OCIO measurements with model results are rather sparse (e.g. Butz et al., 2007; Fussen et al., 2006). Studies mainly concentrate on the simulation of

# **ACPD**

9, 26539-26575, 2009

Evaluation of stratospheric chlorine chemistry for Arctic spring 2005

H. Oetjen et al.

Title Page

Abstract

Introduction

Conclusions

References

Tables

Figures

4

...

4

•

Back

Close

Full Screen / Esc

Printer-friendly Version



measured CIO (e.g. Schofield et al., 2008), sometimes in combination with Cl<sub>2</sub>O<sub>2</sub> measurements (e.g. von Hobe et al., 2005) testing the CIO-dimer cycle chemistry. In general, it has been found that modelled chlorine monoxide is too low (e.g. Pierson et al., 1999; Solomon et al., 2000). Alongside the CIO-BrO catalytic cycle, the CIO-dimer cycle is a very efficient ozone depleting mechanism which is initiated by the CIO-self-reaction. The main product has been shown to be in the form of chlorine peroxide CIOOCI, which is the most stable one of the three possible isomers of the molecule Cl<sub>2</sub>O<sub>2</sub>. In future, Cl<sub>2</sub>O<sub>2</sub> refers to CIOOCI unless stated otherwise. The CIO-dimer Cl<sub>2</sub>O<sub>2</sub> is thermally decomposed in the presence of a third body M:

$$CIO+CIO \stackrel{M}{\leftrightarrow} Cl_2O_2$$
 (R2)

or removed by photolysis:

$$Cl_2O_2 + h\nu \rightarrow Cl + ClOO$$
. (R3)

To increase the CIO and hence the OCIO concentrations, the partitioning within the active chlorine family  $\text{CIO}_{x}$  (i.e.  $\text{CIO}+\text{Cl}_{2}\text{O}_{2}$ ) has to be shifted in favour of the CIO. This can be achieved in three ways: Either by increasing the photolysis rate or by speeding up the thermal decomposition of  $\text{Cl}_{2}\text{O}_{2}$  or by decreasing the forward rate constant of Reaction (R2).

The JPL 2002/2006 recommendations for the ClOOCI absorption cross section are an average of several values (Cox and Hayman, 1988; Burkholder et al., 1990; Permien et al., 1988; DeMore and Tschuikow-Roux, 1990). Some studies (Huder and DeMore, 1995; Pope et al., 2007) obtain significantly lower values in the tail region (see Fig. 5 in von Hobe et al., 2007) and overall, the spectra disagree by a factor of up to 20. The recent study by Chen et al. (2009) confirmed the absorption cross section as obtained by Burkholder at al. (1990). Here, the extremes are tested: The Pope et al. (2007) cross section is the smallest available and the Burkholder et al. (1990) absorption cross section represents the upper limit of the set. Both have been extended to longer wavelengths by a log-linear extrapolation. The impact of using the different absorption

# **ACPD**

9, 26539–26575, 2009

Evaluation of stratospheric chlorine chemistry for Arctic spring 2005

H. Oetjen et al.

Title Page

Abstract Introduction

Conclusions References

Tables Figures

- ■

•

Back

Close

Full Screen / Esc

Printer-friendly Version



cross sections for Cl<sub>2</sub>O<sub>2</sub> in modelled OCIO slant columns are large (see Fig. 6): up to 12% at 90° SZA for the Burkholder et al. cross section and up to -36% for the Pope et al. (2007) values (see Table 1). However, the change in absorption cross section causes simply an offset relative to the original model and does not explain the diurnal behaviour of the OCIO.

During the daytime, at smaller SZA, photolysis dominates over the thermal decomposition of Cl<sub>2</sub>O<sub>2</sub>. However, with increasing SZAs, the thermal decomposition becomes more important. Several laboratory studies determining the equilibrium constant between CIO and Cl<sub>2</sub>O<sub>2</sub> are available (Basco and Hunt, 1979; Cox and Hayman, 1988; Horowitz et al., 1994; Nickolaisen et al., 1994; Plenge et al., 2005; Bröske and Zabel, 2006). The JPL 2002/2006 recommendations are an average of Cox and Hayman (1988) and Nickolaisen et al. (1994), which were then extrapolated to the temperatures prevailing in the atmosphere. The recent photo-ionisation mass spectroscopy study by Plenge et al. (2005) suggests that the CIOOCI is by a factor of 0.3 less stable than previously assumed. This observation is confirmed at atmospheric temperatures by several studies based on air-borne in-situ measurements (Brune et al., 1991; Pierson et al., 1999; Avallone and Toohey, 2001; Stimpfle et al., 2004; von Hobe et al., 2005) and night-time Odin satellite/Osiris measurements (Berthet et al., 2005). By changing the equilibrium constant to the most recent value obtained by Bröske and Zabel (2006), a maximum increase in OCIO of 3% at 90° SZA is achieved. As expected, the difference increases towards larger SZAs.

Another way to shift the partitioning within the  $\mathrm{Cl_y}$  family in favour of CIO in the model simulations is achieved by decreasing the forward rate constant for the three-body formation of  $\mathrm{Cl_2O_2}$ . JPL 2006 presents an average of Bloss et al. (2001), Nickolaisen et al. (1994), and Trolier et al. (1990). The more recent study by Boakes et al. (2005) rather increased the rate for this reaction. However, adjusting the rate constant to the lower limit of the JPL recommendations increases the OCIO column by 5% at 90° SZA and yields similar values to using Nickolaisen et al. (1994) alone.

#### **ACPD**

9, 26539–26575, 2009

Evaluation of stratospheric chlorine chemistry for Arctic spring 2005

H. Oetjen et al.





Printer-friendly Version

Schofield et al. (2008) retrieved a possible range for the combinations of the three model parameters from airborne measurements of CIO and they propose using a decreased forward rate constant for the Cl<sub>2</sub>O<sub>2</sub> formation in combination with a smaller equilibrium constant in comparison to the JPL recommendations. Von Hobe et 5 al. (2007) also reviewed the available laboratory references as well as rate theory calculations for the equilibrium constant between CIO and Cl<sub>2</sub>O<sub>2</sub>. They concluded that the best overall consistency with atmospheric observations as well as rate theory calculations can be found for the combination of the photolysis rates based on the Cl<sub>2</sub>O<sub>2</sub> absorption cross section in the range of Burkholder et al. (1990) and JPL 2006, the equilibrium constant by Plenge et al. (2005), and the Cl<sub>2</sub>O<sub>2</sub> formation rate constant by Nickolaisen et al. (1994). Although OCIO columns are enhanced by up to 20%, this is still not sufficient to explain the ground observations of OCIO, reported in this study (see Fig. 6).

# **BrO-CIO cycle chemistry**

As the amount of BrO determines how much OCIO is produced (Schiller and Wahner, 1996), the implementation of the correct bromine load of the atmosphere is a crucial parameter for accurate modelling of the chlorine chemistry. Generally, the inorganic bromine loading is believed to originate from a combination of long-lived bromine species with contribution of ~16 ppt<sub>v</sub> (ppt<sub>v</sub>: parts per trillion by volume hereafter referred to as ppt) and very short-lived bromine source gases of 3 to 8 ppt (WMO, 2007). In the model, the overall Br<sub>v</sub> (=Br+BrO+BrONO<sub>2</sub>+HOBr+BrCl+HBr) volumne mixing ratio is 21 ppt which is achieved by scaling methyl bromide CH<sub>3</sub>Br to represent all bromine sources. This can underestimate the bromine load in the lower stratosphere (Hendrick et al., 2007; Theys et al., 2007; Schofield et al., 2006; Feng et al., 2007b). In order to test the effects towards the Br<sub>v</sub> initialisation, the profiles of the individual bromine species are scaled to yield a maximum Br<sub>v</sub> loading of 24 ppt or 18 ppt. The difference on the OCIO columns is symmetrical around the reference simulation with


#### **ACPD**

9, 26539–26575, 2009

**Evaluation of** stratospheric chlorine chemistry for Arctic spring 2005

H. Oetjen et al.

Title Page



















Full Screen / Esc

Printer-friendly Version



14% at 90° and it shows only a slight SZA dependence. This is still far off the required increase of OCIO by 30%.

The JPL 2006 recommendations for the BrO cross section were updated from the one reported by Wahner et al. (1988) to the high-resolution data set by Wilmouth et <sub>5</sub> al. (1999) resulting in negligible effects of less than 1% in the OCIO concentration. Bromine chloride BrCl is the product in one of the three channels of the BrO+ClOreaction. It is the main inorganic bromine species during the night in periods of chlorine activation (Sinnhuber et al., 2002). On the basis of a night-time OCIO profile measurement, Canty et al. (2005) suggest an increase in the BrCl yield from 7% to 11% is required. This value is consistent with the error bars of 63% of the rate constant at 195 K given by JPL 2002/2006. Atkinson et al. (2000) found a constant partitioning of 8% for this yield over a wide temperature range motivating Sinnhuber et al. (2002) to increase the rate constants of all three branches. As expected, changes in the rates of the directly involved reactions lead to the most dramatic effects of up to 84% and -33% for increasing all or just one rate constant, respectively. However the increase and decrease in the OCIO column densities stay constant over a SZA range of up to about 91° resulting in much poorer agreement between model simulation and the measurements at local noon.

Increasing the photolysis rate of BrCl will shift the partitioning of bromine to active forms such as BrO during daytime but would also cause a faster increase of BrO in the morning. The model takes into account the temperature dependence of the BrCl absorption cross section as suggested by Maric et al. (1994). Tellinghuisen (2003) reports the largest of the available cross sections with a peak height exceeding Maric et al. (1994) by about 2.5% around 375 nm whereas the cross section by Hubinger and Nee (1995) is about 3.5% smaller in this wavelength region. Since the absorption cross sections exhibit a rather smooth distribution with wavelength, a simple scaling by 5% seems to be appropriate in order to simulate larger cross section. However, this increase changes the OCIO column densities by only 1%.

# **ACPD**

9, 26539–26575, 2009

**Evaluation of** stratospheric chlorine chemistry for Arctic spring 2005

H. Oetjen et al.

Title Page


Introduction

References

**Figures** 

Close







#### 6.3 Further tests of the modelled OCIO sensitivity

The absorption cross sections for OCIO at a temperature of 204 K, recommended by JPL 2002/06, are taken from Wahner et al. (1987). The DOAS fits of the measurements presented here are performed applying the cross sections by Kromminga et al. (2003) at 213 K. Kromminga et al. (2003) report band peaks about 8% smaller than Wahner et al. leading to a constant offset in the slant column densities for OCIO when applied in the modelling.

An accurate knowledge of the temperature in the model simulations is crucial since it determines whether chlorine will be activated or not. It is therefore possible that the temperature of an air mass at a higher spatial resolution might locally drop below the threshold for the formation of PSCs. Such effects are missed by the coarser vertical resolution of the model profile. In order to test the sensitivity of the simulations towards the temperature, a constant offset of 3 K has been subtracted. Decreasing the temperature, increases the vertical extent of the layer where chlorine activation is possible leading to higher concentrations of OCIO of up to 9% at 90° SZA.

Changes in the ground albedo in the model also have minor impacts of only about 2%. As expected, the photolysis of OCIO increases and consequently the concentration decreases towards larger albedo. However, this does not influence the SZA dependence of the OCIO columns up to 91° SZA. Furthermore, the photolysis rates of the box model calculated for OCIO have been checked for consistency with SCIATRAN which includes full treatment of multiple scattering. The rates of the two models agree within 3%. Also, reducing NO<sub>2</sub> by 5% to impede the formation of the reservoir species chlorine nitrate yields a negligible effect.

#### 6.4 Discussion

Table 1 summarises the contributions from the different scenarios to the OCIO slant column densities at 90° SZA for the two days. The SZA dependence is presented only for 24 February in Fig. 6.

#### **ACPD**

9, 26539–26575, 2009

Evaluation of stratospheric chlorine chemistry for Arctic spring 2005

H. Oetjen et al.

Title Page

Abstract Introduction

Conclusions References

Tables Figures

I₫

►I

•

•

Back

Close

Full Screen / Esc

Printer-friendly Version



Adjusting the rate constant of the BrO+ClO-reaction has the largest influence on the OClO but introduces only an offset in the data. However, to reproduce the measurements a scaling is needed since the columns agree for low SZAs. In summary, none of the selected individual scenarios can fully explain the diurnal variation of the OClO observations or the absolute values at high SZAs. In the following, some possible additional mechanisms are discussed although implementations in the model are beyond the scope of this study.

Laboratory measurements have shown that OCIO evaporates from ice surfaces via heterogeneous reactions after being exposed to CIO radicals (McKeachie et al., 2004). It is suggested that this release is initiated by the formation of the CIO  $\cdot$  H<sub>2</sub>O radical complex (Francisco and Sander, 1995; Galvez and Gomez, 2007). This could potentially increase the OCIO columns.

Thornton et al. (2003, 2005) report measurements of CIO in the lowermost stratosphere at high latitude regions. They suggest heterogeneous chlorine activation on cold particulate surfaces as water-rich background aerosols containing sulphate and nitrate.

A chlorine species neglected in the model is  $\operatorname{Cl}_2$ . If significant amounts of active chlorine are stored in the form of this molecule, then this would give rise to an additional source of a SZA dependent formation of CIO and consequently OCIO in the model. However, the explicit treatment of  $\operatorname{Cl}_2$  would mainly increase the morning concentrations of OCIO but leave the afternoon concentrations unchanged.

Possible roles of the two other  $\mathrm{Cl_2O_2}$  isomers chloryl chloride  $\mathrm{ClClO_2}$  and chlorine chlorite  $\mathrm{ClOClO}$  have been discussed in the literature before (Plenge et al., 2004; Bloss et al., 2001). Although these two species are much less stable than  $\mathrm{ClOOCl}$ , an additional source for  $\mathrm{OClO}$  could arise from their photolysis.

# **ACPD**

9, 26539–26575, 2009

Evaluation of stratospheric chlorine chemistry for Arctic spring 2005

H. Oetjen et al.

Title Page

Abstract Introduction

Conclusions References

Tables Figures

I ◀ ▶I

■ Back Close

Printer-friendly Version

Full Screen / Esc



#### Summary

The measurements, described in this study, are the first validation attempt of the OCIO retrieved from SCIAMACHY observations made by comparison with ground-based remote sensing DOAS measurements. The agreement is excellent and OCIO could even be detected over the mid-latitude station Bremen during vortex excursions. It can be concluded that SCIAMACHY is delivering OCIO slant column amounts with high accuracy and can thus be used to study the long-term evolution of stratospheric chlorine loading.

The SLIMCAT-initialised stacked box model simulations of OCIO show very good qualitative agreement with the measurements but underestimate the measured amount of OCIO, in particular at low sun and large chlorine activation. Differences can be 40% or more. The modelled amount of OCIO can be varied by changing the chemistry in the model within the uncertainties of absorption cross-sections and rate coefficients. In addition to the overall underestimation, the model does not capture the magnitude of the OCIO variation as a function of SZA. None of the sensitivity studies performed leads to a result which was in good agreement with the measurements with respect to the SZA dependence of the OCIO column. From the model simulations of the OCIO behaviour. it can be concluded that our knowledge of the physical and chemical processing within the vortex is not sufficient to explain the OCIO behaviour adequately. This implies that the chlorine chemistry and its relevant mechanisms for the formation of OCIO taking into account the range of the accuracies of the laboratory kinetics are not completely understood. Further research especially for the key rate constants of the chemical and photochemical reactions involving the chlorine oxides is needed.

Further validation of SCIAMACHY OCIO in the Southern Hemisphere using groundbased measurements and comparisons with models will provide more information with respect to our understanding of the OCIO sources and sinks and related halogen chemistry. A comparison of OCIO retrieved with GOME-1 and the new GOME-2 data in the

#### **ACPD**

9, 26539–26575, 2009

**Evaluation of** stratospheric chlorine chemistry for Arctic spring 2005


H. Oetjen et al.


Introduction

References

**Figures** 

Close







period of overlapping measurements would be valuable to produce consolidated data sets.

Acknowledgements. The setup of the BREDOM stations has been funded in parts by the German Federal Ministry of Education and Research (BMBF), the German Aerospace Agency (DLR), the European Union, the University of Bremen and the State of Bremen. The SCIA-MACHY scientific support in Bremen has been funded by the DLR. The authors thank the staff of the Koldewey station in Ny-Ålesund and of the Summit station in Greenland for their support. SCIAMACHY spectra were provided by ESA through DFD/DLR. Parts of this study were funded by the European Union through the GEOMON project and by ESA through the TASTE project.

#### References

Aliwell, S. R., Jones, R. L., and Fish, D. J.: Mid-latitude observations of the seasonal variation of BrO, 1. Zenith-sky measurements, Geophys. Res. Lett., 24, 1195–1198, 1997.

Aliwell, S. R., Van Roozendael, M., Johnston, P. V., Richter, A., Wagner, T., Arlander, D. W., Burrows, J. P., Fish, D. J., Jones, R. L., Tørnkvist, K. K., Lambert, J. C., Pfeilsticker, K., and Pundt, I.: Analysis for BrO in zenith-sky spectra: An intercomparison exercise for analysis improvement, J. Geophys. Res.-Atmos., 107(20), 4199, doi:10.1029/2001jd000329, 2002.

Atkinson, R., Baulch, D. L., Cox, R. A., Hampson, R. F., Kerr, J. A., Rossi, M. J., and Troe, J.: Evaluated kinetic and photochemical data for atmospheric chemistry: Supplement VIII, halogen species – IUPAC Subcommittee on Gas Kinetic Data Evaluation for Atmospheric Chemistry, J. Phys. Chem. Ref. Data, 29, 167–266, 2000.

Avallone, L. M. and Toohey, D. W.: Tests of halogen photochemistry using in situ measurements of CIO and BrO in the lower polar stratosphere, J. Geophys. Res.-Atmos., 106, 10411–10421, 2001.

Barret, B., Ricaud, P., Santee, M. L., Attie, J. L., Urban, J., Le Flochmoen, E., Berthet, G., Murtagh, D., Eriksson, P., Jones, A., de la Noe, J., Dupuy, E., Froidevaux, L., Livesey, N. J., Waters, J. W., and Filipiak, M. J.: Intercomparisons of trace gases profiles from the Odin/SMR and Aura/MLS limb sounders, J. Geophys. Res.-Atmos., 111, 11, D21302, doi:10.1029/2006jd007305, 2006.

Basco, N. and Hunt, J. E.: Mutual Combination of CIO Radicals, Int. J. Chem. Kinet., 11, 649–664, 1979.

# **ACPD**

9, 26539–26575, 2009

Evaluation of stratospheric chlorine chemistry for Arctic spring 2005

H. Oetjen et al.

Title Page

**Abstract** 

Introduction

Conclusions

References

Tables

Figures

14

►I

4



Back



Full Screen / Esc

**Printer-friendly Version** 



- Berthet, G., Ricaud, P., Lefevre, F., Le Flochmoen, E., Urban, J., Barret, B., Lautie, N., Dupuy, E., De la Noe, J., and Murtagh, D.: Nighttime chlorine monoxide observations by the Odin satellite and implications for the CIO/Cl<sub>2</sub>O<sub>2</sub> equilibrium, Geophys. Res. Lett., 32(5), L11812, doi:10.1029/2005gl022649, 2005.
- 5 Bloss, W. J., Nickolaisen, S. L., Salawitch, R. J., Friedl, R. R., and Sander, S. P.: Kinetics of the CIO self-reaction and 210 nm absorption cross section of the CIO dimer, J. Phys. Chem. A. 105, 11226–11239, 2001.
  - Boakes, G., Mok, W. H. H., and Rowley, D. M.: Kinetic studies of the CIO plus CIO association reaction as a function of temperature and pressure, Phys. Chem. Chem. Phys., 7, 4102-4113, 2005.
  - Bovensmann, H., Burrows, J. P., Buchwitz, M., Frerick, J., Noel, S., Rozanov, V. V., Chance, K. V., and Goede, A. P. H.: SCIAMACHY: Mission objectives and measurement modes. J. Atmos. Sci., 56, 127-150, 1999.
  - Bröske, R. and Zabel, F.: Thermal decomposition of ClOOCI, J. Phys. Chem. A. 110, 3280-3288, 2006,
  - Brune, W. H. and Anderson, J. G.: In situ observations of midlatitude stratospheric CIO and BrO, Geophys. Res. Lett., 13, 1391-1394, 1986.
  - Brune, W. H., Anderson, J. G., Toohey, D. W., Fahey, D. W., Kawa, S. R., Jones, R. L., McKenna, D. S., and Poole, L. R.: The potential for ozone depletion in the Arctic polar stratosphere, Science, 252, 1260-1266, 1991.
  - Burkholder, J. B., Orlando, J. J., and Howard, C. J.: Ultraviolet-Absorption Cross-Section of Cl<sub>2</sub>O<sub>2</sub> between 210 and 410 nm, J. Phys. Chem., 94, 687–695, 1990.
  - Burrows, J. P., Holzle, E., Goede, A. P. H., Visser, H., and Fricke, W.: SCIAMACHY Scanning Imaging Absorption Spectrometer for Atmospheric Chartography, Acta Astronaut., 35, 445-451, 1995.
  - Burrows, J. P., Weber, M., Buchwitz, M., Rozanov, V., Ladstatter-Weissenmayer, A., Richter, A., DeBeek, R., Hoogen, R., Bramstedt, K., Eichmann, K. U., and Eisinger, M.: The global ozone monitoring experiment (GOME): Mission concept and first scientific results, J. Atmos. Sci., 56, 151–175, 1999.
- Butz, A., Bösch, H., Camy-Peyret, C., Dorf, M., Engel, A., Payan, S., and Pfeilsticker, K.: Observational constraints on the kinetics of the CIO-BrO and CIO-CIO ozone loss cycles in the Arctic winter stratosphere, Geophys. Res. Lett., 34(5), L05801, doi:10.1029/2006gl028718, 2007.

9, 26539–26575, 2009

**Evaluation of** stratospheric chlorine chemistry for Arctic spring 2005

H. Oetjen et al.

Title Page

Abstract Conclusions **Tables Back** 

**Figures** 

References

Introduction





Full Screen / Esc

Printer-friendly Version



- Canty, T., Riviere, E. D., Salawitch, R. J., Berthet, G., Renard, J. B., Pfeilsticker, K., Dorf, M., Butz, A., Bosch, H., Stimpfle, R. M., Wilmouth, D. M., Richard, E. C., Fahey, D. W., Popp, P. J., Schoeberl, M. R., Lait, L. R., and Bui, T. P.: Nighttime OCIO in the winter Arctic vortex, J. Geophys. Res.-Atmos., 110, 1–13, 2005.
- 5 Chen, H. Y., Lien, C. Y., Lin, W. Y., Lee, Y. T., and Lin, J. J.: UV Absorption Cross Sections of ClOOCI Are Consistent with Ozone Degradation Models, Science, 324, 781–784, doi:10.1126/science.1171305, 2009.
  - Chipperfield, M. P.: Multiannual simulations with a three-dimensional chemical transport model, J. Geophys. Res.-Atmos., 104, 1781–1805, 1999.
- Chubachi, S.: Preliminary result of ozone observations at Syowa station from February 1982 to January 1983, Mem. Natl. Inst. Polar Res., 34, 13–19, 1984.
  - Cox, R. A. and Hayman, G. D.: The Stability and Photochemistry of Dimers of the CIO Radical and Implications for Antarctic Ozone Depletion, Nature, 332, 796–800, 1988.
  - DeMore, W. B. and Tschuikow-Roux, E.: Ultraviolet-Spectrum and Chemical-Reactivity of the CIO Dimer, J. Phys. Chem., 94, 5856–5860, 1990.
  - Farman, J. C., Gardiner, B. G., and Shanklin, J. D.: Large losses of total ozone in Antarctica reveal seasonal ClO<sub>x</sub>/NO<sub>x</sub> interaction, Nature, 315, 207–210, 1985.
  - Feng, W., Chipperfield, M. P., Davies, S., von der Gathen, P., Kyro, E., Volk, C. M., Ulanovsky, A., and Belyaev, G.: Large chemical ozone loss in 2004/2005 Arctic winter/spring, Geophys. Res. Lett., 34(6), L09803, doi:10.1029/2006gl029098, 2007a.
  - Feng, W., Chipperfield, M. P., Dorf, M., Pfeilsticker, K., and Ricaud, P.: Mid-latitude ozone changes: studies with a 3-D CTM forced by ERA-40 analyses, Atmos. Chem. Phys., 7, 2357–2369, 2007,
    - http://www.atmos-chem-phys.net/7/2357/2007/.
- Francisco, J. S. and Sander, S. P.: Existence of a Chlorine Oxide and Water (CIOH<sub>2</sub>O) Radical Complex, J. Am. Chem. Soc., 117, 9917–9918, 1995.
- Friedl, R. R. and Sander, S. P.: Kinetics and Product Studies of the Reaction CIO+BrO Using Discharge-Flow Mass-Spectrometry, J. Phys. Chem., 93, 4756–4764, 1989.
- Frieß, U., Kreher, K., Johnston, P. V., and Platt, U.: Ground-based DOAS measurements of stratospheric trace gases at two Antarctic stations during the 2002 ozone hole period, J. Atmos. Sci., 62, 765–777, 2005.
- Fussen, D., Vanhellemont, F., Dodion, J., Bingen, C., Mateshvili, N., Daerden, F., Fonteyn, D., Errera, Q., Chabrillat, S., Kyrola, E., Tamminen, J., Sofieva, V., Hauchecorne, A.,

9, 26539–26575, 2009

Evaluation of stratospheric chlorine chemistry for Arctic spring 2005

H. Oetjen et al.



Title Page

Abstract Introduction

Conclusions References

Tables Figures

I ← I

Back Close
Full Screen / Esc

Printer-friendly Version



- Dalaudier, F., Bertaux, J. L., Renard, J. B., Fraisse, R., d'Andon, O. F., Barrot, G., Guirlet, M., Mangin, A., Fehr, T., Snoeij, P., and Saavedra, L.: A global OCIO stratospheric layer discovered in GOMOS stellar occultation measurements, Geophys. Res. Lett., 33, L13815, doi:10.1029/2006GL026406, 2006.
- Galvez, O. and Gomez, P. C.: An ab initio study on the structure and energetics of the CIO hydrates, Chem. Phys. Lett., 448, 16–23, doi:10.1016/j.cplett.2007.09.072, 2007.
  - Gil, M., Puentedura, O., Yela, M., Parrondo, C., Jadhav, D. B., and Thorkelsson, B.: OCIO, NO<sub>2</sub> and O<sub>3</sub> total column observations over Iceland during the winter 1993/94., Geophys. Res. Lett., 23, 3337–3340, 1996.
- Heckel, A., Richter, A., Tarsu, T., Wittrock, F., Hak, C., Pundt, I., Junkermann, W., and Burrows, J. P.: MAX-DOAS measurements of formaldehyde in the Po-Valley, Atmos. Chem. Phys., 5, 909–918, 2005,

http://www.atmos-chem-phys.net/5/909/2005/.

- Hendrick, F., Van Roozendael, M., Kylling, A., Petritoli, A., Rozanov, A., Sanghavi, S., Schofield, R., von Friedeburg, C., Wagner, T., Wittrock, F., Fonteyn, D., and De Mazière, M.: Intercomparison exercise between different radiative transfer models used for the interpretation of ground-based zenith-sky and multi-axis DOAS observations, Atmos. Chem. Phys., 6, 93–108, 2006,
  - http://www.atmos-chem-phys.net/6/93/2006/.
- Hendrick, F., Van Roozendael, M., Chipperfield, M. P., Dorf, M., Goutail, F., Yang, X., Fayt, C., Hermans, C., Pfeilsticker, K., Pommereau, J.-P., Pyle, J. A., Theys, N., and De Mazière, M.: Retrieval of stratospheric and tropospheric BrO profiles and columns using ground-based zenith-sky DOAS observations at Harestua, 60°N, Atmos. Chem. Phys., 7, 4869–4885, 2007, http://www.atmos-chem-phys.net/7/4869/2007/.
- Hermans, C., Vandaele, A. C., Carleer, M., Fally, S., Colin, R., Jenouvrier, A., Coquart, B., and Merienne, M. F.: Absorption cross-sections of atmospheric constituents: NO<sub>2</sub>, O<sub>2</sub>, and H<sub>2</sub>O, Environ. Sci. Pollut. R., 6, 151–158, 1999.
  - Horowitz, A., Crowley, J. N., and Moortgat, G. K.: Temperature-Dependence of the Product Branching Ratios of the ClO Self-Reaction in Oxygen, J. Phys. Chem., 98, 11924–11930, 1994.
  - Hubinger, S. and Nee, J. B.: Absorption-Spectra of Cl<sub>2</sub>, Br<sub>2</sub> and BrCl between 190 nm and 600 nm, J. Photoch. Photobio. A, 86, 1–7, 1995.
  - Huder, K. J. and DeMore, W. B.: Absorption Cross-Sections of the CIO Dimer, J. Phys. Chem.,

#### **ACPD**

9, 26539–26575, 2009

Evaluation of stratospheric chlorine chemistry for Arctic spring 2005

H. Oetjen et al.











Full Screen / Esc

**Printer-friendly Version** 



- 99, 3905–3908, 1995.
- Krecl, P., Haley, C. S., Stegman, J., Brohede, S. M., and Berthet, G.: Retrieving the vertical distribution of stratospheric OCIO from Odin/OSIRIS limb-scattered sunlight measurements, Atmos. Chem. Phys., 6, 1879–1894, 2006,
- http://www.atmos-chem-phys.net/6/1879/2006/. Kreher, K., Keys, J. G., Johnston, P. V., Platt, U., and Liu, X
- Kreher, K., Keys, J. G., Johnston, P. V., Platt, U., and Liu, X.: Ground-based measurements of OCIO and HCl in austral spring 1993 at Arrival Heights, Antarctica, Geophys. Res. Lett., 23, 1545–1548, 1996.
- Kromminga, H., Orphal, J., Spietz, P., Voigt, S., and Burrows, J. P.: New measurements of OCIO absorption cross-sections in the 325–435 nm region and their temperature dependence between 213 and 293 K, J. Photoch. Photobio. A, 157, 149–160, 2003.
- Kühl, S., Dornbrack, A., Wilms Grabe, W., Sinnhuber, B. M., Platt, U., and Wagner, T.: Observational evidence of rapid chlorine activation by mountain waves above northern Scandinavia, J. Geophys. Res.-Atmos., 109, 1–18, 2004a.
- Kühl, S., Wilms-Grabe, W., Beirle, S., Frankenberg, C., Grzegorski, M., Hollwedel, J., Khokhar, F., Kraus, S., Platt, U., Sanghavi, S., von Friedeburg, C., and Wagner, T.: Stratospheric chlorine activation in the Arctic winters 1995/96–2001/02 derived from GOME OCIO measurements, Adv. Space Res., 34, 798–803, 2004b.
  - Kühl, S.: Quantifying Stratospheric Chlorine Chemistry by the Satellite Spectrometers GOME and SCIAMACHY, Dr. rer. nat., Institute of Environmental Physics, University of Heidelberg, Heidelberg, 2005.
  - Kühl, S., Pukite, J., Deutschmann, T., Platt, U., and Wagner, T.: SCIAMACHY limb measurements of NO<sub>2</sub>, BrO and OCIO. Retrieval of vertical profiles: Algorithm, first results, sensitivity and comparison studies, Adv. Space Res., 42, 1747–1764, doi:10.1016/j.asr.2007.10.022, 2008.
  - Lary, D. J.: Catalytic Destruction of Stratospheric Ozone, J. Geophys. Res., 102, 21515–21526, 1997.
  - Maric, D., Burrows, J. P., and Moortgat, G. K.: A Study of the UV-Visible Absorption-Spectra of Br<sub>2</sub> and BrCl, J. Photoch. Photobio. A, 83, 179–192, 1994.
  - McElroy, M. B., Salawitch, R. J., Wofsy, S. C., and Logan, J. A.: Reduction of Antarctic ozone due to synergistic interactions of chlorine and bromine, Nature, 321, 759–762, 1986.
  - McKeachie, J. R., Appel, M. F., Kirchner, U., Schindler, R. N., and Benter, T.: Observation of a heterogeneous source of OCIO from the reaction of CIO radicals on ice, J. Phys. Chem. B,

9, 26539–26575, 2009

Evaluation of stratospheric chlorine chemistry for Arctic spring 2005

H. Oetjen et al.

Title Page

Abstract Introduction

Conclusions References

Tables Figures

I◀







Back

Close

Full Screen / Esc

**Printer-friendly Version** 



- 108, 16786–16797, 2004.
- Nickolaisen, S. L., Friedl, R. R., and Sander, S. P.: Kinetics and Mechanism of the CIO+CIO Reaction - Pressure and Temperature Dependences of the Bimolecular and Termolecular Channels and Thermal-Decomposition of Chlorine Peroxide, J. Phys. Chem., 98, 155–169, 1994.
- Otten, C., Ferlemann, F., Platt, U., Wagner, T., and Pfeilsticker, K.: Groundbased DOAS UV/visible measurements at Kiruna (Sweden) during the SESAME winters 1993/94 and 1994/95, J. Atmos. Chem., 30, 141-162, 1998.
- Permien, T., Vogt, R., and Schindler, R. N.: Mechanisms of Gas Phase-Liquid Phase Chemical Transformations, in: Air Pollution Report #17, edited by: Cox, R. A., Environmental Research Program of the CEC, Brussels, 1988.
- Perner, D., Roth, A., and Klüpfel, T.: Groundbased measurements of stratospheric OCIO, NO<sub>2</sub>, and O<sub>3</sub> at Søndre Strømfjord in winter 1991/92, Geophys. Res. Lett., 21, 1367–1370, 1994.
- Pierson, J. M., McKinney, K. A., Toohey, D. W., Margitan, J., Schmidt, U., Engel, A., and Newman, P. A.: An investigation of CIO photochemistry in the chemically perturbed arctic vortex, J. Atmos. Chem., 32, 61-81, 1999.
- Plenge, J., Flesch, R., Kühl, S., Vogel, B., Muller, R., Stroh, F., and Ruhl, E.: Ultraviolet photolysis of the CIO dimer, J. Phys. Chem. A, 108, 4859-4863, doi:10.1021/jp049690, 2004.
- Plenge, J., Kühl, S., Vogel, B., Muller, R., Stroh, F., von Hobe, M., Flesch, R., and Ruhl, E.: Bond strength of chlorine peroxide, J. Phys. Chem. A, 109, 6730-6734, doi:10.1021/jp044142h, 2005.
- Pommereau, J. P. and Piquard, J.: Ozone and nitrogen dioxide vertical distributions by UVvisible solar occultation from balloons, Geophys. Res. Lett., 21, 1227-1230, 1994.
- Pope, F. D., Hansen, J. C., Bayes, K. D., Friedl, R. R., and Sander, S. P.: Ultraviolet absorption spectrum of chlorine peroxide, ClOOCI, J. Phys. Chem. A, 111, 4322-4332, doi:10.1021/jp067660w, 2007.
- Renard, J. B., Lefevre, F., Pirre, M., Robert, C., and Huguenin, D.: Verticle profile of night-time stratospheric OCIO, J. Atmos. Chem., 26, 65-76, 1997.
- Richter, A., Eisinger, M., Ladstätter-Weißenmayer, A., and Burrows, J. P.: DOAS Zenith sky observations: 2. Seasonal variation of BrO over Bremen (53°N) 1994–1995, J. Atmos. Chem. 32, 83–99, 1999.
- Richter, A., Wittrock, F., Weber, M., Beirle, S., Kühl, S., Platt, U., Wagner, T., Wilms-Grabe, W., and Burrows, J. P.: GOME observations of stratospheric trace gas distributions during the

9, 26539–26575, 2009

**Evaluation of** stratospheric chlorine chemistry for Arctic spring 2005

H. Oetjen et al.

Title Page Introduction **Abstract** Conclusions References **Tables** 

**Back** 

Full Screen / Esc

**Figures** 

Close

Printer-friendly Version



- splitting vortex event in the Antarctic winter of 2002, Part I: Measurements, J. Atmos. Sci., 62, 778–785, 2005.
- Riviere, E. D., Pirre, M., Berthet, G., Renard, J. B., Taupin, F. G., Huret, N., Chartier, M., Knudsen, B., and Lefevre, F.: On the interaction between nitrogen and halogen species in the Arctic polar vortex during THESEO and THESEO 2000, J. Geophys. Res.-Atmos., 108, 8311, doi:10.1029/2002JD002082, 2002.
- Rozanov, A., Rozanov, V., and Burrows, J. P.: A numerical radiative transfer model for a spherical planetary atmosphere: combined differential-integral approach involving the Picard iterative approximation, J. Quant. Spectrosc. Ra., 69, 491–512, 2001.
- Rozanov, A., Rozanov, V., Buchwitz, M., Kokhanovsky, A., and Burrows, J. P.: SCIATRAN 2.0 A new radiative transfer model for geophysical applications in the 175–2400 nm spectral region, Adv. Space Res., 36, 1015–1019, doi:10.1016/j.asr.2005.03.012, 2005.
- Sander, S. P., Friedel, R. R., Golden, D. M., Kurylo, M. J., Huie, R. E., Orkin, V. L., Moortgat, G. K., Ravishankara, A. R., Kolb, C. E., Molina, M. J., and Finlayson-Pitts, B. J.: Chemical Kinetics and Photochemical Data for Use in Atmospheric Studies Evaluation Number 14, Jet Propulsion Laboratory, California Institute of Technology, Pasadena, California, 2003.
- Sander, S. P., Friedel, R. R., Golden, D. M., Kurylo, M. J., Moortgat, G. K., Keller-Rudek, H., Wine, P. H., Ravishankara, A. R., Kolb, C. E., Molina, M. J., Finlayson-Pitts, B. J., Huie, R. E., and Orkin, V. L.: Chemical Kinetics and Photochemical Data for Use in Atmospheric Studies Evaluation Number 15, Jet Propulsion Laboratory, California Institute of Technology, Pasadena, California, 2006.

20

- Sanders, R. W., Solomon, S., Smith, J. P., Perliski, L., Miller, H. L., Mount, G. H., Keys, J. G., and Schmeltekopf, A. L.: Visible and near-ultraviolet spectroscopy at McMurdo Station, Antarctica 9. Observations of OCIO from April to October 1991, J. Geophys. Res., 98, 7219–7228, 1993.
- Santee, M. L., MacKenzie, I. A., Manney, G. L., Chipperfield, M. P., Bernath, P. F., Walker, K. A., Boone, C. D., Froidevaux, L., Livesey, N. J., and Waters, J. W.: A study of stratospheric chlorine partitioning based on new satell., 113(25), D12307, doi:10.1029/2007jd009057, 2008.
- Schiller, C., Wahner, A., Platt, U., Dorn, H. P., Callies, J., and Ehhalt, D. H.: Near UV atmospheric absorption measurements of column abundances during Airborne Arctic Stratospheric Expedition, January–February 1989: 2. OCIO observations, Geophys. Res. Lett., 17, 501–504, 1990.
- Schiller, C. and Wahner, A.: Comment on "Stratospheric OCIO measurements as a poor

#### **ACPD**

9, 26539–26575, 2009

Evaluation of stratospheric chlorine chemistry for Arctic spring 2005

H. Oetjen et al.

Title Page

Abstract Introduction

Conclusions References

Tables Figures

- ◀

•

Back

Close

Full Screen / Esc

Printer-friendly Version



- quanitatative indicator of chlorine activation", Geophys. Res. Lett., 23, 1053–1054, 1996.
- Schofield, R., Johnston, P. V., Thomas, A., Kreher, K., Connor, B. J., Wood, S., Shooter, D., Chipperfield, M. P., Richter, A., von Glasow, R., and Rodgers, C. D.: Tropospheric and stratospheric BrO columns over Arrival Heights, Antarctica, 2002, J. Geophys. Res.-Atmos., 111(14), D22310, doi:10.1029/2005jd007022, 2006.
- Schofield, R., Frieler, K., Wohltmann, I., Rex, M., von Hobe, M., Stroh, F., Koch, G., Peter, T., Canty, T., Salawitch, R., and Volk, C. M.: Polar stratospheric chlorine kinetics from a self-match flight during SOLVE-II/EUPLEX, Geophys. Res. Lett., 35(6), L01807, doi:10.1029/2007gl031740, 2008.
- Sinnhuber, B. M., Arlander, D. W., Bovensmann, H., Burrows, J. P., Chipperfield, M. P., Enell, C. F., Frieß, U., Hendrick, F., Johnston, P. V., Jones, R. L., Kreher, K., Mohamed-Tahrin, N., Muller, R., Pfeilsticker, K., Platt, U., Pommereau, J. P., Pundt, I., Richter, A., South, A. M., Tørnkvist, K. K., Van Roozendael, M., Wagner, T., and Wittrock, F.: Comparison of measurements and model calculations of stratospheric bromine monoxide. J. Geophys. Res.-Atmos., 107, 4398, doi:10.1029/2001JD000940, 2002.
  - Sinnhuber, B. M., Rozanov, A., Sheode, N., Afe, O. T., Richter, A., Sinnhuber, M., Wittrock, F., Burrows, J. P., Stiller, G. P., von Clarmann, T., and Linden, A.: Global observations of stratospheric bromine monoxide from SCIAMACHY, Geophys. Res. Lett., 32, L20810, doi:10.1029/2005GL023839, 2005.
- Soller, R., Nicovich, J. M., and Wine, P. H.: Temperature-dependent rate coefficients for the reactions of  $Br(^2P_{3/2})$ ,  $Cl(^2P_{3/2})$ , and  $O(^3P_J)$  with  $BrONO_2$ , J. Phys. Chem. A, 105, 1416– 1422, 2001.
  - Solomon, P., Barrett, J., Connor, B., Zoonematkermani, S., Parrish, A., Lee, A., Pyle, J., and Chipperfield, M.: Seasonal observations of chlorine monoxide in the stratosphere over Antarctica during the 1996–1998 ozone holes and comparison with the SLIMCAT threedimensional model, J. Geophys. Res.-Atmos., 105, 28979–29001, 2000.
  - Solomon, S., Mount, G. H., Sanders, R. W., and Schmeltekopf, A. L.: Visible Spectroscopy at McMurdo Station, Antarctica – 2. Observations of OCIO, J. Geophys. Res., 92, 8329–8338, 1987a.
- 30 Solomon, S., Schmeltekopf, A. L., and Sanders, R. W.: On the Interpretation of Zenith Sky Absorption Measurements, J. Geophys. Res., 92, 8311-8319, 1987b.
  - Solomon, S., Mount, G. H., Sanders, R. W., Jakoubek, R. O., and Schmeltekopf, A. L.: Observations of the nighttime abundance of OCIO in the winter stratosphere above Thule.

9, 26539–26575, 2009

**Evaluation of** stratospheric chlorine chemistry for Arctic spring 2005

H. Oetjen et al.

Title Page

**Abstract** Conclusions **Tables** 



Introduction

References

**Figures** 







Full Screen / Esc

**Printer-friendly Version** 



- Greenland, Science, 242, 550-555, 1988.
- Stimpfle, R. M., Wilmouth, D. M., Salawitch, R. J., and Anderson, J. G.: First measurements of ClOOCI in the stratosphere: The coupling of ClOOCI and ClO in the Arctic polar vortex, J. Geophys. Res.-Atmos., 109(16), D03301, doi:10.1029/2003jd003811, 2004.
- <sup>5</sup> Tellinghuisen, J.: Precise equilibrium constants from spectrophotometric data: BrCl in Br<sub>2</sub>/Cl<sub>2</sub> gas mixtures, J. Phys. Chem. A, 107, 753–757, doi:10.1021/jp027227w, 2003.
  - Theys, N., Van Roozendael, M., Hendrick, F., Fayt, C., Hermans, C., Baray, J.-L., Goutail, F., Pommereau, J.-P., and De Mazière, M.: Retrieval of stratospheric and tropospheric BrO columns from multi-axis DOAS measurements at Reunion Island (21° S, 56° E), Atmos. Chem. Phys., 7, 4733–4749, 2007,
    - http://www.atmos-chem-phys.net/7/4733/2007/.

20

- Thornton, B. F., Toohey, D. W., Avallone, L. M., Harder, H., Martinez, M., Simpas, J. B., Brune, W. H., and Avery, M. A.: In situ observations of CIO near the winter polar tropopause, J. Geophys. Res.-Atmos., 108(8), 8333, doi:10.1029/2002jd002839, 2003.
- Thornton, B. F., Toohey, D. W., Avallone, L. M., Hallar, A. G., Harder, H., Martinez, M., Simpas, J. B., Brune, W. H., Koike, M., Kondo, Y., Takegawa, N., Anderson, B. E., and Avery, M. A.: Variability of active chlorine in the lowermost Arctic stratosphere, J. Geophys. Res.-Atmos., 110(11), D22304, doi:10.1029/2004jd005580, 2005.
  - Tørnkvist, K. K., Arlander, D. W., and Sinnhuber, B. M.: Ground-based UV measurements of BrO and OCIO over Ny-Ålesund during winter 1996 and 1997 and Andøya during winter 1998/99, J. Atmos. Chem., 43, 75–106, 2002.
  - Trolier, M., Mauldin, R. L., and Ravishankara, A. R.: Rate Coefficient for the Termolecular Channel of the Self-Reaction of ClO, J. Phys. Chem., 94, 4896–4907, 1990.
  - Tung, K. K., Ko, M. K. W., Rodriguez, J. M., and Sze, N. D.: Are Antarctic ozone variations a manifestation of dynamics or chemistry?, Nature, 322, 811–814, 1986.
  - Vandaele, A. C., Hermans, C., Fally, S., Carleer, M., Merienne, M. F., Jenouvrier, A., Coquart, B., and Colin, R.: Absorption cross-sections of NO<sub>2</sub>: simulation of temperature and pressure effects, J. Quant. Spectrosc. Ra., 76, 373–391, 2003.
  - Vandaele, A. C., Fayt, C., Hendrick, F., Hermans, C., Humbled, F., Van Roozendael, M., Gil, M., Navarro, M., Puentedura, O., Yela, M., Braathen, G., Stebel, K., Tornkvist, K., Johnston, P., Kreher, K., Goutail, F., Mieville, A., Pommereau, J. P., Khaikine, S., Richter, A., Oetjen, H., Wittrock, F., Bugarski, S., Frieß, U., Pfeilsticker, K., Sinreich, R., Wagner, T., Corlett, G., and Leigh, R.: An intercomparison campaign of ground-based UV-visible measurements of

#### **ACPD**

9, 26539–26575, 2009

Evaluation of stratospheric chlorine chemistry for Arctic spring 2005

H. Oetjen et al.

Title Page

Titl
Abstract
Conclusions
Tables

I 

Back



Introduction

References

**Figures** 



Close



**Printer-friendly Version** 



- NO<sub>2</sub>, BrO, and OCIO slant columns: Methods of analysis and results for NO<sub>2</sub>, J. Geophys. Res.-Atmos., 110(26), D08305, doi:10.1029/2004jd005423, 2005.
- Vogel, B., Muller, R., Deshler, T., Grooss, J. U., Karhu, J., McKenna, D. S., Muller, M., Toohey, D., Toon, G. C., and Stroh, F.: Vertical profiles of activated CIO and ozone loss in the Arctic vortex in January and March 2000: In situ observations and model simulations, J. Geophys. Res.-Atmos., 108(19), 8334, doi:10.1029/2002jd002564, 2003.
- von Hobe, M., Grooß, J.-U., Müller, R., Hrechanyy, S., Winkler, U., and Stroh, F.: A re-evaluation of the CIO/CI<sub>2</sub>O<sub>2</sub> equilibrium constant based on stratospheric in-situ observations, Atmos. Chem. Phys., 5, 693-702, 2005,
  - http://www.atmos-chem-phys.net/5/693/2005/.
- von Hobe, M., Salawitch, R. J., Canty, T., Keller-Rudek, H., Moortgat, G. K., Grooß, J.-U., Müller, R., and Stroh, F.: Understanding the kinetics of the CIO dimer cycle, Atmos. Chem. Phys., 7, 3055–3069, 2007.
  - http://www.atmos-chem-phys.net/7/3055/2007/.
- Vountas, M., Rozanov, V. V., and Burrows, J. P.: Ring effect: Impact of rotational Raman scattering on radiative transfer in earth's atmosphere, J. Quant. Spectrosc. Ra., 60, 943-961, 1998.
  - Wagner, T., Leue, C., Pfeilsticker, K., and Platt, U.: Monitoring of the stratospheric chlorine activation by Global Ozone Monitoring Experiment (GOME) OCIO measurements in the austral and boreal winters 1995 through 1999, J. Geophys. Res.-Atmos., 106, 4971-4986, 2001.
  - Wagner, T., Wittrock, F., Richter, A., Wenig, M., Burrows, J. P., and Platt, U.: Continuous monitoring of the high and persistent chlorine activation during the Arctic winter 1999/2000 by the GOME instrument on ERS-2, J. Geophys. Res.-Atmos., 107, 8267, doi:10.1029/2001JD000466, 2002.
- Wagner, T., Burrows, J. P., Deutschmann, T., Dix, B., von Friedeburg, C., Frieß, U., Hendrick, F., Heue, K.-P., Irie, H., Iwabuchi, H., Kanaya, Y., Keller, J., McLinden, C. A., Oetjen, H., Palazzi, E., Petritoli, A., Platt, U., Postylyakov, O., Pukite, J., Richter, A., van Roozendael, M., Rozanov, A., Rozanov, V., Sinreich, R., Sanghavi, S., and Wittrock, F.: Comparison of boxair-mass-factors and radiances for Multiple-Axis Differential Optical Absorption Spectroscopy (MAX-DOAS) geometries calculated from different UV/visible radiative transfer models, Atmos. Chem. Phys., 7, 1809-1833, 2007,
  - http://www.atmos-chem-phys.net/7/1809/2007/.
  - Wahner, A., Tyndall, G. S., and Ravishankara, A. R.: Absorption cross sections for OCIO as

9, 26539–26575, 2009

**Evaluation of** stratospheric chlorine chemistry for Arctic spring 2005

H. Oetjen et al.

Title Page **Abstract** Introduction Conclusions **Tables** 



References

**Figures** 









Full Screen / Esc

**Printer-friendly Version** 



- a function of temperature in the wavelength range 240–480 nm, J. Phys. Chem., 91, 2734–2738, 1987.
- Wahner, A., Ravishankara, A. R., Sander, S. P., and Friedl, R. R.: Absorption Cross-Section of BrO between 312 and 385 nm at 298 and 223 K, Chem. Phys. Lett., 152, 507–512, 1988.
- Wahner, A., Jakoubek, R. O., Mount, G. H., Ravishankara, A. R., and Schmeltekopf, A. L.: Remote sensing observations of nighttime OCIO column during the Airborne Antarctic Ozone Experiment, 8 September 1987, J. Geophys. Res., 94, 11405–11411, 1989.
  - Wilmouth, D. M., Hanisco, T. F., Donahue, N. M., and Anderson, J. G.: Fourier Transform Ultraviolet Spectroscopy of the  $A^2\Pi_{3/2} \leftarrow X^2\Pi_{3/2}$  Transition of BrO, J. Phys. Chem. A, 103, 8935–8945, 1999.
  - Wittrock, F., Oetjen, H., Richter, A., Fietkau, S., Medeke, T., Rozanov, A., and Burrows, J. P.: MAX-DOAS measurements of atmospheric trace gases in Ny-Ålesund Radiative transfer studies and their application, Atmos. Chem. Phys., 4, 955–966, 2004, http://www.atmos-chem-phys.net/4/955/2004/.
- WMO: Scientific Assessment of Ozone Depletion: 2006, World Meteorological Organization, Geneva, 2007.
  - Yung, Y. L., Pinto, J. P., Watson, R. Z., and Sander, S. P.: Atmospheric Bromine and Ozone Perturbations in the Lower Stratosphere, J. Atmos. Sci., 37, 339–353, 1980.

9, 26539–26575, 2009

Evaluation of stratospheric chlorine chemistry for Arctic spring 2005

H. Oetjen et al.



Printer-friendly Version



**Table 1.** Summary of the sensitivity studies of the box model in comparison to the JPL 2002 simulation at a SZA of 90°. Texts in bold characters represent scenarios visualised in Fig. 6. More details can be found in the Sect. 6.

Parameter	Study	Differences in OCIO to the reference scenario at 90° SZA			
		24 Feb 2005 3 Mar 2005			
		a.m.	p.m.	a.m.	p.m.
CIOOCI absorption cross section	Burkholder et al. (1990)	+11%	+9%	+12%	+9%
	Pope et al. (2007)	-33%	-31%	-36%	-31%
CIO/Cl <sub>2</sub> O <sub>2</sub> equilibrium constant	Bröske and Zabel (2006)	+3%	+2%	+3%	+1%
CIO/Cl <sub>2</sub> O <sub>2</sub> forward rate constant	lower JPL limit/ Nickolaisen et al. (1994)	+5%	+5%	+5%	+5%
Combination according to von Hobe et al. (2007)	Burkholder et al. (1990) + Plenge et al. (2005) + Nickolaisen et al. (1994)	+19%	+17%	+20%	+15%
Br <sub>y</sub> initialisation	+3 ppt	+14%	+14%	+14%	+14%
	-3 ppt	-14%	-14%	-14%	-14%
BrO cross section	Wilmouth et al. (1999)	≪1%	≪1%	≪1%	≪1%
BrO+CIO rate constants	BrCl yield to 11%	-33%	-33%	-29%	-30%
	all react. to upper limit	+75%	+72%	+84%	+79%
BrCl absorption cross section	+5%	+1%	+1%	+1%	+1%
OCIO absorption cross section	Kromminga et al. (2003)	+8%	+8%	+8%	+8%
Temperature initialisation	–3 K	+8%	+8%	+9%	+9%

9, 26539-26575, 2009

# Evaluation of stratospheric chlorine chemistry for Arctic spring 2005

H. Oetjen et al.

Title Page

**Abstract** 

Introduction

Conclusions

References

Tables

Figures

la l

N

4



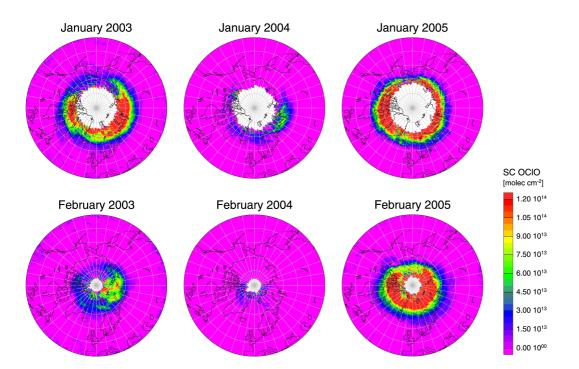
Back



Full Screen / Esc

**Printer-friendly Version** 





**Fig. 1.** Monthly averages of OCIO slant column densities retrieved from SCIAMACHY observations over the Arctic for the winters 2003 to 2005, top panel shows averages for January und bottom panels for February for the three consecutive years.

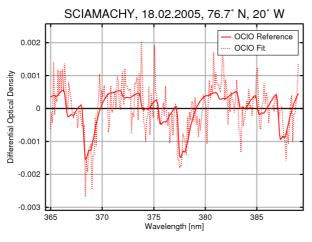
9, 26539–26575, 2009

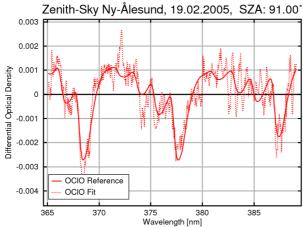
Evaluation of stratospheric chlorine chemistry for Arctic spring 2005

H. Oetjen et al.









**Fig. 2.** Example of the OCIO retrieval fit for SCIAMACHY (top panel) and for ground-based measurement for Ny-Ålesund (bottom panel).

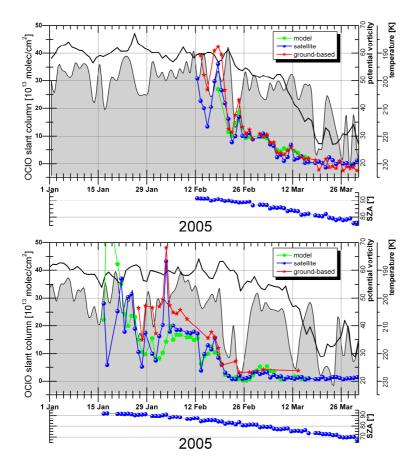
9, 26539-26575, 2009

Evaluation of stratospheric chlorine chemistry for Arctic spring 2005

H. Oetjen et al.








**Fig. 3.** Top: OCIO slant columns over Ny-Ålesund (79° N, 12° E) in spring 2005 (axis on the left): Model data in green, satellite in blue and ground-based data in red. The ground-based data was sampled at the time of ENVISAT overpass. Also shown are potential vorticity (shaded area; axis on the right) and temperature (black line; axis on the right) at the 475 K isentropic surface. Bottom as top panel but for Summit, Greenland (73° N, 38° W).

9, 26539-26575, 2009

Evaluation of stratospheric chlorine chemistry for Arctic spring 2005

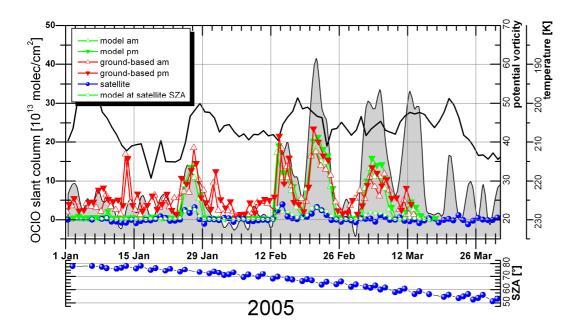
H. Oetjen et al.



Full Screen / Esc

Printer-friendly Version





**Fig. 4.** OCIO over Bremen (53° N, 9° E; axis on the left): Model (green triangles) and ground-based data (red triangles) at 90° SZA and satellite (blue dots) at the SZA given below as well as model at the SCIAMACHY SZA (green circles), potential vorticity (shaded area) and temperature (black line) at the 475 K isentropic surface.

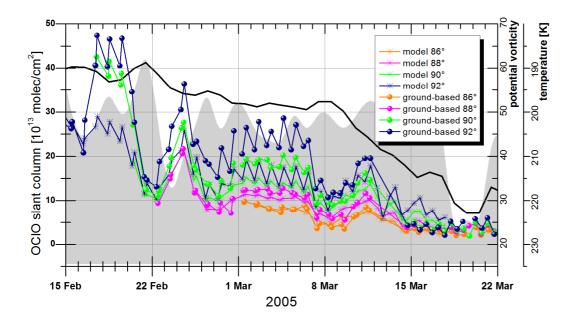
9, 26539–26575, 2009

Evaluation of stratospheric chlorine chemistry for Arctic spring 2005

H. Oetjen et al.








**Fig. 5.** Model (asterisks) and measurements (dots) of OCIO at Ny-Ålesund (79° N, 12° E) at four different SZAs (see box embedded in figure; axis on the left). Potential vorticity (shaded area) and temperature (black line) at the 475 K isentropic surface are also shown. Note that the zigzag pattern in the curves for high SZAs is caused by the diurnal variation of OCIO with higher concentrations in the afternoon.

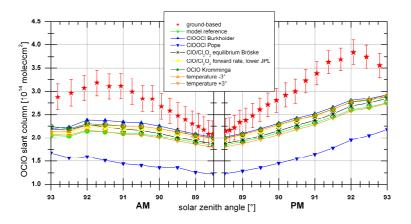
9, 26539–26575, 2009

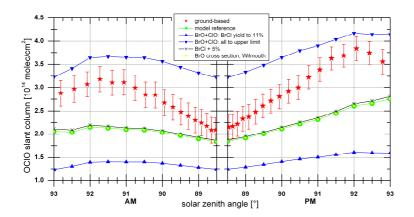
Evaluation of stratospheric chlorine chemistry for Arctic spring 2005

H. Oetjen et al.









**Fig. 6.** Sensitivity Studies: measurements and model calculations of OCIO slant columns at Ny-Ålesund for 24 February. The error bars represent the 2  $\sigma$  error of the measurements. Sensitivity studies have been undertaken by changing the mechanism. The different scenarios are indicated in the box embedded in the figure and are explained in Sect. 6.

9, 26539-26575, 2009

Evaluation of stratospheric chlorine chemistry for Arctic spring 2005

H. Oetjen et al.



