

This discussion paper is/has been under review for the journal Atmospheric Chemistry and Physics (ACP). Please refer to the corresponding final paper in ACP if available.

Missing OH source in a suburban environment near Beijing: observed and modelled OH and HO₂ concentrations in summer 2006

K. D. Lu^{1,2}, A. Hofzumahaus², F. Holland², B. Bohn², T. Brauers², H. Fuchs², M. Hu¹, R. Häseler², K. Kita³, Y. Kondo⁴, X. Li^{1,2}, S. R. Lou^{2,5,*}, A. Oebel^{2,**}, M. Shao¹, L. M. Zeng¹, A. Wahner², T. Zhu¹, Y. H. Zhang¹, and F. Rohrer²

Discussion Paper

Discussion Paper

Full Screen / Esc

Printer-friendly Version

Interactive Discussion



ACPD

12, 10879-10936, 2012

HO_x photochemistry in Beijing

K. D. Lu et al.

Title Page

Abstract Introduction

Conclusions References

Figures



Back

¹State Key Joint Laboratory of Environmental Simulation and Pollution Control, College of Environmental Sciences and Engineering, Peking University, Beijing, China ²Institut für Energie und Klimaforschung: Troposphäre, Forschungszentrum Jülich, Jülich, Germany

³Faculty of Science, Ibaraki University, Ibaraki, Japan

⁴University of Tokyo, Research Center for Advanced Science and Technology, Tokyo, Japan ⁵School of Environmental Science and Technology, Shanghai Jiao Tong University, Shanghai, China

now at: Shanghai Academy Of Environmental Sciences, Shanghai, China *now at: Aixtron SE. Herzogenrath. Germany

Received: 5 April 2012 – Accepted: 13 April 2012 – Published: 27 April 2012

Correspondence to: F. Rohrer (f.rohrer@fz-juelich.de), Y. H. Zhang (yhzhang@pku.edu.cn)

Published by Copernicus Publications on behalf of the European Geosciences Union.

ACPD

12, 10879–10936, 2012

HO_x photochemistry in Beijing

K. D. Lu et al.

Measurements of ambient OH and HO₂ radicals were performed by laser induced fluorescence (LIF) during CAREBeijing2006 (Campaigns of Air Quality Research in Beijing and Surrounding Region 2006) at the suburban site Yufa in the south of Beijing in summer 2006. On most days, local air chemistry was influenced by aged air pollution that was advected by a slow, almost stagnant wind from southern regions. Observed daily maxima of OH and HO_2^* were in the range of $(4-17) \times 10^6 \, \text{cm}^{-3}$ and (2-24) × 10⁸ cm⁻³, respectively. During daytime, OH reactivities were generally high (10-30 s⁻¹) and mainly contributed by VOCs and their oxidation products. The comparison of modelled and measured HO_v concentrations reveals a systematic underprediction of OH as a function of NO. A large discrepancy of a factor 2.6 is found at the lowest NO concentration encountered (0.1 ppb), whereas the discrepancy becomes insignificant above 1 ppb NO. This study extends similar observations from the Pearl-River Delta (PRD) in South China to a more urban environment. The OH discrepancy at Yufa can be resolved, if NO-independent additional OH recycling is assumed in the model. The postulated Leuven Isoprene Mechanism (LIM) has the potential to explain the gap between modelled and measured OH at Beijing taking into account conservative error estimates, but still lacks experimental confirmation. This and the hereby unresolved discrepancy at PRD suggest that other VOCs besides isoprene might be involved in the required, additional OH recycling. Fast primary production of RO_x radicals up to 7 ppb h⁻¹ was determined at Beijing which was dominated by the photolysis of O₃, HONO, HCHO, and dicarbonyls. For a special case, 20 August, when the plume of Beijing city was encountered, a missing primary HO_x source (≈ 3 ppb h⁻¹) was determined under high NO_x conditions similar to other urban areas like Mexico city. CARE-Beijing2006 emphasizes the important role of OVOCs as a radical source and sink, and the need for further investigation of the chemical degradation of VOCs in order to better understand radical chemistry in VOC-rich air.

ACPD

Discussion Paper

Discussion Paper

Discussion Paper

Discussion Paper

12, 10879-10936, 2012

HO_x photochemistry in Beijing

K. D. Lu et al.

Title Page

Abstract Introduction

Conclusions References

Tables Figures

I ◆ ▶I

Full Screen / Esc

Back

Printer-friendly Version

Interactive Discussion



10881

The anthroposphere and biosphere emit huge amounts of trace gases such as CO, SO₂, NO_x, and volatile organic compounds (VOCs) into the lower troposphere (Finlayson-Pitts and Pitts Jr., 2000; Monks et al., 2009). After emission, these trace gases are removed mainly through chemical oxidation, initiated by reactions with hydroxyl radicals (OH), on time scales ranging from minutes to years. Therefore, the self-cleansing capability of the atmosphere is controlled by the concentration of OH (Ehhalt, 1999; Lawrence et al., 2001). The large turnover rates and the concentration of OH are sustained by cyclic chain reactions depending on the concentrations of VOCs and NO_x, and solar radiation. The framework of these radical chain reactions can be described in general terms by initiation, propagation, and termination processes. Reactions (R1)–(R3) represent the major known initiation reactions, which produce radicals OH or HO₂ through the photolysis of stable compounds

$$O_3 + h\nu(\lambda < 340 \text{ nm}) + H_2O \rightarrow 2OH + O_2$$
 (R1)

$$_5$$
 HONO + $hv(λ < 400 \,\text{nm}) → OH + NO (R2)$

$$HCHO + hv(\lambda < 340 \text{ nm}) + 2O_2 \rightarrow 2HO_2 + CO$$
 (R3)

The following chain-propagation Reactions (R4)–(R8) provide an effective interconversion of OH, HO₂, RO₂, and RO radicals. These reaction involve CO

$$OH + CO + O_2 \rightarrow HO_2 + CO_2 \tag{R4}$$

and the different VOCs which all undergo a similar scheme of reactions

$$OH + VOC_i + O_2 \rightarrow products + \alpha_i HO_2 + (1 - \alpha_i) RO_2$$
(R5)

$$RO_2 + NO \rightarrow \beta_i RO + \beta_i NO_2 + (1 - \beta_i) RONO_2$$
 (R6)

$$RO + O_2 \rightarrow \gamma_i HO_2 + (1 - \gamma_i) RO_2 + OVOCs$$
 (R7)

10882

ACPD

Discussion Paper

Discussion

Paper

Discussion

Paper

12, 10879-10936, 2012

HO_x photochemistry in Beijing

K. D. Lu et al.

Printer-friendly Version

Full Screen / Esc

Back



$$HO_2 + NO \rightarrow OH + NO_2$$
 (R8)

$$HO_2 + O_3 \rightarrow OH + 2O_2$$
 (R9)

However, the latter being not important in this study even at lower NO levels.

Reactions (R5)–(R7) are overall reactions each comprising several elementary radical reactions. The coefficients α_i and γ_i denote fractional yields of HO₂, and β_i denotes the yield of RO. The index i denotes the different VOCs for which the yields can differ substantially (e.g. between alkanes and aromatics). The radicals are finally destroyed by chain-termination reactions with NO₂, or by recombination reactions of peroxy radicals,

$$OH + NO_2 + M \rightarrow HNO_3 + M \tag{R10}$$

$$HO_2 + HO_2 + (M) \rightarrow H_2O_2 + O_2 + (M)$$
 (R11)

$$RO_2 + HO_2 \rightarrow ROOH + O_2 \tag{R12}$$

In the $OH-HO_2-RO_2$ reaction cycle, reactions of peroxy radicals with NO (Reactions R6 and R8) followed by photolysis of NO_2 (Reaction R13) constitute the exclusive formation pathway for ozone in the troposphere.

$$NO_2 + h\nu(\lambda < 420 \,\text{nm}) + O_2 \rightarrow NO + O_3 \tag{R13}$$

Organic nitrates (RONO₂) and oxygenated VOCs (OVOCs) produced in Reactions (R6) and (R7), respectively, are precursors of secondary organic aerosols which have been identified to be a major mass fraction of ambient submicron aerosols (Hallquist et al., 2009; Jimenez et al., 2009). Overall, OH and its reaction cycles play a central role in determining gas phase and particle pollution from local to global scales. The description of their concentrations is a key point in atmospheric models addressing questions related to regional pollution and global climate change.

12, 10879-10936, 2012

ACPD

HO_x photochemistry in Beijing

K. D. Lu et al.

Title Page

Discussion Paper

Discussion Paper

Discussion

Paper

Conclusions

Introduction References

Tables

Abstract

Figures

I∢

►I

■
Back

•

Full Screen / Esc

Printer-friendly Version

Interactive Discussion



10883

Discussion

Paper

Interactive Discussion



To transfer the theoretical framework of radical chain reactions into atmospheric models, several chemical mechanisms both lumped and nearly explicit have been developed (e.g., Dodge, 2000; Saunders et al., 2003; Jenkin et al., 2003). In previous studies, well established chemical mechanisms like the Regional Atmospheric Chemi-5 cal Mechanism, RACM (Stockwell et al., 1997), and the Master Chemical Mechanism, MCM (http://mcm.leeds.ac.uk/MCM/; Saunders et al., 2003; Jenkin et al., 2003) were examined in field campaigns including direct measurements of OH and HO₂ (collectively called HO_v). The established mechanisms could reproduce observed OH concentrations in clean air over the Atlantic Ocean (Brauers et al., 2001) and in unpolluted rural areas at low VOC reactivity (e.g., Ehhalt, 1999; Rohrer and Berresheim, 2006). Furthermore, agreement within a factor of two was found between measured and modelled OH in polluted regions, where atmospheric NO, and VOC concentrations were both high. Examples are large cities like Tokyo (Kanaya et al., 2007), New York City, and Houston (Kanaya et al., 2007; Mao et al., 2010), and the strongly populated Pearl River Delta (PRD) in Southern China (Hofzumahaus et al., 2009; Lu et al., 2012). However, measured OH was significantly underpredicted by models by up to a factor of ten in VOC-rich air in forests (Tan et al., 2001; Ren et al., 2008; Lelieveld et al., 2008; Pugh et al., 2010; Whalley et al., 2011) and, at conditions with low NO_v, in PRD (Hofzumahaus et al., 2009). The strong underprediction of OH is probably caused by a missing OH recycling mechanism in the models which is independent of NO. It has been speculated that the missing recycling is related to isoprene (e.g., Lelieveld et al., 2008; Ren et al., 2008; Paulot et al., 2009; Peeters and Müller, 2010; Whalley et al., 2011; Lu et al., 2012), but a consistent chemical mechanism explaining the measured concentrations of both OH and HO₂ has not been identified so far (Crounse et al., 2011; Whalley et al., 2011; Lu et al., 2012; Kanaya et al., 2012).

In summer 2006, a field campaign was carried out at Beijing in China to investigate the HO, chemistry at transient urban-rural conditions. The campaign followed directly after the above mentioned field study in PRD (Hofzumahaus et al., 2009; Lu et al., 2012) and was part of the Campaigns of Air Quality Research in Beijing and **ACPD**

12, 10879–10936, 2012

HO_x photochemistry in Beijing

K. D. Lu et al.

Title Page **Abstract** Introduction

Conclusions References

Figures

▶I

Back

ACPD 12, 10879-10936, 2012

HO_x photochemistry in Beijing

K. D. Lu et al.

Title Page **Abstract** Introduction Conclusions References **Figures** Back Full Screen / Esc Printer-friendly Version

Interactive Discussion



Surrounding Regions 2006 (CAREBeijing2006). Beijing, the capital city of China and one of the largest cities worldwide, is experiencing severe air pollution characterized by high O₃ and particulate matter (PM) concentrations (Parrish and Zhu, 2009; Shao et al., 2006; Wang et al., 2006). Moreover, as characterized by satellite observations (Richter et al., 2005) and regional models (i.e. Streets et al., 2007), the air pollution in Beijing is also connected to emissions from a number of other neighboring cities almost extending to Eastern Central China. A number of field measurements were conducted to characterize the general concentration levels and variabilities of primary (e.g. SO₂, CO, dust and soot particles) and secondary pollutants (e.g. O₃, secondary aerosols) in Beijing (Chan and Yao, 2008; Shao et al., 2006; Lu et al., 2010; Wang et al., 2006). CAREBeijing2006 was the first field study that included also detailed measurements of OH, HO₂ and OH reactivity. In this work, we present the summertime HO₂ observations in Beijing, analyze the radical bugets of HO_x, and test how well chemical box models simulate the observed OH at conditions with high VOC reactivities over a broad range of NO concentrations. The findings will be compared to results from other urban field studies.

Methodology

Experimental

The measurements analyzed in this paper took place at a suburban rural site (116.3055° E, 39.5145° N) in Beijing from August to early September in 2006. The site was located on the campus of Beijing Huangpu College in Yufa town, about 40 km south of the Beijing downtown area. Yufa has a population of about 47 000 people (2006) and is surrounded by agricultural fields and small residential villages. There are several small streets within 500 m distance to the measurement site and a highway (Jingkai) located 1.5 km in eastern direction. A small forest is lying 2 km in southeastern direction and a small factory 1 km in the South. During the field campaign, the

prevailing wind came mostly from southern directions at slow (sometimes stagnant) wind speeds (Fig. 1, upper panel) transporting aged pollution to the measurement site (see Sect. 3.1). Occasionally, northerly winds brought air with freshly emitted pollutants from the city centre of Beijing. The weather was generally characterized by relatively high humidities with water-vapor mixing ratios of 1–3% and temperatures of about 19– 32°C during the campaign.

Two sampling platforms were set up within 30 m distance at the Yufa site. One platform (HO_v platform) was on top of two stacked sea-containers at 7 m above ground, where OH, HO₂, total OH reactivity (k_{OH}), HONO, O₃, $j(O^1D)$, $j(NO_2)$, and local temperature and wind were measured. The other platform was located on top of a four-story school building 15 m above ground, where NO_x, NO_y, O₃, HONO, hydrocarbons (HCs), CO, SO₂, solar actinic radiation, and meteorological parameters (R. M. Young Company, Michigan, USA) were determined. Technical specifications of the measured quantities are listed in Table 1. A summary of typical atmosphericchemical conditions is given in Table 2 listing mean values for the morning (06:00-10:00 CNST, CNST = Chinese Standard Time = UTC + 8 h) and afternoon (12:00-16:00 CNST) hours. The table also distinguishes between conditions for southerly wind and, represented by 20 August, for northerly wind directions (numbers in parentheses). Detailed informations about physical and chemical properties of aerosols measured simultaneously to the gas phase composition can be found in Garland et al. (2009); Cheng et al. (2009); Achtert et al. (2009); Wiedensohler et al. (2009); Takegawa et al. (2009).

2.1.1 OH, HO₂, and k_{OH}

The concentrations of OH and HO₂ were measured by a compact laser-induced fluorescence (LIF) system constructed at Forschungszentrum Jülich with identical setup to the PRIDE-PRD2006 campaign (Lu et al., 2012). The radicals in ambient air were sampled by gas expansion into two separated low-pressure (3.5 mbar) fluorescence cells running in parallel, using 0.4 mm inlet nozzles with a flow rate of 1 slm (standard litre **ACPD**

12, 10879–10936, 2012

HO_x photochemistry in Beijing

K. D. Lu et al.

Title Page **Abstract** Introduction

Conclusions References

Figures

Back

Full Screen / Esc

Printer-friendly Version

Interactive Discussion



10886

ACPD

12, 10879–10936, 2012

HO_x photochemistry in Beijing

K. D. Lu et al.

Title Page

Abstract Introduction

Conclusions References

Tables Figures

I

I

I

I

Back Close

Full Screen / Esc

Printer-friendly Version

Interactive Discussion



per minute, at 298 K and 1 atm). Each cell was constantly purged by a pure nitrogen flow with 1.2 slm (1 slm sheath flow through the cell, 0.2 slm through the laser baffle arms). In the first cell for OH detection, OH radicals were electronically excited by tunable pulsed UV laser radiation at a 8.5 kHz repetition rate at a wavelength of 308 nm. The laser system consisted of an intracavity frequency-doubled tunable dye-laser (Tintura, New Laser Generation) which was pumped by a frequency-doubled Nd: YAG laser (Navigator, Spectra Physics). The resulting OH resonance fluorescence was detected by time-delayed gated photon counting. In the second cell for HO₂ detection, a small flow of 1 sccm NO was added to the sampled air flow. As a result, HO2 was converted to OH by reaction with NO, followed by LIF detection of OH. The measurement system was calibrated using the photolysis of water vapor in synthetic air at 185 nm as a source of OH and HO2. The averaged sensitivities derived from all the calibrations were used to convert the detected fluorescence signals into concentrations. During the campaign, the 1σ reproducibility of the OH and HO₂ calibration measurements were 3.1 % and 20.2 %, respectively. The estimated precisions of OH and HO₂ for 5 min integration time were about $0.04 \times [OH] + 6 \times 10^5 \text{cm}^{-3}$ and $0.08 \times [HO_2] + 1 \times 10^7 \text{cm}^{-3}$, respectively.

Recently, Fuchs et al. (2011) discovered a significant interference in our HO_2 detection system resulting from partial conversion of peroxy radicals from alkenes, isoprene and aromatics through their reaction with NO. Therefore, the measured HO_2 concentration is a lumped parameter including both ambient HO_2 and diverse contributions from ambient HO_2 radicals as shown by Eq. (1), hereafter denoted as HO_2^* . Relative detection sensitivities ($\alpha_{RO_2}^i$) applicable to our instrument can be found in Lu et al. (2012).

$$[HO_2^*] = [HO_2] + \Sigma \left(\alpha_{RO_2}^i \times [RO_2]_i\right)$$
(1)

Atmospheric OH reactivity, $k_{\rm OH}$, was determined as the inverse chemical OH lifetime by a new module based on the above LIF system (Lou et al., 2010). Ambient air was drawn continuously through a laminar flow tube with 20 slm and exposed to short UV

10887

laser pulses (266 nm, 10 ns) from a frequency-quadrupled Nd: YAG laser running at a pulse repetition rate of 0.5–1 Hz. OH radicals ($\sim 10^9 \, \mathrm{cm}^{-3}$) were generated by laser-flash photolysis of $\mathrm{O_3}$ and the subsequent OH decay in the sampled air was probed by a third fluorescence cell. k_{OH} for ambient air was finally retrieved from numerical curve fits to the observed OH decays with zero-air decays subtracted.

2.1.2 Photolysis frequencies

 $j({\rm O^1D})$ and $j({\rm NO_2})$ were measured by two filter radiometers (FR) on the HO_x platform. In parallel, a spectroradiometer (SR) measured solar actinic flux spectra on the school building at a greater height. The photolysis frequencies derived from the actinic flux spectra show extremely good correlations ($r^2 > 0.999$) with the FR measurements, but are systematically larger by 9%. The smaller values of the FR instruments were caused by a nearby building shielding part of the sky radiation. For the interpretation of the HO_x dataset, the photolysis frequencies of HCHO and HONO derived from the SR spectra were scaled down by 9% to represent the conditions at the measurement position of the HO_x instrument. All radiometers were calibrated with a PTB-traceable irradiance standard and a reference instrument before and after the campaign (Bohn et al., 2008).

2.1.3 O₃, NO_x, CO, HONO

Ozone was measured simultaneously by three in-situ UV-absorption photometers. Instruments from Thermo Electron (model 49C/TEI) and Ecotech (model EC9810B) were operated by Tokyo-Ibaraki University (UT-IU) and Peking University (PKU), with the inlets located on top of the school building. An ozone photometer from Environment SA (model O_3 -41M) was run by Forschungszentrum Jülich (FZJ) with the sampling inlet close to the inlets of the HO_x instrument. For the interpretation of the HO_x dataset, the FZJ dataset was chosen. A regression analysis of all three ozone data sets shows good agreement ($r^2 > 0.9$), with less than 5% deviation of the regression-line slopes

ACPD

12, 10879–10936, 2012

HO_x photochemistry in Beijing

K. D. Lu et al.

Title Page

Abstract Introduction

Conclusions References

Tables Figures

■ Back Close

Full Screen / Esc

Printer-friendly Version



from unity. In order to achieve complete time coverage, data gaps in the FZJ time series were filled with scaled data from the UT-IU and PKU instruments.

NO and NO $_2$ were measured by two chemiluminescence measurement systems on top of the school building. The first system, a model 42CTL from a Thermo Electron, was operated by UT-IU and used a photolytical reactor (Droplet Measurement Technologies, Model BLC) for conversion of NO $_2$ to NO (Takegawa et al., 2009). The other chemiluminescence instrument (model EC9841B by Ecotech) applied a molybdenum oxide converter for NO $_2$ to NO conversion. Given the low NO concentrations (\approx 0.2 ppb) during afternoon hours at Yufa and the relatively low detection sensitivity of the Ecotech instrument (LOD \approx 0.5 ppb at 1 min time resolution for NO), and the potential of the molybdenum converter for interferences by non-NO $_x$ reactive nitrogen species (Dunlea et al., 2007), the data set of UT-IU was used for the present work. Minor data gaps were, however, filled with scaled data from the PKU instrument.

CO measurements were obtained on top of the school building by a non-dispersive infrared absorption analyzer (NDIR, model 48C from Thermo Electron) with an integration time of 1 min. Air samples were dried before measurement in order to avoid the interference from water vapor. A detailed description of the CO instruments can be found in Takegawa et al. (2009).

HONO was measured on the ${\rm HO_x}$ platform by a two channel in-situ long-path absorption photometer (LOPAP) which is a modified commercial instrument (QUMA, Wuppertal) (Li et al., 2012; Heland et al., 2001). The documented interferences like ${\rm NO_2}$, NO, ${\rm HNO_3}$, PAN, etc known for ambient HONO measurements were removed by the second channel of this LOPAP instrument which is shown by extensive laboratory investigations (cf. Table 2 of Heland et al., 2001) and intercomparsion to DOAS measurements (Kleffmann et al., 2006).

2.1.4 Hydrocarbons

Continuous measurements of HC species (Table 4) were performed with a time resolution of 30 min by two online gaschromatographic (GC) systems with flame ionization 10889

ACPD

12, 10879–10936, 2012

HO_x photochemistry in Beijing

K. D. Lu et al.

Title Page

Abstract Introduction

Conclusions References

Tables Figures

I ◆ I

◆ Back Close

Full Screen / Esc



Printer-friendly Version

(FID) and photo ionization (PID) detectors (Syntech Spectra GC-FID/PID GC955 series 600/800 VOC analyzer). Calibration was performed using a gas standard before and after the campaign. The standard contained target species with mixing ratios of 1 ppm in nitrogen, prepared with a gravimetric method (Spectra gases, Restek Corporation, USA). More details of the GC system are given by Xie et al. (2008).

2.2 Model

A box model was applied to simulate the concentrations of OH, HO₂, HO₂, unmeasured secondary compounds, and k_{OH} at the Yufa field site. The model was constrained by observed photolysis frequencies, O₃, NO, NO₂, CO, HONO, C₂-C₁₀ hydrocarbons (Table 4), water vapor, temperature and pressure. The model uses the chemical mechanism RACM-MIM-GK, which is derived from the Regional Atmospheric Chemistry Mechanism (RACM: Stockwell et al., 1997) by additional implementation of a condensed version of the Mainz Isoprene Mechanism (MIM; Pöschl et al., 2000) by Geiger et al. (G; 2003) and Karl et al. (K; 2006). A detailed documentation of RACM-MIM-GK has been given by Lu et al. (2012). In the present work, we have additionally included newly discovered reactions that recycle OH without NO. We have added (i) reactions of carbonyl peroxy radicals (R(C=O)R'O₂) with HO₂ producing OH (Jenkin et al., 2007; Dillon and Crowley, 2008) and (ii) the isoprene epoxide chemistry by Paulot et al. (2009) as described in Lu et al. (2012). Both enhancements resulted in only small changes of the HO_v system for the boundary conditions used for Beijing and for PRD when compared to the previously used RACM-MIM-GK mechanism (Hofzumahaus et al., 2009; Lu et al., 2012). The resulting base scenario denoted as M0 is assumed to represent the current knowledge of atmospheric chemistry in the lower troposphere. As a benchmark test (M5), model calculations were also performed using the new MCM version 3.2 (MCMv3.2; http://mcm.leeds.ac.uk/MCM/). The revised MCM contains laboratory-based improvements, for example updates of the chemistry of methacrolein (MACR) and isoprene-derived hydroperoxides and nitrates, and in particular the above mentioned OH recycling mechanisms (i) and (ii). All model runs were

ACPD

12, 10879–10936, 2012

HO_x photochemistry in Beijing

K. D. Lu et al.

Title Page

Abstract Introduction

Conclusions References

Tables Figures

I∢ ►I

4 →

Full Screen / Esc

Back

Printer-friendly Version



performed in a time-dependent mode with two days spin-up. A 24 h lifetime was introduced for all modelled species to account for dry deposition losses. The errors of the base model (M0) caused by uncertainties of the model boundary conditions and reaction rate constants were estimated to be about 40 % for OH, HO₂, and HO₂* (for details, see Lu et al., 2012).

3 Results

3.1 Time series of observed and modelled HO_x concentrations and k_{OH}

Observations and base model results (M0) for OH, HO_2^* and k_{OH} are presented together with local wind data for the time period 18–31 August 2006 in Fig. 1. Additional HO_x data measured during 1–7 September 2006 are given in the supplement (Fig. S1), but no corresponding model results are available for this time period due to corresponding lack of sufficiently sensitive NO data. Measurements of important trace gases and photolysis frequencies related to the HO_x data are given in Fig. 2.

Observed OH and HO_2^* concentrations showed distinct diurnal variations with daily maximum values around noontime. Peak concentrations for OH and HO_2^* were in the range of $(4-17) \times 10^6$ cm⁻³ and $(2-24) \times 10^8$ cm⁻³ (daily means of the observations above the 95% percentile), respectively. In parallel, high k_{OH} values of 10-20 s⁻¹ during daytime and up to 105 s⁻¹ at nighttime were observed. Chemical removal rates of ambient trace gases, estimated by the product [OH] $\times k_{OH}$, reached on average maximum values of 25 ppb h⁻¹ at noon, indicating large photochemical activity.

The OH concentrations calculated by the base model (M0) show similar temporal variations as the measured data, but with a general tendency to underpredict the observed OH in the afternoon. This behaviour coincides mostly with southerly wind directions. In contrast, good agreement of modelled and measured OH is seen in the afternoon on days that were influenced by northerly winds (e.g., 20, 26 and 30 August). In case of HO₂*, the model captures the observed concentrations reasonably

ACPD

12, 10879–10936, 2012

HO_x photochemistry in Beijing

K. D. Lu et al.

Title Page

Abstract Introduction

Conclusions References

Tables Figures

I ← ►I

Back Close

Full Screen / Esc

Interactive Discussion

well within the experimental uncertainties (see Sect. 2.1), independent of the wind direction. Relatively small differences are calculated between HO_2 and HO_2^* . On average, the difference is about 30 % in the morning and 20 % in the afternoon.

The measured OH reactivity, $k_{\rm OH}$, is about a factor of two larger than the reactivity calculated from all measured trace gases, indicating a large fraction of unmeasured atmospheric components. In fact, OVOCs including formaldeyhde were not measured at the Yufa field site and are likely the main cause for the missing reactivity. This assumption is supported by the good agreement of modelled (M0) and observed $k_{\rm OH}$ on most days (except 29 August). Apparently, the model calculates generally adequate amounts of OVOCs to explain the gap between the reactivity calculated from the measured trace gases and the experimental $k_{\rm OH}$. The large overprediction of $k_{\rm OH}$ by the model on 29 August possibly indicates some unaccounted loss process of the modelled OVOCs on this particular day. Precipitation was noticed in the morning of 29 August (Takegawa et al., 2009) that may have led to a reduction of soluble reactive species. Another possible reason could be fresh local emissions of VOCs that were less photochemically aged than implicitly assumed in the model. Thus, ambient OVOC concentrations would be smaller than the steady-state concentrations produced in the model run.

In order to better understand the diurnal behaviour of OH at different wind directions, it is useful to compare the air composition for southerly and northerly winds (see Table 2 and Fig. S2). In general, the air was much more polluted in the morning than in the afternoon hours on all days. For example, in the morning the concentrations of NO and NO_2 were on average 7–8 ppb and 20 ppb, respectively. On the days with prevailing southerly winds, NO_x decreased dramatically towards the afternoon, reaching typically 0.15 ppb NO and 2 ppb NO_2 . On the days with northerly wind (here represented by 20 August since the other northerly wind days had large data gaps on HO_x measurement or trace gas species), the decrease of NO_x was much smaller in the afternoon. As a result, NO and NO_2 were still about 1.6 ppb and 6 ppb, respectively. At the same time, afternoon values of CO and hydrocarbons were 3–10 times smaller on 20 August

ACPD

12, 10879–10936, 2012

HO_x photochemistry in Beijing

K. D. Lu et al.

Title Page

Abstract Introduction

Conclusions References

Tables Figures

l∢ ⊳l

→

Full Screen / Esc

Back

Printer-friendly Version





compared to the other days. The levels of O_3 , isoprene, photolysis frequencies, temperature and pressure were comparable for both wind directions. In general, we can note that good model-to-measurement agreement of OH is found at conditions with elevated NO_x concentrations, while large discrepancies occurred when NO was smaller than 1 ppb, i.e., during afternoon hours at southerly winds.

The two wind directions are the result of an anticyclonic system that controlled the weather during the field campaign (Matsui et al., 2009). Regarding the northerly wind period, a cold front passage brought clean air from the northern mountainous region with entrained fresh emissions from Beijing city through strong northerly winds. In this case, our measurements characterized the outflow of Beijing city mixed with mountainous air. The elevated afternoon NO on 20 August probably orginated from traffic emissions as shown by correspondingly elevated soot particle concentrations (Garland et al., 2009). During the periods with southerly wind, air was mainly transported from highly industrialized regions from the North China Plain at low wind speeds. Due to the stagnant wind conditions, enhanced concentrations of secondary aerosols were observed during this period in Beijing City and Yufa (Takegawa et al., 2009; Garland et al., 2009; Gunthe et al., 2011), indicating photochemically aged air from the south. This is consistent with regional model simulations showing aged air pollution in the South of Beijing that had accumulated over large distances of several hundred kilometers (Matsui et al., 2009).

3.2 Experimental determination of the OH budget

The OH radical is a highly reactive species with a lifetime of less than 1 s in the troposphere. Its concentration reaches steady state within seconds. Thus, modelled OH concentrations at a 5 min timescale can be expressed at moderate and high NO concentrations by Eq. (2), where P(OH) denotes the primary production rate of OH from

ACPD

12, 10879–10936, 2012

HO_x photochemistry in Beijing

K. D. Lu et al.

Title Page

Abstract Introduction

Conclusions References

Tables Figures

I∢ ≯I

◆ Back Close

Full Screen / Esc

Printer-friendly Version

$$[OH] = \frac{P(OH) + k_8[HO_2][NO]}{k_4[CO] + \sum k_{5i}[VOC_i] + k_{10}[M][NO_2]}$$
(2)

According to this equation, the comparison of modelled and observed OH concentrations is a test whether the model can describe correctly the ratio of the production and destruction terms of OH. In case of model-measurement disagreement, it is not directly evident whether a problem occurs in the modelling of the production or destruction terms. Furthermore, agreement of measured and modelled OH does not necessarily imply a correct model, because systematic errors in the production and destruction terms may have cancelled out fortuitously. Therefore, it is additionally useful to examine directly the balance of the production and destruction terms of OH with experimental measurements, expressed by Eq. (3) (Hofzumahaus et al., 2009).

$$[OH] \times k_{OH} = P(OH) + k_8[HO_2][NO]$$
(3)

In the present work, we calculate the terms on the left and right hand sides of the equation, using measured OH, $k_{\rm OH}$, HO $_2^*$ and NO. $P({\rm OH})$ has been calculated for Reactions (R1) and (R2) from measured O $_3$, H $_2$ O, HONO and corresponding photolysis frequencies. We note that using HO $_2^*$ instead of HO $_2$ leads to a systematic overestimation of the OH production rate from the HO $_2$ to OH recycling. The error is about 20–30 % due to the difference between HO $_2^*$ and HO $_2$ estimated by the base model (see previous section).

By applying this method, the diurnal variations of the OH budget were analyzed for the southerly wind days and for 20 August in Fig. 3. The two panels show the diurnal profiles of the total OH loss rate (red line), the total production rate using HO_2^* (blue line), and the corrected production rate using model (M0) corrected HO_2 (cyan line). A strong imbalance indicating a missing OH source up to 17 ppb h^{-1} is determined for the afternoon hours of the southerly wind days using HO_2^* . In the morning hours of the southerly wind days, the total OH production rate based on HO_2^* is larger than the loss

ACPD

Discussion Paper

Discussion Paper

Discussion Paper

12, 10879-10936, 2012

HO_x photochemistry in Beijing

K. D. Lu et al.

Printer-friendly Version

Interactive Discussion



10894

Discussion Paper

Back

Full Screen / Esc

Printer-friendly Version

Interactive Discussion



rate. After correction of the HO₂ interference, the OH budget becomes well balanced in the morning, whereas the need for a large additional OH source in the afternoon remains. Regarding 20 August (Fig. 3b), the experimentally determined OH budget is found to be balanced throughout this day. Based on the observed HO₂ concentration, the calculated OH production rate is slightly larger than the OH loss rate, but the discrepancy disappears mostly when the HO₂ measurement is corrected.

A significant OH imbalance with the OH production rate being larger than the measured loss rate has been reported by Mao et al. (2010) for the morning rush hours in Houston, Mexico City and New York City, while a balanced budget was observed at other times of the day. They noted that the OH imbalance in the morning maybe related to the model underprediction of their HO2 measurements in the morning, but found no explanation for these results. It is possible that both of their observations, the OH imbalance and the underpredicted HO₂ in the morning were caused by a similar HO₂ interference like in our case, since their HO₂ detection method also relies on chemical conversion with NO. As another explanation Dusanter et al. (2009) suggested that the OH imbalance could be a consequence of segregation. The segregation phenomenon would reduce the reaction rate between HO₂ and NO when the air mass is not well mixed. In our case, a reduction of the effective reaction rate by 25-65 % would be needed, indicating extremely inhomogeneous air masses. This seems unrealistic at the Yufa field site, because no large local NO emission sources were detected.

The results of the experimental OH-budget analysis are consistent with the comparison of the modelled and measured radical concentrations. As the NO concentration and major parts of P(OH) in M0 are fixed to observed values, the simultaneous comparison of measured and modelled OH, HO_2^* , and k_{OH} provides another approach to investigate the OH budget. Figure 3c shows that the model can reproduce the mean observed OH at high NO, in the morning until about 11:00 CNST, but strongly underestimates the OH measurements by up to a factor of 2.5 at 12:00-16:00 CNST in the presence of low NO_x. On the other hand, the HO₂ concentrations are well described within their measurement errors throughout the whole day (Fig. 3e). Even the modelled

12, 10879–10936, 2012

HO_x photochemistry in Beijing

K. D. Lu et al.

Title Page **Abstract** Introduction

Conclusions References

Figures

 HO_2 concentrations are close to the observed HO_2^* , which implies that the OH production from the reaction of HO_2 with NO is well captured by the model. This and the good agreement of the measured and modelled $k_{\rm OH}$ (Fig. 3g) demonstrate, that the underprediction of OH during the afternoon is caused by a missing OH source in the base model. This finding applies to conditions at low NO_x (cf., Fig. S2) and large OH reactivities (about $20 \, {\rm s}^{-1}$) dominated by VOCs (Fig. 3g).

On 20 August, the situation is more complicated. The experimentally determined OH production and destruction rates are well balanced (Fig. 3b). Nevertheless, the model underestimates the measured OH concentrations significantly by up to a factor of two in the morning and around noontime, while agreement is found in the afternoon (Fig. 3d). At all times, NO_x is relatively high (8–30 ppb). The modelled diurnal profiles of HO_2^* and HO_2 both agree well with the observed HO_2^* (Fig. 3f). Around noontime, the measured OH reactivity is overestimated by the base model, which may partly explain the underestimated OH. This observation is further investigated in Sect. 4.3.2.

3.3 RO_x budget in the base case model (M0)

Primary production and termination rates of RO_x (= OH + HO₂ + RO₂) radicals are analyzed in Fig. 4. Corresponding values of NO_x , O_3 and the partitioning of the OH reactivity from observed hydrocarbons can be found in Fig. S2 as supplementary information. Overall, relatively fast radical production rates $P(RO_x)$, up to $7 \, \text{pbb h}^{-1}$, are calculated by the base model for days with southerly wind and 20 August. During daytime, the integrated $P(RO_x)$ rates were dominated by photolysis from HONO (24%, 25%), O_3 (15%, 12%), HCHO (27%, 32%), and dicarbonyls (16%, 18%; defined by the sum of three mechanistic species – GLY, MGLY, DCB in RACM). Here, the italic numbers represent values for southerly wind days and non-italic numbers represent those of 20 August. In general, ozonolysis of alkenes and other photolysis processes contributed only a few percent to $P(RO_x)$. In the afternoon, the photolysis rate of O_3 was strongly elevated compensating the morning peak contribution from HONO photolysis so that the resulting $P(RO_x)$ profile became relatively symmetrical with respect to local noon. Radical

ACPD

12, 10879–10936, 2012

HO_x photochemistry in Beijing

K. D. Lu et al.

Title Page

Abstract Introduction

Conclusions References

Tables Figures

→

Full Screen / Esc

Back

Printer-friendly Version



Discussion Paper

Back

Interactive Discussion



production from NO₂ photolysis by light in the visible wavelength range as proposed by Li et al. (2008) was investigated as well. The overall contribution from this channel to P(ROx) during daytime was less than 2%. Moreover, the reaction rate and yield of this mechanism are still under discussion (Carr et al., 2009; Amedro et al., 2011). Thus, this NO₂ photolysis channel was not further tested here.

Due to the relatively short lifetime of RO_x radicals, the total termination rate of RO_x, $L(RO_X)$, was in balance with the fast total primary production rate, $P(RO_X)$, in the time-dependent model runs. For southerly wind days at noontime, there was a distinct change of the dominating $L(RO_x)$ channel from $RO_x + NO_x$ to $RO_x + RO_x$ reactions. For 20 August, the $RO_x + NO_x$ reactions dominated $L(RO_x)$ until twilight conditions due to elevated NO_x concentrations. For both periods the reaction between NO₂ and OH was the most important $L(RO_x)$ channel during morning hours. It contributed about half or more to $L(RO_x)$ while the rest was mainly contributed from the reaction of NO + OH (15%, 10%), the formation of peroxyacyl nitrates (15%, 11%), and the formation of alkyl nitrates (8%, 6%). The recombination of RO_x radicals made contributions of 34 % from $HO_2 + HO_2$ and 56 % from $RO_2 + HO_2$ to $L(RO_X)$ during afternoon hours for the southerly winds days while those reactions only contributed 33 % (= 15 % from $HO_2 + HO_2$ and 18 % from $RO_2 + HO_2$) to $L(RO_X)$ during afternoon hours for 20 August.

In Fig. 5, the interconversion processes of the RO_x cycle in M0 are further analyzed, studying the turnover rates for $OH \rightarrow HO_2$, $OH \rightarrow RO_2$, $RO_2 \rightarrow HO_2$, and $HO_2 \rightarrow OH$. Specific details of OH loss reactions can also be obtained from the analysis of k_{OH} in Figs. 3g, h, and Fig. S2. In general, about half of the total OH loss rate was determined by reactions with measured hydrocarbons and CO, while the other half was determined by daughter products (e.g. HCHO and oxygenated products of isoprene) of measured hydrocarbons for both periods. The oxidation of anthropogenic (e.g. alkenes) and biogenic hydrocarbons (isoprene) showed comparable contributions to the total OH

RO₂ rate during southerly wind days while the oxidation of isoprene became the dominant pathway for 20 August.

ACPD

12, 10879–10936, 2012

HO_x photochemistry in Beijing

K. D. Lu et al.

Title Page **Abstract** Introduction Conclusions References

Figures

Full Screen / Esc

The RO₂ \rightarrow HO₂ reaction rate was dominated by NO reactions with peroxy radicals such as MO2, MACP, ISOP, ETEP and OLTP during southerly wind days, while it was dominated by those involving MO2, MACP, ISOP for 20 August. The HO₂ \rightarrow OH conversion was dominated by the reaction HO₂ + NO at all times. The HO₂ \rightarrow OH conversion rate approximately equals the sum of the production rates of peroxy radicals by OH reactions, i.e. $R(OH \rightarrow HO_2) + R(OH \rightarrow RO_2)$, indicating efficient radical recycling. The OH regeneration by $R(C=O)R'O_2 + HO_2 \rightarrow OH$ and the isoprene epoxide chemistry included in the base model have only a marginal impact on the total recycling rates. They contributed up to 2% for low NO_x conditions and were fully negligible at high NO_x. Consequently, the influence of these two mechanistic updates for the modelled HO_x concentrations is marginal. Only a few percent difference is found between M0 and RACM-MIM-GK, MCMv3.1 and MCMv3.2 (cf. Fig. S3 and Fig. S4).

3.4 $j(O^1D)$ dependence of OH

Measured OH and $j(O^1D)$ show a high correlation ($r^2 = 0.73$) (Fig. 6). Following the concept by Toenges-Schuller et al. (2006), the square of the linear correlation coefficient between observed OH and $j(O^1D)$ can be expressed as

$$r_{\text{OH},j(\text{O}^1\text{D})}^2 = (1 - e_{\text{OH},\text{OH}})(1 - e_{j(\text{O}^1\text{D}),j(\text{O}^1\text{D})})/(1 - e_{\text{OH},j(\text{O}^1\text{D})})^2$$
(4)

Here, $e_{i,j}$ denotes the relative error variance of a measured parameter i and $e_{i,j}$ represents the covariance of the errors of the two measured parameters i,j. According to Eq. (4), the true correlation coefficient between the OH and $j(O^1D)$ can be estimated by removing the LIF and FR instrument noise from $e_{OH,OH}$ and $e_{j(O^1D),j(O^1D)}$, respectively. Consequently, the real r^2 of the observed values is determined to be 0.80 which is much better than the correlation predicted by the base model ($r^2 = 0.63$). The fact that the current model cannot reproduce the observed high correlation between OH and $j(O^1D)$ seems to be a general feature, which is in line with previous results from other locations (Berresheim et al., 2003; Rohrer and Berresheim, 2006; Lu et al., 2012).

ACPD

12, 10879–10936, 2012

HO_x photochemistry in Beijing

K. D. Lu et al.

Title Page

Abstract Introduction

Conclusions References

Tables Figures

I ◆ ▶I

◆ ▶I

Back Close

Full Screen / Esc

Printer-friendly Version

Back

Printer-friendly Version

Interactive Discussion

When applying the empirical model (Eq. 5) proposed by Rohrer and Berresheim (2006), a least square fit of the observed OH and $j(O^1D)$ yields the parameters $a = 4.4 \times 10^6 \text{ cm}^{-3}$, $b = 0.88 \text{ and } c = 1.4 \times 10^6 \text{ cm}^{-3}$.

$$OH = a \times (j(O^{1}D)/10^{-5}s^{-1})^{b} + c$$
(5)

The derived value of b herein is higher than that reported for PRIDE-PRD2006 in South China (Lu et al., 2012) (b = 0.68), but is close to the value during the POPCORN campaign in North-East Germany (Ehhalt and Rohrer, 2000)(b =0.85). In principle, b reflects the combined effects of all photolytic processes (e.g., $d\{ln(j(NO_2))\}/d\{ln(j(O^1D))\}$, etc). However, for the three campaigns mentioned, the sensitivity ratio of the two most important photolysis frequencies, $d\{ln(j(NO_2))\}/d\{ln(j(O^1D))\}$, has essentially the same value of 0.5, so that the difference of b between Beijing and PRIDE-PRD2006 is not understood yet. A linear fit to the OH- $i(O^1D)$ relationship yields a slope of 4.0×10^{11} cm⁻³s and an offset of 1.6×10^6 cm⁻³ for Beijing. This slope is essentially the same as for PRIDE-PRD2006, both lying at the upper end of values so far reported in the literature (Lu et al., 2012, and reference therein).

NO_x dependence of OH

Besides solar radiation, the next most important influence on OH is expected from NO_v (Ehhalt, 1999; McKeen et al., 1997; Poppe et al., 1993; Weinstock et al., 1980). Figure 6c compares the NO_x dependence of measured and modelled OH after normalization to the mean value of $j(O^1D)$. The functional dependence of OH_{lnorm} on NO_x for the observed dataset shows a flat curve. This behavior does not agree with the model-predicted strong nonlinear dependence of OH on NO_x. The data at high NO_x correspond to observations during morning hours. Here, the small deviation between model and observation is mainly caused by the data from 20 August. At low NO_x, the model underestimates the measured OH data significantly by a factor up to 3 around

ACPD

12, 10879-10936, 2012

HO_x photochemistry in Beijing

K. D. Lu et al.

Title Page **Abstract** Introduction

> Conclusions References

Figures

Discussion

Paper



1 ppb of NO_x . The almost missing NO_x dependence looks similar to the behaviour at PRD, contrasting the results obtained in much cleaner air where the theoretical dependence was confirmed by measurements (Ehhalt, 1999; Ehhalt and Rohrer, 2000; Holland et al., 2003).

5 4 Discussion

4.1 Primary radical production in urban atmospheres

Primary radical production during CAREBeijing2006 originated from a diversity of sources. Dominating contributions came from the photolysis of O_3 , HONO, HCHO and dicarbonyls. The situation was similar to that reported in PRD (Lu et al., 2012; Li et al., 2012; Su et al., 2008) and Mexico City (Volkamer et al., 2010; Dusanter et al., 2009). In contrast, only one or two processes were found to dominate the RO_x production in other large cities. For example, photolysis of HONO was the dominant pathway (> 50%) in New York City (Ren et al., 2003), so did photolysis of O_3 (30–50%) in California (Volkamer et al., 2010), O_3 and HCHO photolysis (> 50–80%) in Milan (Alicke et al., 2002) and Nashville (Martinez et al., 2003), and photolysis of dicarbonyls plus ozonolysis of alkenes (60–90%) in Birmingham (Emmerson et al., 2005), London (Emmerson et al., 2007), and Tokyo (Kanaya et al., 2007).

4.2 OH model performance in different urban-influenced atmospheres

The comparison of measured and modelled HO_x for the days with prevailing wind from the south (Fig. 3, left column panels) demonstrates deficits in the current understanding of OH chemistry. When regionally aged air pollution was advected from the south, a strong underprediction of OH is found at low NO_x . A strong OH underprediction was also reported for the PRIDE-PRD2006 campaign (Hofzumahaus et al., 2009; Lu et al., 2012), where the atmospheric-chemical conditions were quite similar to that

ACPD

12, 10879–10936, 2012

HO_x photochemistry in Beijing

K. D. Lu et al.

Title Page

Abstract Introduction

Conclusions References

Tables Figures

l≼ ÞI

Back Close

Full Screen / Esc

Printer-friendly Version

HO_x photochemistry in Beijing

ACPD

12, 10879-10936, 2012

K. D. Lu et al.

Title Page **Abstract** Introduction Conclusions References **Figures**

Back

Full Screen / Esc

Printer-friendly Version

Interactive Discussion



of Yufa. Both sites, Yufa and PRD, are subject to rural and urban influences. Yufa is a more urban site which is influenced by biogenic and anthropogenic emissions from surrounding regions, while the measurement site in PRD was more rural, but exposed to advected aged pollution from the megacity Guangzhou. At both field sites a mixture of anthropogenic VOCs (mainly alkenes and aromatics) and biogenic VOCs (mainly isoprene) was observed, with a high total VOC reactivity in the range of 10-30 s during daytime. At slow, almost stagnant wind conditions, both field sites were exposed to aged air pollution most of the time. Another similarity is the mean diurnal variation of NO, which showed high values in the morning (typ. 1-20 ppb) and a strong decrease to values around 0.1–0.2 ppb in the afternoon.

A major result of the PRD study was the discovery of a significant NO dependence of the discrepancy between measured and modelled OH during daytime (Lu et al., 2012). The corresponding observed-to-modelled OH ratio is shown as open blue-square symbols in Fig. 7 a as a function of NO for $i(O^1D) > 0.5 \times 10^{-5} \text{ s}^{-1}$. Large model-measurement discrepancies of about a factor of 5 are found at the low-end of the NO scale. Towards higher NO, the discrepany decreases and the observed-tomodelled OH ratio becomes unity above 1 ppb NO. A very similar behaviour is found for the OH ratio at Yufa shown in Fig. 7b (open blue-square symbols). Here, the NO scale extends to even larger values according to the urban character of Yufa. Again, the largest observed-to-modelled OH ratios are found at the lowest NO values, reaching a factor of 2.6 at 0.1 ppb NO. Like at PRD, the discrepancy disappears above 1 ppb NO. Although the observed-to-modelled OH ratios for PRD and Yufa show a similar relative dependence on NO, the discrepancies in the low NO range at Yufa are significantly smaller than at PRD. This demonstrates that other factors besides NO also influence the OH underprediction.

The OH reactivity data in Fig. 7 show, that the total VOC reactivity at low NO was generally smaller at Yufa (about 16 s⁻¹) compared to PRD (about 20 s⁻¹). In the afternoon, the isoprene concentration was generally smaller at Yufa (about 0.8 ppb) compared to PRD (1.8 ppb), while anthropogenic pollutants had larger mixing ratios at Yufa (e.g.,

650 ppb CO, 4.5 ppb ethane, 1.8 ppb toluene) compared to PRD (420 ppb CO, 1.5 ppb ethane, 1.2 ppb toluene). Another difference was the much weaker solar actinic flux at Beijing (39.5° N, August) compared to the subtropical site in PRD (23.487° N, July). The possible influence of these conditions is considered in the model tests presented below.

Other field studies which investigated the OH chemistry in urban environments during summertime, took place in Los Angeles (George et al., 1999), Nashville (Martinez et al., 2003), New York (Ren et al., 2003), Tokyo (Kanaya et al., 2007), London (Emmerson et al., 2007), Mexcio City (Shirley et al., 2006; Sheehy et al., 2010; Dusanter et al., 2009) and Houston (Chen et al., 2010). A common feature of these cities are large VOC reactivities (10–200 s⁻¹) and generally high NO concentrations (1–70 ppb). For some cities, the models overpredict the summertime OH observations. For example, an overprediction by a factor of 1.24 and up to 1.5 was found in London (Emmerson et al., 2007) and Los Angeles (George et al., 1999), respectively. In the other cities, underpredictions by up to a factor of two were reported (cf., Table 1 in Chen et al., 2010). The general agreement within a factor of two is consistent with our observations at high NO values in Yufa and PRD.

Besides PRIDE-PRD2006 and CAREBeijing2006, only one other urban field study has reported a comparison of measured OH with model results that extends to low NO concentrations. Kanaya et al. (2007, Fig. 9d) report a NO dependence of measured and modelled OH concentrations at summertime in Tokyo over a range of 0.1–20 ppb NO. Above 1 ppb NO, they find a reasonable model-measurement agreement, but an increasing underprediction by the model towards decreasing NO values. They find an observed-to-modelled OH ratio of a factor of 2 around 0.2 ppb NO, which is similar to our findings (factor 2.6) in Yufa.

Missing OH recycling in the model has been proposed by Hofzumahaus et al. (2009) and Lu et al. (2012) as a reason for the OH discrepancy in PRD. Lu et al. (2012) discussed the similarity of the PRD results to observations in forests, where a significant underprediction of the measured OH has been found also (e.g., Tan et al., 2001;

ACPD

12, 10879–10936, 2012

HO_x photochemistry in Beijing

K. D. Lu et al.

Title Page

Abstract Introduction

Conclusions References

Tables Figures

I4 ≯I

■ Back Close

Full Screen / Esc

Printer-friendly Version



Interactive Discussion



Lelieveld et al., 2008; Ren et al., 2008; Whalley et al., 2011). Air masses above forests are characterized by high biogenic VOC reactivities, usually dominated by some ppb of isoprene, and low concentrations of NO owing to the lack of anthropogenic emissions. Like for PRD, missing OH recycling in the models was assumed to explain the 5 unexpectedly high OH concentrations in forests (Tan et al., 2001; Lelieveld et al., 2008; Paulot et al., 2009; Peeters and Müller, 2010; Whalley et al., 2011). Various new mechanisms were proposed to fill the gap between modelled and measured OH. In the following, we will test how well these mechanisms can explain the OH discrepancies that we found at Beijing.

Model tests

A model sensitivity study was performed by implementing different OH recycling mechanisms in the base model, listed in Table 4. The model scenarios M1 and M2 include additional recycling of peroxy radicals with an unidentified species X (M1) or Y (M2) as proposed in the PRD study (Hofzumahaus et al., 2009; Lu et al., 2012).

$$_{5}$$
 $HO_{2} + X (or Y) \rightarrow OH$ (R14a)

$$RO_2 + X \rightarrow HO_2 \tag{R14b}$$

Another scenario, M3a, incorporates the theoretically investigated Leuven Isoprene Mechanism (LIMO) by Peeters and Müller (2010), assuming fast isomerization of isoprene peroxy radicals (ISOP) and formation of isoprene hydroxyperoxy aldehydes (HPALDs) that may produce photochemically up to three OH radicals.

$$ISOP \rightarrow HO_2 + HPALDs \tag{R15}$$

$$HPALDs + hv \rightarrow 3 \times OH + HO_2$$
 (R16)

Scenario M3b uses the LIMO mechanism with a factor of 50 reduced isomerization rate of ISOP as suggested by an isoprene oxidation product study by Crounse et al. (2011).

ACPD

12, 10879–10936, 2012

HO_x photochemistry in Beijing

K. D. Lu et al.

Title Page

Abstract Introduction

Conclusions References

> **Figures Tables**

I₫ M

Back

Full Screen / Esc

Discussion Paper

Interactive Discussion

Scenario M4 contains the empirical Mainz Isoprene Mechanism MIM2⁺ (Taraborrelli et al., 2009; Lelieveld et al., 2008). MIM2⁺ assumes a fast production of OH through cross reactions of peroxy radicals with an OH yield of 2-4 for the conditions in Suriname (Lelieveld et al., 2008). Here, we assume

$$_{5}$$
 ISOP + HO₂ \rightarrow 4 × OH (R17)

Scenario M5 uses the MCMv3.2 as a benchmark test (cf., Sect. 2.2). As will be dicussed below, we have considered two more cases for a specific period (20 August 2006) with an additional primary source of OH (M6) and HO₂(M7).

4.3.1 Southerly wind days

Model results of the scenarios M0-M5 are compared to measurements of HO_v and k_{OH} in Fig. 8 for days with southerly wind.

MCMv3.2 (M5)

The comparison of the base model with MCMv3.2 allows to inspect the impact of a higher degree of mechanistic detail on the model results. The two model runs (M0, M5) show a relatively good agreement of OH, HO_2^* , HO_2 and k_{OH} during daytime, especially for the afternoon hours. The results indicate that the higher level of detail in the chemistry of MCMv3.2 compared to RACM-MIM-GK does not have a significant influence on the major discrepancies between observed and modelled OH in the afternoon. RACM-MIM-GK is therefore suitable as a base mechanism for the model tests. consistent with the findings from the PRD study (Lu et al., 2012). A slight difference of 18 % between OH calculated by M0 and M5 can be noted during the morning hours, resulting from a 30 % difference of the rate constants $k_{\text{OH+NO}_2}$ implemented in MCMv3.2 and RACM-MIM-GK. In the morning at high NO_x, OH losses are dominated by the reaction with NO₂ (Reaction R10) explaining the large sensitivity to k_{OH+NO_2} . The rate **ACPD**

12, 10879-10936, 2012

HO_x photochemistry in Beijing

K. D. Lu et al.

Title Page

Abstract Introduction

Conclusions References

Figures

Full Screen / Esc

constant implemented in RACM-MIM-GK is almost identical to the latest experimental results reported by Mollner et al. (2010). We find that this implementation in RACM-MIM-GK in comparison to that of MCMv3.2 shows a better agreement with observed OH concentrations in the high NO_x regime.

5 Additional recycling by X,Y (M1, M2)

In scenarios M1 and M2, two different kinds of generic radical recycling pathways are embedded in the model. Good agreement between observed and modelled OH concentrations could be achieved during daytime by numerical fitting of the generic species X and Y. The inclusion of the reactions with X or Y does not change the good model-measurement agreement of HO_2^* and k_{OH} values within experimental uncertainty, compared to the base case. The cause for the robust calculation of HO_2^* is diverse. In M1, the added recycling reactions of HO_2 and RO_2 change the production and destruction rates of HO_2 by roughly the same amount, so that the two effects cancel out. In M2, the reduction of HO_2 is compensated by the enhancement of RO_2 so that the resulting HO_2^* is still conserved. With respect to k_{OH} , the total reactivity of hydrocarbons, NO_x and CO are fixed to measurements and only the contribution from modelled OVOCs may be influenced by mechanistic model changes. Lou et al. (2010) showed for a similar case (PRD) that the OVOC reactivity is not very sensitive to changes in daytime OH, because the production and a major part of the destruction of OVOCs is driven by OH, compensating the influence of OH in the model.

In M1 and M2, the derived diurnal profiles of X and Y show some variability with maximum concentrations appearing at late afternoon hours (\approx 18:00 CNST) while minimum concentrations appeared in the morning hours (see Fig. S5). This correlates with the diurnal behavior of the required OH source (see Fig. 3a). The averaged concentration of X is equivalent to about 0.4 ppb NO during daytime, while the required Y concentration is up to 10 ppb in the late afternoon. Compared to PRIDE-PRD2006, the required concentration of X is about 50 % smaller, while the modelled HO₂ is about the same.

ACPD

12, 10879–10936, 2012

HO_x photochemistry in Beijing

K. D. Lu et al.

Title Page

Abstract Introduction

Conclusions References

Tables Figures

I ◀ ▶I

Back Close

Full Screen / Esc

Printer-friendly Version



Interactive Discussion



Thus, the missing OH source at Yufa has about half of the source strength required at PRD. The calculated concentration of Y in this study is close to that of PRD, but the modelled HO₂ concentration is much smaller in the afternoon. Again, the missing OH source is about half of the value needed in PRD.

We find that the mechanism M1 and M2 provides a description of measured OH only during daylight. After sunset, the reactions with X or Y are not sufficient to explain the observed OH levels. At night, a small, additional primary HO_x source is needed. Details of this analysis will be given in a separate publication.

As discussed by Lu et al. (2012), the nature of the unknown species X or Y has not been identified yet. Taking into accout the common observation that unexplained high daytime OH is found in areas with high VOC reactivities, i.e. in forests (e.g., Tan et al., 2001; Lelieveld et al., 2008; Ren et al., 2008; Whalley et al., 2011), PRD (Lu et al., 2012), Tokyo (Kanaya et al., 2007), and Beijing (this work), it is probable that the missing mechanism of OH recycling is linked to degradation products of biogenic and/or anthropogenic VOCs. In that sense, Reactions (R14a) and (R14b) must be considered generic place holders for more detailed mechanisms.

OH recycling from ISOP (M3, M4)

The observation of missing OH recycling in forests has led to the hypothesis that isoprene peroxy radicals (ISOP) may rapidly isomerize and reproduce OH efficiently in the absence of NO (Peeters and Müller, 2010; Lelieveld et al., 2008). This possibility is represented by the LIMO and MIM2⁺ schemes, respectively, which are tested in scenarios M3a and M4. Both mechanisms produce more OH than is consumed leading to radical amplification. Both scenarios yield very similar diurnal OH profiles (Fig. 8). In the morning, the additional isoprene peroxy radical chemistry given by Reactions (R16) and (R17) has almost no influence on OH owing to the dominant role of Reaction (R6) in the presence of high NO. In the afternoon, at a reduced NO level of about 100 ppt, the new isoprene chemical schemes become important and enhance the OH concentration **ACPD**

12, 10879-10936, 2012

HO_x photochemistry in Beijing

K. D. Lu et al.

Title Page **Abstract** Introduction

Conclusions References

Figures

Back

Full Screen / Esc

Printer-friendly Version

Interactive Discussion



by about a factor of 1.6. At daytime $(j(O^1D) > 0.5 \times 10^{-5} \text{ s}^{-1})$ a discrepancy of a factor of 1.6 remains between observed and modelled OH, much of which may be explained by a conservatively estimated combined measurement-and-model error of 45% (cf., Fig. 7). LIM0 and MIM2⁺ generate also systematically larger HO₂ and HO₂* concentrations than M0. The resulting HO₂ values still agree with the measured values within their errors. The modelled k_{OH} in scenarios M3a and M4 essentially agree with the measured values as well as in the previous secenarios M0-M2. In conclusion, the isoprene-based OH recycling mechanisms by Peeters and Müller (2010) and Lelieveld et al. (2008) have the potential to explain the missing daytime source of OH at Yufa. This outcome differs from the results at PRD, where a significant discrepancy of a factor of two remained between measured and modelled OH when the LIM or MIM2+ mechanisms were applied (cf., Fig. 7 and Lu et al., 2012). Based on a laboratory study of stable isoprene oxidation products, Crounse et al. (2011) concluded that the isomerization rate of ISOP in the LIM mechanism must be about 50 times slower than predicted by the ab inito calculations of Peeters and Müller (2010). Using the reduced rate in our model (M3b), no significant change of the modelled OH, HO₂ and RO₂ concentrations is found compared to the base case. Thus, if the conclusion by Crounse et al. (2011) is correct, the isomerization of isoprene peroxy radicals as proposed in the LIM mechanism would not be able to contribute significantly to the explanation of the observed OH discrepancy at Yufa.

Further discussion

Studies of ambient HO, during the field campaign HOxComp2005 in Jülich have shown relatively good agreement (within 30%) between modelled and measured OH (Elshorbany et al., 2012; Kanaya et al., 2012). Interestingly, agreement was found both for high and low NO concentrations, contrasting the PRD and Yufa results where significant OH discrepancies were found at similar isoprene concentrations at low NO. Although OH was well matched in the HOxComp studies, HO₂ was overpredicted by

ACPD

12, 10879-10936, 2012

HO_x photochemistry in Beijing

K. D. Lu et al.

Title Page **Abstract** Introduction

Conclusions References

Figures

Back

Full Screen / Esc

the models by up to a factor of two at low NO_x indicating a major deficit in the model description of HO_x recyling. An overpredicted HO₂ concentration implies an overestimation of the HO₂ to OH recycling rate. This and the good model-measurement agreement of OH means that a real OH source is missing in the model. In fact, the direct comparison of experimentally determined OH loss and production rates showed evidence of a missing OH source (2–5 ppb h⁻¹) specifically at low NO concentrations (Elshorbany et al., 2012), though much smaller than the average missing OH source at PRD (25 ppb h⁻¹) and Yufa (11 ppb h⁻¹). The possible reason for the different required source strengths could be the much shorter photochemical aging of isoprene at HOx-Comp (Kanaya et al., 2012), or the presence of much higher amounts of other, mostly anthropogenic VOCs at PRD and Yufa.

The uncertainty of the LIM mechanism and the fact that even the fast isomerization rate of ISOP would not be sufficient to resolve the complete OH discrepancy at PRD, gives room for speculations about recycling mechanisms linked to other VOCs. According to previous theoretical (Da Silva et al., 2010) and chamber (Bloss et al., 2005) studies, peroxy radicals from 1,3-butadiene and toluene have been postulated to produce OH in the absence of NO. This hypothesis is further supported in laboratory experiments by Birdsall and Elrod (2011) who conclude that bicyclic peroxy radicals from toluene may react with $\rm HO_2$ and form OH. However, specific rate constants are not yet known. In our case, 1,3-butadiene and toluene contribute only 0.6 % and 1.6 % of the total OH reactivity, while isoprene has a share of 43.5 % in the afternoon. Thus the impact of 1,3-butadiene and toluene alone would be likely very small. In any case, further laboratory studies of the chemical degradation of alkenes and aromatics at low NO will be needed to improve the understanding of $\rm HO_x$ in urban influenced atmospheres.

Another possibility to explain the OH discrepancy would be an interference in the OH measurement caused by VOC-related oxidation products. In order to check this possibility, we have tested our LIF instrument in the simulation chamber SAPHIR in Jülich by a measurement comparison with laser differential absorption spectroscopy (DOAS)

ACPD

12, 10879–10936, 2012

HO_x photochemistry in Beijing

K. D. Lu et al.

Title Page

Abstract Introduction

Conclusions References

Tables Figures

I∢ ►I

■ Back Close

Full Screen / Esc

Printer-friendly Version



Interactive Discussion



(Fuchs et al., 2012). Both instruments measured simultaneously daytime OH in air mixtures at conditions similar to those in PRD and Yufa. VOC reactivities were as high as 30 s⁻¹ and NO was kept low (0.1–0.3 ppb). No hints for artifacts in the OH measurements were observed for isoprene, methacrolein and various aromatics. Only in case of methyl-vinyl ketone (12 ppb on average) and toluene (70 ppb on average), LIF measurements were approximately 30-40% larger than the absorption based measurements. Given the much smaller concentrations of methyl-vinyl ketone and toluene at Yufa, the effect observed in SAPHIR is not a likely explanation for the OH discrepancies during CAREBeijing2006.

4.3.2 Special case: 20 August

The comparison of measured and modelled HO_v data at Yufa for the days with northerly wind (Fig. 3d, 20 August) yields an OH underprediction by up to a factor of two in the morning at high NO_v. The underpredicted OH is probably related to the overpredicted OH reactivity (Fig. 3h). On this day, freshly emitted pollutants from Beijing City were transported by a fast wind ($\approx 6 \,\mathrm{m\,s}^{-1}$) to the field site. It is possible that some emitted VOCs were less photochemically aged on their arrival at Yufa than assumed in the model, which calculates quasi steady-state concentrations of the products. Thus, the modelled contribution of OVOCs to $k_{\rm OH}$ may be overestimated in the model run. In order to account for this possibility, we have further introduced additional dilution with a lifetime of 8 h for calculated products to mimic a shorter time scale between emission and observation. The new model run, M0+ τ_{8h} , is able to reproduce the observed k_{OH} (Fig. 9c) because calculated OVOCs are reduced compared to the base model. However, both observed OH and HO₂ concentrations are underestimated up to a factor of two before 14:00 CNST. Similar results are obtained in model run M5+ τ_{8h} where the MCMv3.2 is applied instead of RACM-MIM-GK.

As a further test, additional primary production for OH (M6 + τ_{8h}) or HO₂ (M7 + τ_{8h}) is introduced in the model. The required production rates denoted Q(OH) and $Q(HO_2)$, respectively, are optimized to match the HO_x observations. In case of model run M6 + τ_{8h} , **ACPD**

12, 10879-10936, 2012

HO_x photochemistry in Beijing

K. D. Lu et al.

Title Page **Abstract** Introduction

Conclusions References

Figures

Back

very good agreement of modelled and measured OH is obtained when an average OH source of 3.6 ppb h⁻¹ is assumed for 08:00–14:00 CNST

(Fig. 9a). Essentially the same result is obtained when an average HO₂ source of 4 ppb h⁻¹ is used for 08:00–14:00 CNST. Also in case of HO₂, both scenarios yield practically the same diurnal profile, which is in better agreement with the observation than the base case (Fig. 9b). The good model-measurement agreement of k_{OH} in scenario $M0 + \tau_{8h}$ is not changed by the additional sources of OH or HO₂ (Fig. 9c). Apparently, the addition of a source of OH or HO₂ has almost the same effect on both HO₃ species, which is a result of fast interconversion between OH and HO₂. It can be concluded that a primary HO_v source is missing, but it remains an open question whether it is a source of OH or HO₂. Similar considerations of an unknown HO₂ source for high NO₂ conditions were reported for other urban plumes (Martinez et al., 2003; Ren et al., 2003; Kanaya et al., 2007; Sheehy et al., 2010; Dusanter et al., 2009). However, except for the two Mexico City campaigns (Sheehy et al., 2010; Dusanter et al., 2009), the missing HO_x source in previous campaigns were mainly deduced from the underestimation of observed HO2 concentrations which might be affected by the recently discovered interference for LIF HO₂ instruments (Fuchs et al., 2011).

Sensitivity model runs including additional OH recycling mechanisms (M1-M4) have also been applied to 20 August, including the additional removal process with a lifetime of 8 h. As expected, none of recycling mechanisms is able to explain the observed OH concentrations in the morning. The changes of modelled OH are marginal, because the conversion of peroxy radicals to OH is much slower than the reaction with NO at the high NO_v conditions on 20 August.

Summary and conclusions

Measurements of ambient HO_x concentrations and total OH reactivity were performed by an LIF instrument at a suburban site (Yufa) in the south of Beijing City as part of the comprehensive field campaign CAREBeijing2006 in summer 2006. Observed daily

ACPD

12, 10879-10936, 2012

HO_x photochemistry in Beijing

K. D. Lu et al.

Title Page **Abstract** Introduction Conclusions

Figures

References

Full Screen / Esc

Back

Printer-friendly Version



Interactive Discussion



maxima of OH and HO_2^* were in the range of $(4-17) \times 10^6$ cm⁻³ and $(2-24) \times 10^8$ cm⁻³, respectively. During daytime, OH reactivities were generally high (10-30 s⁻¹) mainly contributed by VOCs and their oxidation products. Together with simultaneously measured trace gas concentrations and photolysis frequencies, a suitable dataset was collected to characterize and examine the capability of established chemical mechanisms (RACM-MIM-GK and MCMv3.2) to reproduce the observed HO_v concentration levels in Beijing.

For most of the days, local air chemistry was influenced by aged air pollution that was advected by a slow, almost stagnant wind from the South. For these conditions, the production and destruction rates of OH, calculated from measurements, were found to be balanced in the morning at high NO_x. In the afternoon at low NO_x conditions, a missing OH source (10-20 ppb h⁻¹) was identified. The results from the OH budget analysis are consistent with a comparison between the observed HO, concentrations and results from a base model (RACM-MIM-GK). Observed OH concentrations can be reproduced by the model reasonably well during morning hours, while they are strongly underestimated in the afternoon. The observed-to-modelled OH ratio is found to be NO dependent. It reaches a value of 2.6 at 0.1 ppb NO and becomes unity at NO values above 1 ppb NO. On the other hand, the observed HO_2^* concentrations and k_{OH} are well captured by the model. The model results by RACM-MIM-GK are essentially confirmed by MCMv3.2 showing that the model-measurement discrepancies for OH are not caused by the lumped representation of organic species in the model.

After introducing an additional, generic recycling process $HO_2 \rightarrow OH$, the model is able to reproduce simultaneously the observed OH, HO_2^* and k_{OH} values. About half of the additional recycling flux is needed compared to the study in PRD (Lu et al., 2012), where a similar NO dependent OH discrepancy was found at high VOC reactivities. When recycling of OH from isoprene peroxy radicals as proposed by Lelieveld et al. (2008) and Peeters and Müller (2010) is implemented, much of the OH discrepancy at Yufa is removed, but a 40% underestimation still persists at low NO which can be explained by a conservative estimate of the model and measurement errors. However,

ACPD

12, 10879-10936, 2012

HO_x photochemistry in Beijing

K. D. Lu et al.

Title Page Introduction **Abstract**

Conclusions References

Figures

Back

Full Screen / Esc

there are still large uncertainties concerning the efficiency of OH recycling from isoprene peroxy radicals (e.g., Crounse et al., 2011). This and the fact that the isoprene mechanism could not explain the large discrepancy at PRD indicate need for additional laboratory studies of the oxidation chemistry of isoprene, and possibly alkenes and aromatics at low NO conditions.

For a special case, 20 August, when the Beijing city plume was enountered, an additional primary HO_x source on average of about 4 ppb h^{-1} and an additional dilution process with 8 h lifetime were required to reproduce the observed HO_x and k_{OH} at high NO_x conditions in the morning. Similar considerations of an unknown HO_x source for high NO_x conditions were reported for other urban plumes (Martinez et al., 2003; Ren et al., 2003; Kanaya et al., 2007; Sheehy et al., 2010; Dusanter et al., 2009). However, except for the two Mexico City campaigns (Sheehy et al., 2010; Dusanter et al., 2009), the missing HO_x source in previous campaigns were mainly deduced from the underestimation of observed HO_2 concentrations which might be affected by the recently discovered interference for LIF HO_2 instruments (Fuchs et al., 2011).

At CAREBeijing2006, the primary production of RO_X radicals was generally large (\sim 7 ppb h $^{-1}$) and dominated by photolysis of O_3 , HONO, HCHO and dicarbonyls. Half of the production rate was determined by observed parameters (O_3 , HONO) while the other half was contributed by modelled species (OVOCs). A similar situation applies to the radical conversion of OH to HO_2 and RO_2 . This highlights the importance of OVOCs for understanding the HO_X radical budgets and emphasizes the need for direct measurements of oxygenated products such as HCHO, dicarbonyls, MACR, MVK and potentially HPALD in future field campaigns and laboratory studies.

Supplementary material related to this article is available online at: http://www.atmos-chem-phys-discuss.net/12/10879/2012/acpd-12-10879-2012-supplement.pdf.

ACPD

12, 10879–10936, 2012

HO_x photochemistry in Beijing

K. D. Lu et al.

Printer-friendly Version

Full Screen / Esc

Back



Interactive Discussion



Acknowledgements. This work was supported by National Natural Science Foundation of China (Major Program: 21190052), the Ministry of Science and Technology of China (No. 2002CB410801), the Beijing Council of Science and Technology (No. HB200504-6 and No. HB200504-2), and EU project PEGASOS (grant no. 265307). The authors would like to thank the CAREBeijing2006 science team, especially S. Guo, X. H. Wang, N. Takegawa for technical help and support at the field site.

References

30

- Achtert, P., Birmili, W., Nowak, A., Wehner, B., Wiedensohler, A., Takegawa, N., Kondo, Y., Miyazaki, Y., Hu, M., and Zhu, T.: Hygroscopic growth of tropospheric particle number size distributions over the North China Plain, J. Geophys. Res., 114, D00G07, doi:10.1029/2008JD010921, 2009, 10886
- Alicke, B., Platt, U., and Stutz, J.: Impact of nitrous acid photolysis on the total hydroxyl radical budget during the Limitation of Oxidant Production/Pianura Padana Produzione di Ozono study in Milan, J. Geophys. Res., 107, 8196, doi:10.1029/2000JD000075, 2002. 10900
- Amedro, D., Parker, A. E., Schoemaecker, C., and Fittschen, C.: Direct observation of OH radicals after 565 nm multi-photon excitation of NO₂ in the presence of H₂O, Chem. Phys. Lett., 513, 12-16, doi:10.1016/j.cplett.2011.07.062, 2011. 10897
 - Berresheim, H., Plass-Dülmer, C., Elste, T., Mihalopoulos, N., and Rohrer, F.: OH in the coastal boundary layer of Crete during MINOS: Measurements and relationship with ozone photolysis, Atmos. Chem. Phys., 3, 639-649, doi:10.5194/acp-3-639-2003, 2003. 10898
 - Birdsall, A. W. and Elrod, M. J.: Comprehensive NO-dependent study of the products of the oxidation of atmospherically relevant aromatic compounds, J. Phys. Chem. Ref. Data, 115, 5397-5407, 2011, 10908
- Bloss, C., Wagner, V., Jenkin, M. E., Volkamer, R., Bloss, W. J., Lee, J. D., Heard, D. E., Wirtz, K., Martin-Reviejo, M., Rea, G., Wenger, J. C., and Pilling, M. J.: Development of a detailed chemical mechanism (MCMv3.1) for the atmospheric oxidation of aromatic hydrocarbons, Atmos. Chem. Phys., 5, 641-664, doi:10.5194/acp-5-641-2005, 2005. 10908
- Bohn, B., Corlett, G. K., Gillmann, M., Sanghavi, S., Stange, G., Tensing, E., Vrekoussis, M., Bloss, W. J., Clapp, L. J., Kortner, M., Dorn, H.-P., Monks, P. S., Platt, U., Plass-Dülmer, C., Mihalopoulos, N., Heard, D. E., Clemitshaw, K. C., Meixner, F. X., Prevot, A. S. H., and

ACPD

12, 10879–10936, 2012

HO_x photochemistry in Beijing

K. D. Lu et al.

Title Page

Abstract Introduction

Conclusions References

Figures

Back

Full Screen / Esc

Schmitt, R.: Photolysis frequency measurement techniques: results of a comparison within the ACCENT project, Atmos. Chem. Phys., 8, 5373-5391, doi:10.5194/acp-8-5373-2008,

Brauers, T., Hausmann, M., Bister, A., Kraus, A., and Dorn, H.-P.: OH radicals in the boundary layer of the Atlantic Ocean 1. Measurements by long-path absorption spectroscopy, J. Geophys. Res., 106, 7399-7414, 2001. 10884

2008. 10888

20

Butler, T. M., Taraborrelli, D., Brühl, C., Fischer, H., Harder, H., Martinez, M., Williams, J., Lawrence, M. G., and Lelieveld, J.: Improved simulation of isoprene oxidation chemistry with the ECHAM5/MESSy chemistry-climate model: lessons from the GABRIEL airborne field campaign, Atmos. Chem. Phys., 8, 4529-4546, doi:10.5194/acp-8-4529-2008, 2008. 10927

Carr, S., Heard, D. E., and Blitz, M. A.: Comment on Atmospheric hydroxyl radical production from electronically excited NO₂ and H₂O, Science, 324, 336-336, doi:10.1126/science.1166669.2009.10897

Chan, C. K. and Yao, X.: Air pollution in mega cities in China, Atmos. Environ., 42, 1–42, 2008. 10885

Chen, S., Ren, X., Mao, J., Chen, Z., Brune, W. H., Lefer, B., Rappenglück, B., Flynn, J., Olson, J., and Crawford, J. H.: A comparison of chemical mechanisms based on TRAMP-2006 field data, Atmos. Environ., 44, 4116-4125, 2010. 10902

Cheng, Y. F., Berghof, M., Garland, R. M., Wiedensohler, A., Wehner, B., Muller, T., Su, H., Zhang, Y. H., Achtert, P., Nowak, A., Poschl, U., Zhu, T., Hu, M., and Zeng, L. M.: Influence of soot mixing state on aerosol light absorption and single scattering albedo during air mass aging at a polluted regional site in Northeastern China, J. Geophys. Res., 114, D00G10, doi:10.1029/2008JD010883, 2009. 10886

Crounse, J. D., Paulot, F., Kjaergaard, H. G., and Wennberg, P. O.: Peroxy radical isomerization in the oxidation of isoprene, Phys. Chem. Chem. Phys., 13, 13607-13613, doi:10.1039/c1cp21330j, 2011. 10884, 10903, 10907, 10912, 10927

Da Silva, G., Graham, C., and Wang, Z. F.: Unimolecular beta-hydroxyperoxy radical decomposition with OH recycling in the photochemical oxidation of isoprene, Environ. Sci. Technol., 44, 250-256, doi:10.1021/es900924d, 2010, 10908

30 Dillon, T. J. and Crowley, J. N.: Direct detection of OH formation in the reactions of HO₂ with CH₃C(O)O₂ and other substituted peroxy radicals, Atmos. Chem. Phys., 8, 4877–4889, doi:10.5194/acp-8-4877-2008, 2008. 10890, 10927

ACPD

12, 10879–10936, 2012

HO_x photochemistry in Beijing

K. D. Lu et al.

Title Page

Abstract Introduction

Conclusions References

Tables **Figures**

I₫

Full Screen / Esc

Back

Printer-friendly Version



Dodge, M. C.: Chemical oxidant mechanisms for air quality modeling: critical review, Atmos. Environ., 34, 2103–2130, 2000. 10884

Dunlea, E. J., Herndon, S. C., Nelson, D. D., Volkamer, R. M., San Martini, F., Sheehy, P. M., Zahniser, M. S., Shorter, J. H., Wormhoudt, J. C., Lamb, B. K., Allwine, E. J., Gaffney, J. S., Marley, N. A., Grutter, M., Marquez, C., Blanco, S., Cardenas, B., Retama, A., Ramos Villegas, C. R., Kolb, C. E., Molina, L. T., and Molina, M. J.: Evaluation of nitrogen dioxide chemiluminescence monitors in a polluted urban environment, Atmos. Chem. Phys., 7, 2691–2704, doi:10.5194/acp-7-2691-2007, 2007. 10889

Dusanter, S., Vimal, D., Stevens, P. S., Volkamer, R., Molina, L. T., Baker, A., Meinardi, S., Blake, D., Sheehy, P., Merten, A., Zhang, R., Zheng, J., Fortner, E. C., Junkermann, W., Dubey, M., Rahn, T., Eichinger, B., Lewandowski, P., Prueger, J., and Holder, H.: Measurements of OH and HO₂ concentrations during the MCMA-2006 field campaign – Part 2: Model comparison and radical budget, Atmos. Chem. Phys., 9, 6655–6675, doi:10.5194/acp-9-6655-2009, 2009. 10895, 10900, 10902, 10910, 10912

Ehhalt, D. H.: Photooxidation of trace gases in the troposphere, Phys. Chem. Chem. Phys., 1, 5401–5408, 1999. 10882, 10884, 10899, 10900

Ehhalt, D. H. and Rohrer, F.: Dependence of the OH concentration on solar UV, J. Geophys. Res., 105, 3565–3571, 2000. 10899, 10900

Elshorbany, Y. F., Kleffmann, J., Hofzumahaus, A., Kurtenbach, R., Wiesen, P., Brauers, T., Bohn, B., Dorn, H.-P., Fuchs, H., Holland, F., Rohrer, F., Tillmann, R., Wegener, R., Wahner, A., Kanaya, Y., Yoshino, A., Nishida, S., Kajii, Y., Martinez, M., Kubistin, D., Harder, H., Lelieveld, J., Elste, T., Plass-Dülmer, C., Stange, G., Berresheim, H., and Schurath, U.: HO_x budgets during HO_x Comp: A case study of HO_x chemistry under NO_x -limited conditions, J. Geophys. Res., 117, D03307, doi:10.1029/2011JD017008, 2012. 10907, 10908

20

Emmerson, K. M., Carslaw, N., and Pilling, M. J.: Urban atmospheric chemistry during the PUMA campaign 2: Radical budgets for OH, HO₂ and RO₂, J. Atmos. Chem., 52, 165–183, 2005. 10900

Emmerson, K. M., Carslaw, N., Carslaw, D. C., Lee, J. D., McFiggans, G., Bloss, W. J., Gravestock, T., Heard, D. E., Hopkins, J., Ingham, T., Pilling, M. J., Smith, S. C., Jacob, M., and Monks, P. S.: Free radical modelling studies during the UK TORCH Campaign in Summer 2003, Atmos. Chem. Phys., 7, 167–181, doi:10.5194/acp-7-167-2007, 2007. 10900, 10902

Finlayson-Pitts, B. J. and Pitts Jr., J. N.: Chemistry of the Upper and Lower Atmosphere: Theory, Experiments and Applications, Academic Press, San Diego, 2000. 10882

ACPD

12, 10879–10936, 2012

HO_x photochemistry in Beijing

K. D. Lu et al.

Title Page

Abstract Introduction

Conclusions References

Tables Figures

■ ► Back Close

I₫

Full Screen / Esc

Printer-friendly Version



Fuchs, H., Bohn, B., Hofzumahaus, A., Holland, F., Lu, K. D., Nehr, S., Rohrer, F., and Wahner, A.: Detection of HO_2 by laser-induced fluorescence: calibration and interferences from RO_2 radicals, Atmos. Meas. Tech., 4, 1209–1225, doi:10.5194/amt-4-1209-2011, 2011. 10887, 10910, 10912

Fuchs, H., Dorn, H.-P., Bachner, M., Bohn, B., Brauers, T., Gomm, S., Hofzumahaus, A., Holland, F., Nehr, S., Rohrer, F., Tillmann, R., and Wahner, A.: Comparison of OH concentration measurements by DOAS and LIF during SAPHIR chamber experiments at high OH reactivity and low NO concentration, Atmos. Meas. Tech. Discuss., 5, 2077–2110, doi:10.5194/amtd-5-2077-2012, 2012. 10909

Garland, R. M., Schmid, O., Nowak, A., Achtert, P., Wiedensohler, A., Gunthe, S. S., Takegawa, N., Kita, K., Kondo, Y., Hu, M., Shao, M., Zeng, L. M., Zhu, T., Andreae, M. O., and Poschl, U.: Aerosol optical properties observed during Campaign of Air Quality Research in Beijing 2006 (CAREBeijing-2006): characteristic differences between the inflow and outflow of Beijing city air, J. Geophys. Res., 114, D00G04, doi:10.1029/2008JD010780, 2009. 10886, 10893

Geiger, H., Barnes, I., Bejan, I., Benter, T., and Spittler, M.: The tropospheric degradation of isoprene: an updated module for the regional atmospheric chemistry mechanism, Atmos. Environ., 37, 1503–1519, 2003. 10890

George, L. A., Hard, T. M., and O'Brien, R. J.: Measurement of free radicals OH and HO₂ in Los Angeles smog, J. Geophys. Res., 104, 11643–11655, 1999. 10902

Gunthe, S. S., Rose, D., Su, H., Garland, R. M., Achtert, P., Nowak, A., Wiedensohler, A., Kuwata, M., Takegawa, N., Kondo, Y., Hu, M., Shao, M., Zhu, T., Andreae, M. O., and Pöschl, U.: Cloud condensation nuclei (CCN) from fresh and aged air pollution in the megacity region of Beijing, Atmos. Chem. Phys., 11, 11023–11039, doi:10.5194/acp-11-11023-2011, 2011. 10893

Hallquist, M., Wenger, J. C., Baltensperger, U., Rudich, Y., Simpson, D., Claeys, M., Dommen, J., Donahue, N. M., George, C., Goldstein, A. H., Hamilton, J. F., Herrmann, H., Hoffmann, T., Iinuma, Y., Jang, M., Jenkin, M. E., Jimenez, J. L., Kiendler-Scharr, A., Maenhaut, W., McFiggans, G., Mentel, Th. F., Monod, A., Prévôt, A. S. H., Seinfeld, J. H., Surratt, J. D., Szmigielski, R., and Wildt, J.: The formation, properties and impact of secondary organic aerosol: current and emerging issues, Atmos. Chem. Phys., 9, 5155–5236, doi:10.5194/acp-9-5155-2009, 2009. 10883

ACPD

12, 10879–10936, 2012

HO_x photochemistry in Beijing

K. D. Lu et al.

Title Page

© BY

Printer-friendly Version

Interactive Discussion

10916

Heland, J., Kleffmann, J., Kurtenbach, R., and Wiesen, P.: A new instrument to measure gaseous nitrous acid (HONO) in the atmosphere, Environ. Sci. Techol., 35, 3207–3212, doi:10.1021/es000303t, 2001. 10889

Hofzumahaus, A., Rohrer, F., Lu, K., Bohn, B., Brauers, T., Chang, C. C., Fuchs, H., Holland, F., Kita, K., Kondo, Y., Li, X., Lou, S., Shao, M., Zeng, L., Wahner, A., and Zhang, Y.: Amplified trace gas removal in the troposphere, Science, 324, 1702–1704, 2009. 10884, 10890, 10894, 10900, 10902, 10903, 10927

Holland, F., Hofzumahaus, A., Schäfer, J., Kraus, A., and Pätz, H.-W.: Measurements of OH and HO₂ radical concentrations and photolysis frequencies during BERLIOZ, J. Geophys. Res., 108, 8246, doi:10.1029/2001JD001393, 2003. 10900

Jenkin, M. E., Saunders, S. M., Wagner, V., and Pilling, M. J.: Protocol for the development of the Master Chemical Mechanism, MCM v3 (Part B): tropospheric degradation of aromatic volatile organic compounds, Atmos. Chem. Phys., 3, 181–193, doi:10.5194/acp-3-181-2003, 2003. 10884

Jenkin, M. E., Hurley, M. D., and Wallington, T. J.: Investigation of the radical product channel of the CH₃C(O)O₂ + HO₂ reaction in the gas phase, Phys. Chem. Chem. Phys., 9, 3149–3162, 2007. 10890, 10927

Jenkin, M. E., Hurley, M. D., and Wallington, T. J.: Investigation of the radical product channel of the $CH_3OCH_2O_2 + HO_2$ reaction in the gas phase, J. Phys. Chem. A, 114, 408–416, 2010. 10927

20

Jimenez, J. L., Canagaratna, M. R., Donahue, N. M., Prevot, A. S. H., Zhang, Q., Kroll, J. H., DeCarlo, P. F., Allan, J. D., Coe, H., Ng, N. L., Aiken, A. C., Docherty, K. S., Ulbrich, I. M., Grieshop, A. P., Robinson, A. L., Duplissy, J., Smith, J. D., Wilson, K. R., Lanz, V. A., Hueglin, C., Sun, Y. L., Tian, J., Laaksonen, A., Raatikainen, T., Rautiainen, J., Vaattovaara, P., Ehn, M., Kulmala, M., Tomlinson, J. M., Collins, D. R., Cubison, M. J., Dunlea, E. J., Huffman, J. A., Onasch, T. B., Alfarra, M. R., Williams, P. I., Bower, K., Kondo, Y., Schneider, J., Drewnick, F., Borrmann, S., Weimer, S., Demerjian, K., Salcedo, D., Cottrell, L., Griffin, R., Takami, A., Miyoshi, T., Hatakeyama, S., Shimono, A., Sun, J. Y., Zhang, Y. M., Dzepina, K., Kimmel, J. R., Sueper, D., Jayne, J. T., Herndon, S. C., Trimborn, A. M., Williams, L. R., Wood, E. C., Middlebrook, A. M., Kolb, C. E., Baltensperger, U., and Worsnop, D. R.: Evolution of organic aerosols in the atmosphere, Science, 326, 1525–1529, 2009. 10883

ACPD

12, 10879–10936, 2012

HO_x photochemistry in Beijing

K. D. Lu et al.

Title Page

Abstract Introduction

Conclusions References

Tables Figures

I ■ ▶I

■ ▶I

Back Close

Full Screen / Esc

Discussion

Paper

Kanaya, Y., Cao, R. Q., Akimoto, H., Fukuda, M., Komazaki, Y., Yokouchi, Y., Koike, M., Tanimoto, H., Takegawa, N., and Kondo, Y.: Urban photochemistry in Central Tokyo: 1. Observed and modeled OH and HO₂ radical concentrations during the winter and summer of 2004, J. Geophys. Res., 112, D21312, doi:10.1029/2007JD008670, 2007. 10884, 10900, 10902, 10906, 10910, 10912

Kanaya, Y., Hofzumahaus, A., Dorn, H.-P., Brauers, T., Fuchs, H., Holland, F., Rohrer, F., Bohn, B., Tillmann, R., Wegener, R., Wahner, A., Kajii, Y., Miyamoto, K., Nishida, S., Watanabe, K., Yoshino, A., Kubistin, D., Martinez, M., Rudolf, M., Harder, H., Berresheim, H., Elste, T., Plass-Dülmer, C., Stange, G., Kleffmann, J., Elshorbany, Y., and Schurath, U.: Comparisons of observed and modeled OH and HO₂ concentrations during the ambient measurement period of the HO_xComp field campaign, Atmos. Chem. Phys., 12, 2567–2585, doi:10.5194/acp-12-2567-2012, 2012. 10884, 10907, 10908

Karl, M., Dorn, H.-P., Holland, F., Koppmann, R., Poppe, D., Rupp, L., Schaub, A., and Wahner, A.: Product study of the reaction of OH radicals with isoprene in the atmosphere simulation chamber SAPHIR, J. Atmos. Chem., 55, 167–187, 2006. 10890

Kleffmann, J., Lörzer, J., Wiesen, P., Kern, C., Trick, S., Volkamer, R., Rodenas, M., and Wirtz, K.: Intercomparison of the DOAS and LOPAP techniques for the detection of nitrous acid (HONO), Atmos. Environ., 40, 3640–3652, 2006. 10889

Lawrence, M. G., Jöckel, P., and von Kuhlmann, R.: What does the global mean OH concentration tell us?, Atmos. Chem. Phys., 1, 37–49, doi:10.5194/acp-1-37-2001, 2001. 10882

Lelieveld, J., Butler, T. M., Crowley, J. N., Dillon, T. J., Fischer, H., Ganzeveld, L., Harder, H., Lawrence, M. G., Martinez, M., Taraborelli, D., and Williams, J.: Atmospheric oxidation capacity sustained by a tropical forest, Nature, 452, 737–740, 2008. 10884, 10903, 10904, 10906, 10907, 10911, 10927

Li, S. P., Matthews, J., and Sinha, A.: Atmospheric hydroxyl radical production from electronically excited NO₂ and H₂O, Science, 319, 1657–1660, 2008. 10897

Li, X., Brauers, T., Häseler, R., Bohn, B., Fuchs, H., Hofzumahaus, A., Holland, F., Lou, S., Lu, K. D., Rohrer, F., Hu, M., Zeng, L. M., Zhang, Y. H., Garland, R. M., Su, H., Nowak, A., Wiedensohler, A., Takegawa, N., Shao, M., and Wahner, A.: Exploring the atmospheric chemistry of nitrous acid (HONO) at a rural site in Southern China, Atmos. Chem. Phys., 12, 1497–1513, doi:10.5194/acp-12-1497-2012, 2012. 10889, 10900

Lou, S., Holland, F., Rohrer, F., Lu, K., Bohn, B., Brauers, T., Chang, C. C., Fuchs, H., Häseler, R., Kita, K., Kondo, Y., Li, X., Shao, M., Zeng, L., Wahner, A., Zhang, Y., Wang, W.,

ACPD

12, 10879–10936, 2012

HO_x photochemistry in Beijing

K. D. Lu et al.

Title Page

Abstract Introduction

Conclusions References

Tables Figures

l∢ ≯l

■ Back Close

Full Screen / Esc

Printer-friendly Version

and Hofzumahaus, A.: Atmospheric OH reactivities in the Pearl River Delta – China in summer 2006: measurement and model results, Atmos. Chem. Phys., 10, 11243–11260, doi:10.5194/acp-10-11243-2010, 2010. 10887, 10905

Lu, K. D., Zhang, Y. H., Su, H., Brauers, T., Chou, C. C., Hofzumahaus, A., Liu, S. C., Kita, K., Kondo, Y., Shao, M., Wahner, A., Wang, J. L., Wang, X. S., and Zhu, T.: Oxidant (O₃ + NO₂) production processes and formation regimes in Beijing, J. Geophys. Res., 115, D07303, doi:10.1029/2009JD012714, 2010. 10885

Lu, K. D., Rohrer, F., Holland, F., Fuchs, H., Bohn, B., Brauers, T., Chang, C. C., Häseler, R., Hu, M., Kita, K., Kondo, Y., Li, X., Lou, S. R., Nehr, S., Shao, M., Zeng, L. M., Wahner, A., Zhang, Y. H., and Hofzumahaus, A.: Observation and modelling of OH and HO₂ concentrations in the Pearl River Delta 2006: a missing OH source in a VOC rich atmosphere, Atmos. Chem. Phys., 12, 1541–1569, doi:10.5194/acp-12-1541-2012, 2012. 10884, 10886, 10887, 10890, 10891, 10898, 10899, 10900, 10901, 10902, 10903, 10904, 10906, 10907, 10911, 10927, 10934

Mao, J., Ren, X., Chen, S., Brune, W. H., Chen, Z., Martinez, M., Harder, H., Lefer, B., Rappenglück, B., Flynn, J., and Leuchner, M.: Atmospheric oxidation capacity in the summer of Houston 2006: comparison with summer measurements in other metropolitan studies, Atmos. Environ., 44, 4107–4115, doi:10.1016/j.atmosenv.2009.01.013, 2010. 10884, 10895

20

Martinez, M., Harder, H., Kovacs, T. A., Simpas, J. B., Bassis, J., Lesher, R., Brune, W. H., Frost, G. J., Williams, E. J., Stroud, C. A., Jobson, B. T., Roberts, J. M., Hall, S. R., Shetter, R. E., Wert, B., Fried, A., Alicke, B., Stutz, J., Young, V. L., White, A. B., and Zamora, R. J.: OH and HO₂ concentrations, sources, and loss rates during the Southern Oxidants Study in Nashville, Tennessee, summer 1999, J. Geophys. Res., 108, 4617, doi:10.1029/2003JD003551, 2003. 10900, 10902, 10910, 10912

Matsui, H., Koike, M., Kondo, Y., Takegawa, N., Kita, K., Miyazaki, Y., Hu, M., Chang, S. Y., Blake, D. R., Fast, J. D., Zaveri, R. A., Streets, D. G., Zhang, Q., and Zhu, T.: Spatial and temporal variations of aerosols around Beijing in summer 2006: model evaluation and source apportionment, J. Geophys. Res., 114, D00G13, doi:10.1029/2008JD010906, 2009. 10893

McKeen, S. A., Mount, G., Eisele, F., Williams, E., Harder, J., Goldan, P., Kuster, W., Liu, S. C., Baumann, K., Tanner, D., Fried, A., Sewell, S., Cantrell, C., and Shetter, R.: Photochemical modeling of hydroxyl and its relationship to other species during the Tropospheric OH Photochemistry Experiment, J. Geophys. Res., 102, 6467–6493, 1997. 10899

ACPD

12, 10879–10936, 2012

HO_x photochemistry in Beijing

K. D. Lu et al.

Title Page

Abstract Introduction

Conclusions References

Tables Figures

4

▶I

I₫

Back

Full Screen / Esc

Printer-friendly Version



ACPD 12, 10879–10936, 2012

HO_x photochemistry in Beijing

K. D. Lu et al.

- - Interactive Discussion
 - © BY

- Mollner, A. K., Valluvadasan, S., Feng, L., Sprague, M. K., Okumura, M., Milligan, D. B., Bloss, W. J., Sander, S. P., Martien, P. T., Harley, R. A., McCoy, A. B., and Carter, W. P. L.: Rate of gas phase association of hydroxyl radical and nitrogen dioxide, Science, 330, 646–649, 2010. 10905
- Monks, P. S., Granier, C., Fuzzie, S., Stohl, A., Williams, M., Akimoto, H., Amman, M., Baklanov, A., Baltensperger, U., Bey, I., Blake, N., Blake, R., Carslaw, K., Cooper, O., Dentener, F., Fowler, D., Fragkou, E., Frost, G., Generoso, S., Ginoux, P., Grewe, V., Guenther, A., Hansson, H. C., Henne, S., Hjorth, J., Hofzumahaus, A., Huntrieser, H., Isaksen, I. S. A., Jenkin, M. E., Kaiser, J., Kanakidou, M., Klimont, Z., Kulmala, M., Laj, P., Lawrence, M., Lee, J., Liousse, C., Maione, M., McFiggans, G., Metzger, A., Mieville, A., Moussiopoulos, N., Orlando, J., O'Dowd, C., Palmer, P., Parrish, D., Petzold, A., Platt, U., Poeschl, U., Prévôt, A. S. H., Reeves, C. E., Reimann, S., Rudich, Y., Sellegri, K., Steinbrecher, R., Simpson, D., ten Brink, H., Theloke, J., van der Werf, G. R., Vautard, R., Vestreng, V., Vlachokostas, C., and vonGlasow, R.: Atmospheric composition change global and regional air guality, Atmos. Environ., 43, 5268–5350, 2009. 10882
 - Parrish, D. D. and Zhu, T.: Clean air for megacities, Science, 326, 674–675, 2009. 10885 Paulot, F., Crounse, J. D., Kjaergaard, H. G., Kroll, J. H., Seinfeld, J. H., and Wennberg, P. O.: Isoprene photooxidation: new insights into the production of acids and organic nitrates, Atmos. Chem. Phys., 9, 1479–1501, doi:10.5194/acp-9-1479-2009, 2009. 10884, 10890, 10903, 10927
 - Peeters, J. and Müller, J.-F.: HO_x radical regeneration in isoprene oxidation via peroxy radical isomerisations. II: Experimental evidence and global impact, Phys. Chem. Chem. Phys., 12, 14227–14235, doi:10.1039/c0cp00811g, 2010. 10884, 10903, 10906, 10907, 10911, 10927
 - Poppe, D., Wallasch, M., and Zimmermann, J.: The Dependence of the concentration of OH on its precursors under moderately polluted conditions: a model study, J. Atmos. Chem., 16, 61–78, 1993. 10899
 - Pöschl, U., von Kuhlmann, R., Poisson, N., and Crutzen, P. J.: Development and intercomparison of condensed isoprene oxidation mechanisms for global atmospheric modeling, J. Atmos. Chem., 37, 29–52, 2000. 10890
- Pugh, T. A. M., MacKenzie, A. R., Hewitt, C. N., Langford, B., Edwards, P. M., Furneaux, K. L., Heard, D. E., Hopkins, J. R., Jones, C. E., Karunaharan, A., Lee, J., Mills, G., Misztal, P., Moller, S., Monks, P. S., and Whalley, L. K.: Simulating atmospheric composition over

Discussion Paper

Interactive Discussion



a South-East Asian tropical rainforest: performance of a chemistry box model, Atmos. Chem. Phys., 10, 279-298, doi:10.5194/acp-10-279-2010, 2010. 10884

Ren, X., Harder, H., Martinez, M., Lesher, R. L., Oliger, A., Simpas, J. B., Brune, W. H., Schwab, J. J., Demerjian, K. L., He, Y., Zhou, X., and Gao, H.: OH and HO₂ chemistry in the urban atmosphere of New York City, Atmos. Environ., 37, 3639-3651, 2003. 10900, 10902, 10910, 10912

Ren, X., Olson, J. R., Crawford, J. H., Brune, W. H., Mao, J., Long, R. B., Chen, G., Avery, M. A., Sachse, G. W., Barrick, J. D., Diskin, G. S., Huey, L. G., Fried, A., Cohen, R. C., Heikes, B., Wennberg, P., Singh, H. B., Richard, D. R. B., and Shetter, E.: HO_v chemistry during INTEX-A 2004: observation, model calculations and comparison with previous studies, J. Geophys. Res., 113, D05310, doi:10.1029/2007JD009166, 2008. 10884, 10903, 10906

Richter, A., Burrows, J. P., Nüß, H., Granier, C., and Niemeier, U.: Increase of tropospheric nitrogen dioxide over China observed from space, Nature, 437, 129-132, 2005. 10885

Rohrer, F. and Berresheim, H.: Strong correlation between levels of tropospheric hydroxyl radicals and solar ultraviolet radiation, Nature, 442, 184-187, 2006, 10884, 10898, 10899

Saunders, S. M., Jenkin, M. E., Derwent, R. G., and Pilling, M. J.: Protocol for the development of the Master Chemical Mechanism, MCM v3 (Part A): tropospheric degradation of nonaromatic volatile organic compounds, Atmos. Chem. Phys., 3, 161-180, doi:10.5194/acp-3-161-2003, 2003, 10884

Shao, M., Tan, X., Zhang, Y., and Li, W.: City clusters in China: air and surface water pollution, Front. Ecol. Environ., 4, 353-361, 2006. 10885

Sheehy, P. M., Volkamer, R., Molina, L. T., and Molina, M. J.: Oxidative capacity of the Mexico City atmosphere - Part 2: A RO_x radical cycling perspective, Atmos. Chem. Phys., 10, 6993-7008, doi:10.5194/acp-10-6993-2010, 2010. 10902, 10910, 10912

Shirley, T. R., Brune, W. H., Ren, X., Mao, J., Lesher, R., Cardenas, B., Volkamer, R., Molina, L. T., Molina, M. J., Lamb, B., Velasco, E., Jobson, T., and Alexander, M.: Atmospheric oxidation in the Mexico City Metropolitan Area (MCMA) during April 2003, Atmos. Chem. Phys., 6, 2753-2765, doi:10.5194/acp-6-2753-2006, 2006. 10902

Stockwell, W. R., Kirchner, F., Kuhn, M., and Seefeld, S.: A new mechanism for regional atmospheric chemistry modeling, J. Geophys. Res., 102, 25847-25879, 1997. 10884, 10890

Streets, D. G., Fu, J. S., Jang, C. J., Hao, J. M., He, K. B., Tang, X. Y., Zhang, Y. H., Wang, Z. F., Li, Z. P., Zhang, Q., Wang, L. T., Wang, B. Y., and Yu, C.: Air quality during the 2008 Beijing Olympic Games, Atmos. Environ., 41, 480-492, 2007. 10885

ACPD

12, 10879–10936, 2012

HO_x photochemistry in Beijing

K. D. Lu et al.

Title Page **Abstract** Introduction

Conclusions References

Figures

I₫

Back

Full Screen / Esc

HO_x photochemistry in Beijing

K. D. Lu et al.

- Title Page **Abstract** Introduction Conclusions References Tables **Figures** I₫ Back Full Screen / Esc Printer-friendly Version
- - - Interactive Discussion

- Su, H., Cheng, Y. F., Shao, M., Gao, D. F., Yu, Z. Y., Zeng, L. M., Slanina, J., Zhang, Y. H., and Wiedensohler, A.: Nitrous acid (HONO) and its daytime sources at a rural site during the 2004 PRIDE-PRD experiment in China, J. Geophys. Res., 113, D14312, doi:10.1029/2007JD009060, 2008. 10900
- 5 Takegawa, N., Miyakawa, T., Kuwata, M., Kondo, Y., Zhao, Y., Han, S., Kita, K., Miyazaki, Y., Deng, Z., Xiao, R., Hu, M., van Pinxteren, D., Herrmann, H., Hofzumahaus, A., Holland, F., Wahner, A., Blake, D. R., Sugimoto, N., and Zhu, T.: Variability of submicron aerosol observed at a rural site in Beijing in the summer of 2006, J. Geophys. Res., 114, D00G05, doi:10.1029/2008JD010857, 2009. 10886, 10889, 10892, 10893
- Tan, D., Faloona, I., Simpas, J. B., Brune, W., and Shepson, P. B.: HO, budgets in a deciduous forest: results from the PROPHET summer 1998 campaign, J. Geophys. Res., 106, 24407-24427, 2001, 10884, 10902, 10903, 10906
 - Taraborrelli, D., Lawrence, M. G., Butler, T. M., Sander, R., and Lelieveld, J.: Mainz Isoprene Mechanism 2 (MIM2): an isoprene oxidation mechanism for regional and global atmospheric modelling, Atmos. Chem. Phys., 9, 2751-2777, doi:10.5194/acp-9-2751-2009, 2009. 10904
 - Toenges-Schuller, N., Stein, O., Rohrer, F., Wahner, A., Richter, A., Burrows, J. P., Beirle, S., Wagner, T., Platt, U., and Elvidge, C. D.: Global distribution pattern of anthropogenic nitrogen oxide emissions: correlation analysis of satellite measurements and model calculations, J. Geophys. Res., 111, 312, doi:10.1029/2005JD006068, 2006. 10898
- Volkamer, R., Sheehy, P., Molina, L. T., and Molina, M. J.: Oxidative capacity of the Mexico City atmosphere - Part 1: A radical source perspective, Atmos. Chem. Phys., 10, 6969-6991, doi:10.5194/acp-10-6969-2010, 2010. 10900
 - Wang, T., Ding, A. J., Gao, J., and Wu, W. S.: Strong ozone production in urban plumes from Beijing, China, Geophys. Res. Lett., 33, L21806, doi:10.1029/2006GL027689, 2006. 10885
 - Weinstock, B., Niki, H., and Chang, T. Y.: Chemical factors affecting the hydroxyl radical concentration in the troposphere, Adv. Environ. Sci. Technol., 10, 221-258, 1980. 10899
 - Whalley, L. K., Edwards, P. M., Furneaux, K. L., Goddard, A., Ingham, T., Evans, M. J., Stone, D., Hopkins, J. R., Jones, C. E., Karunaharan, A., Lee, J. D., Lewis, A. C., Monks, P. S., Moller, S. J., and Heard, D. E.: Quantifying the magnitude of a missing hydroxyl radical source in a tropical rainforest, Atmos. Chem. Phys., 11, 7223-7233, doi:10.5194/acp-11-7223-2011, 2011, 10884, 10903, 10906
 - Wiedensohler, A., Cheng, Y. F., Nowak, A., Wehner, B., Achtert, P., Berghof, M., Birmili, W., Wu, Z. J., Hu, M., Zhu, T., Takegawa, N., Kita, K., Kondo, Y., Lou, S. R., Hofzumahaus, A.,

Holland, F., Wahner, A., Gunthe, S. S., Rose, D., Su, H., and Pöschl, U.: Rapid aerosol particle growth and increase of cloud condensation nucleus activity by secondary aerosol formation and condensation: a case study for regional air pollution in Northeastern China, J. Geophys. Res., 114, D00G08, doi:10.1029/2008JD010884, 2009. 10886

Xie, X., Shao, M., Liu, Y., Lu, S. H., Chang, C. C., and Chen, Z. M.: Estimate of initial isoprene contribution to ozone formation potential in Beijing, China, Atmos. Environ., 42, 6000–6010, 2008. 10890 **ACPD**

12, 10879–10936, 2012

HO_x photochemistry in Beijing

K. D. Lu et al.

Table 1. Performance of the measurements of HO_x radicals and related photochemical parameters used in this study.

Parameter	Technique	Accuracy (1σ)	LOD ^a (1σ)	Platform ^b	Sampling period (2006)
ОН	LIF ^c	20%	$6 \times 10^5 \text{cm}^{-3}$	СТ	18 Aug-7 Sep
HO_2^{*d}	LIF ^c	20%	$1.5 \times 10^6 \text{cm}^{-3}$	CT	18 Aug-7 Sep
k_{OH}	LP-LIF ^e	$7\% + 0.3 \mathrm{s}^{-1}$	<1 s ⁻¹	CT	19 Aug-8 Sep
<i>j</i> -values	SR/FR ^f	10%	_	BR + CT	8 Aug-10 Sep
O_3	UV photometry	5%	0.3 ppb	BR + CT	2 Aug-10 Sep
NO	Chemiluminescence	7%	25 ppt	BR	13 Aug-31 Aug
NO ₂	Chemiluminescence	13%	80 ppt	BR	13 Aug-31 Aug
CO	IR photometry	5%	4 ppb	BR	13 Aug-10 Sep
HONO	LOPAP ^g	10%	7 ppt	CT	14 Aug-7 Sep
$\mathrm{C_2-C_{10}}$ HCs	GC-FID/PID ^h	10%	1–90 ppt	BR	15 Aug-7 Sep

^a Limit of detection, the referred time resolution for HCs measurements are 30 min, the others are 5 min.

12, 10879-10936, 2012

HO_x photochemistry in Beijing

K. D. Lu et al.

Title Page		
Abstract	Introduction	
Conclusions	References	
Tables	Figures	
I⊀	►I	
4	•	
Back	Close	
Full Screen / Esc		

Printer-friendly Version



^b CT: containers, BR: building roof.

^c Laser Induced Fluorescence.

^d The measurement contains a contribution by RO₂, see details in the text.

^e Laser flash Photolysis – Laser Induced Fluorescence.

^f Spectral Radiometer/Filter Radiometer.

^g LOng-Path Absorption Photometry.

^h Gas Chromatography Flame-Ionization Detector/Photo-Ionization Detector.

Table 2. Mean values of photolysis frequencies and trace gas concentrations during morning (06:00–10:00 CNST) and afternoon (12:00–16:00 CNST) hours for days with southerly wind when measurement data for OH and $k_{\rm OH}$ were simultaneously available. Data from days with northern wind (represented by 20 August) are given in parenthesis.

Parameter	Mean Value		
	06:00-10:00	12:00-16:00	
O ₃ (ppb)	15 (17)	76 (51)	
NO (ppb)	8.6 (7.3)	0.15 (1.6)	
NO ₂ (ppb)	19.2 (24.0)	2.0 (6.1)	
HONO (ppb)	0.8 (0.8)	0.3 (0.4)	
CO (ppb)	920 (640)	650 (230)	
ETH* (ppb)	4.8 (4.5)	4.5 (4.2)	
HC3* (ppb)	5.1 (3.5)	1.7 (0.3)	
HC5* (ppb)	3.4 (2.8)	1.7 (0.6)	
HC8* (ppb)	1.4 (1.1)	0.7 (0.7)	
ETE* (ppb)	4.0 (3.9)	3.1 (2.7)	
OLT* (ppb)	4.0 (1.7)	1.7 (0.2)	
OLI* (ppb)	0.3 (0.2)	0.01 (0.01)	
DIEN* (ppb)	0.2 (0.3)	0.01 (0.00)	
ISO* (ppb)	0.4 (1.1)	0.8 (0.7)	
TOL* (ppb)	5.8 (5.5)	1.8 (0.6)	
XYL* (ppb)	0.8 (0.5)	0.1 (0.0)	
H ₂ O (% abs)	2.2 (2.3)	2.1 (1.7)	
$k_{\rm OH}~({\rm s}^{-1})$	25.5 (14.9)	17.4 (9.5)	
Photolysis frequencies (s ⁻¹)			
$O_3 \rightarrow O^1 D$	$0.6 (0.7) \times 10^{-5}$	1.6 (1.8)×10 ⁻⁵	
$NO_2 \rightarrow NO + O$	$3.4 (3.3) \times 10^{-3}$	$5.8 (5.5) \times 10^{-3}$	
HONO → NO + OH	$5.7 (5.6) \times 10^{-4}$	$9.7 (9.3) \times 10^{-4}$	
$HCHO \rightarrow H_2 + CO$	1.3 (1.2)×10 ⁻⁵	$2.3(2.2)\times10^{-5}$	
HCHO → H + HCO	$1.0 (1.0) \times 10^{-5}$	1.8 (1.9)×10 ⁻⁵	
Temperature (°C)	23.1 (27.7)	28.7 (30.0)	
Pressure (hPa)	1003 (1003)	1003 (1003)	

^{*} See VOC assignment in Table 3.

12, 10879-10936, 2012

HO_x photochemistry in Beijing

K. D. Lu et al.

Title Page

Abstract Introduction

Conclusions References

Tables Figures

I ◀ ▶I

■ Back Close

Full Screen / Esc

© BY

Table 3. Measured hydrocarbons and their assignment to RACM-MIM-GK species.

RACM	Observed hydrocarbons from Online GC
ETH	Ethane
ETE	Ethene
HC3	Propane, <i>i</i> -Butane, <i>n</i> -Butane
HC5	Cyclopentane, <i>i</i> -Pentane, <i>n</i> -Pentane, 2-Methylpentane, 3-Methylpentane, 2,4-Dimethylpentane, <i>n</i> -Hexane, 2,2,4-Trimethylpentane
HC8	<i>n</i> -Heptane, Cyclohexane, 2-Methylhexane, 3-Methylhexane, <i>n</i> -Octane, 2-Methylheptane, 3-Methylheptane, Methylcyclohexane
OLT	Propene, 1-Butene, <i>i</i> -Butene, 1-Pentene, 3-Methylbutene
OLI	trans-2-Butene, cis-2-Butene, trans-2-Pentene, cis-2-Pentene
DIEN	1,3-Butadiene
ISO	Isoprene
TOL	Benzene, Toluene, Ethylbenzene, <i>i-</i> Propylbenzene, <i>n-</i> Propylbenzene
XYL	<i>m</i> , <i>p</i> -Xylene, <i>o</i> -Xylene, Styrene, 1,3,5-Trimethylbenzene,
	1,2,4-Trimethylbenzene, 1,2,3-Trimethylbenzene, p-Ethyltoluene

12, 10879-10936, 2012

HO_x photochemistry in Beijing

K. D. Lu et al.

Printer-friendly Version



Table 4. Box model simulations examined for the CAREBeijing2006 dataset.

Simulation	Description
МО	RACM-MIM-GK, plus OH recycling from (i) reactions of acyl and β -keto peroxy radicals with HO ₂ (Jenkin et al., 2007, 2010; Dillon and Crowley, 2008), and (ii) isoprene epoxide formation (Paulot et al., 2009)
M1	M0, plus radical recycling from $RO_2 + X \rightarrow HO_2$ and $HO_2 + X \rightarrow OH$ (Hofzumahaus et al., 2009)
M2	M0, plus radical recycling from $HO_2 + Y \rightarrow OH$ (Lu et al., 2012)
МЗа	M0, plus LIM0 scheme with a yield of three OH radicals from the photolysis of HPALDs (Peeters and Müller, 2010)
M3b	M3a, but with a factor of 50 reduced isomerization rate of isoprene peroxy radicals (Crounse et al., 2011)
M4	M0, plus MIM2 ⁺ scheme with a yield of four OH radicals from the reaction of ISOP + HO ₂ (Lelieveld et al., 2008; Butler et al., 2008)
M5	MCMv3.2
M6	M0, plus a primary OH source Q(OH)
M7	M0, plus a primary HO ₂ source Q(HO ₂)

12, 10879-10936, 2012

HO_x photochemistry in Beijing

K. D. Lu et al.

Title Page

Abstract Introduction

Conclusions References

Tables Figures

I ◆ I

Back Close

Full Screen / Esc

Printer-friendly Version





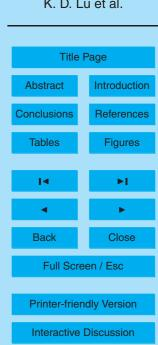
Northern Wind 1m/s

12, 10879-10936, 2012

HO_x photochemistry in Beijing

ACPD

K. D. Lu et al.



18 19 20 21 23 24 25 26 27 28 Day of August, 2006 Fig. 1. Time series of OH, HO₂, HO₂*, OH reactivity, and local wind at the Yufa site during the CAREBeijing2006 campaign. Panel (a): local wind direction and speed. Panel (b-c): experimental values of OH, HO^{*}₂ and OH reactivity denoted by red symbols; corresponding model results are given by blue lines. Panel (c): the cyan line shows modelled HO₂ concentrations. Panel (d): the grey line represents OH reactivities derived from measured OH reactant concentrations. Vertical dotted lines denote midnight.

Wind Speed [m/s]

OH [10⁶ cm⁻³]

HO₂* [10⁸ cm⁻³]

30 25

20 15 10

30

20

40

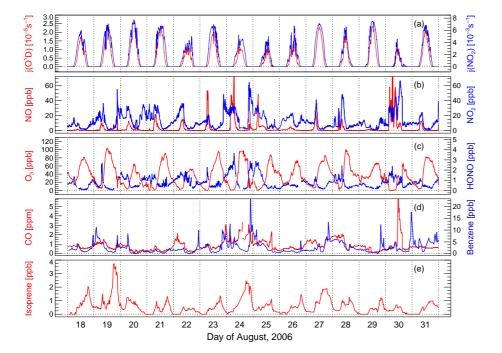


Fig. 2. Time series of measured $j(O^1D)$, $j(NO_2)$, NO_x , O_3 , HONO, CO, Benzene, Isoprene at the Yufa site during the CAREBeijing2006 campaign. On 24 August, the ozone data were clipped by the data acquisition system at a value of 100 ppb.

12, 10879-10936, 2012

HO_x photochemistry in Beijing

K. D. Lu et al.

Title Page

Abstract

Introduction

Conclusions

References

Tables

Figures

I∢

►I

4



Back

Close

Full Screen / Esc

Printer-friendly Version



Discussion Paper

Interactive Discussion



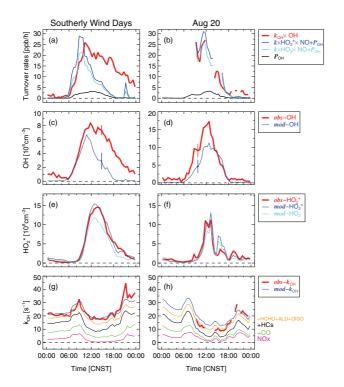


Fig. 3. Mean diurnal profiles of OH turnover rates (a, b), concentrations of OH (c, d) and HO₂ (e, f), and OH reactivities (g, h) on days with southerly (left column) and northerly wind (20 August; right column). Experimental and modelled (M0) data are shown as red and blue lines, respectively. Panels (c, d): the vertical bars represent 1σ errors. Panels (e, f): the cyan lines show modelled HO_2 . Panels (g, h): in addition to total k_{OH} , contributions from measured NO_x, CO, hydrocarbons (Table 3) and modelled HCHO + ALD + OISO are cumulatively shown.

ACPD

12, 10879-10936, 2012

HO_x photochemistry in Beijing

K. D. Lu et al.

Title Page

Abstract Introduction

Conclusions References

Figures

I₫

Back

Full Screen / Esc

Printer-friendly Version

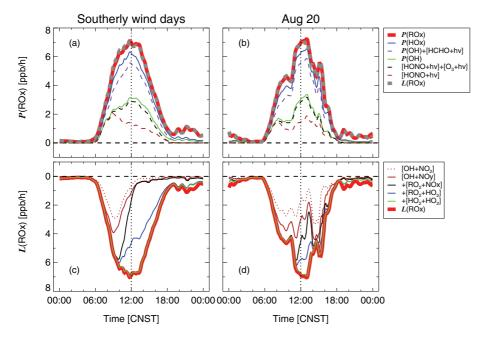


Fig. 4. Production **(a, b)** and loss rates **(c, d)** of RO_x (= OH + HO₂ + RO₂) calculated by the base model (M0) for southerly (left column) and northerly wind (20 August; right column). Panels **(a, b)**: breakdown of primary RO_x production resulting from photolytic processes and ozonolysis. P(OH), $P(HO_x)$, and $P(RO_x)$ denote total, primary production rates of OH, HO_x, and RO_x , respectively. Panels **(c, d)**: cumulative plot of RO_x losses caused by radical termination reactions. The brown solid line denotes the loss rate by OH + RO_y , the black solid line by OH + RO_y and RO_z + RO_z , etc. The total RO_x loss rate is given by $L(RO_x)$ (also shown in panels **a, b**).

12, 10879-10936, 2012

HO_x photochemistry in Beijing

K. D. Lu et al.

Title Page

Abstract Introduction

Conclusions References

Tables Figures

I ◀ ▶I

■ Back Close

Full Screen / Esc

CC BY

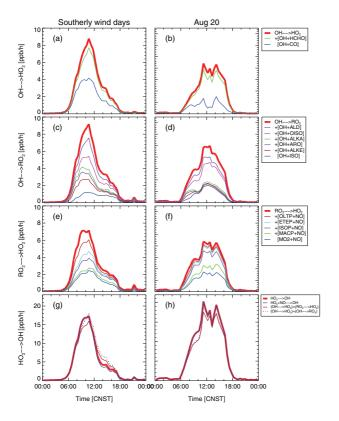


Fig. 5. Radical conversion rates of $OH \rightarrow HO_2$ (a, b), $OH \rightarrow RO_2$ (c, d), $RO_2 \rightarrow HO_2$ (e, f), and $HO_2 \rightarrow OH$ (g, h), calculated with M0. Cumulative contributions of dominating reactions are presented as explained in Fig. 4. Red solid lines represent the total rates. Panel (g, h): the dotted violet and solid brown lines indicate additionally the total OH loss and HO_2 production rates, respectively, both confined to radical conversion reactions.

12, 10879-10936, 2012

HO_x photochemistry in Beijing

K. D. Lu et al.

Title Page

Abstract

Introduction

Conclusions

References

Tables

Figures

I∢

►I







Printer-friendly Version

Full Screen / Esc



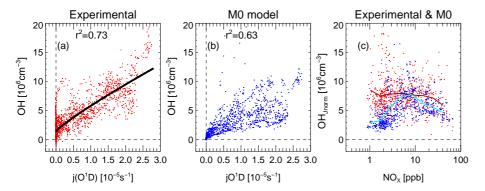


Fig. 6. The $j(O^1D)$ and NO_x dependence of the observed and modelled (M0) OH concentrations. The symbols denote five minute averaged data. In panel **(a)**, a least square fit to Eq. (5) is shown as a solid line. In panel **(c)**, the OH data were first selected by $j(O^1D) > 0.5 \times 10^{-5} \, \text{s}^{-1}$ and then normalized to $j(O^1D)$ (see text), thus denoted as OH_{Jnorm} . The red and blue solid lines give the averaged values of measured and modelled OH_{Jnorm} , respectively, over equally spaced $log(NO_x)$ intervals.

12, 10879-10936, 2012

HO_x photochemistry in Beijing

K. D. Lu et al.

Title Page

Abstract Introduction

Conclusions References

Tables Figures

I ◆ I

◆ Back Close

Full Screen / Esc

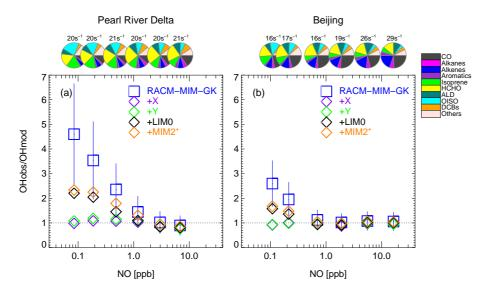


Fig. 7. NO dependence of the observed-to-modelled OH ratio (OHobs/OHmod) for different mechanistic scenarios at Pearl River Delta (Lu et al., 2012) and Beijing, respectively. Vertical error bars denote combined 1 σ accuracies of the modelled (M0) and observed OH concentrations. Total VOC reactivities (M0 case) and their organic speciation (without NO_x) are presented by pie charts at different NO intervals (Δ In([NO]/,ppb) = 0.17) at the top. Abbrev. in the color legend of the pie charts: ALD = higher aldehydes than HCHO, OISO = MACR + MVK + CAR4, DCBs = MGLY + GLY + DCB, Others = degradation products from hydrocarbons that exclude HCHO, ALD, OISO, DCBs.

12, 10879-10936, 2012

HO_x photochemistry in Beijing

K. D. Lu et al.

Title Page

Abstract Introduction

Conclusions References

Tables Figures

•

I₫

Back

Full Screen / Esc

Printer-friendly Version



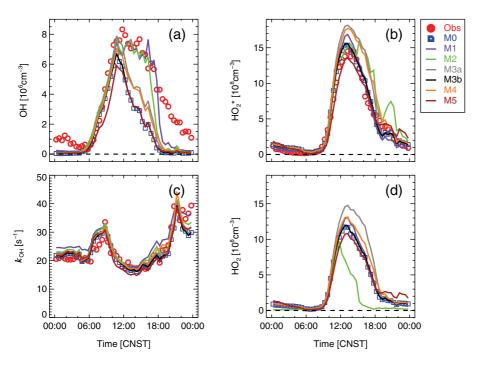


Fig. 8. Comparison of measured and calculated OH (a), HO_2^* (b), k_{OH} (c) for six different mechanistic scenarios (M0–M5) at southerly wind conditions. In addition, model results are compared for HO_2 (d).

12, 10879-10936, 2012

HO_x photochemistry in Beijing

K. D. Lu et al.

Title Page

Abstract Introduction

Conclusions References

Tables Figures

Back Close

Full Screen / Esc

Printer-friendly Version



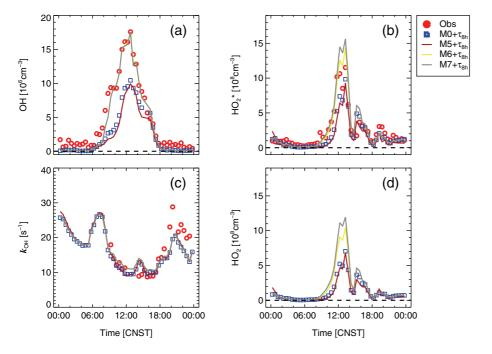


Fig. 9. Comparison of measured and calculated OH **(a)**, HO_2^* **(b)**, k_{OH} **(c)** for four different mechanistic scenarios (M0 + τ_{8h} , M5 + τ_{8h} , M6 + τ_{8h} , and M7 + τ_{8h}) on 20 August. Model results for HO_2 **(d)** are also shown.

12, 10879-10936, 2012

HO_x photochemistry in Beijing

K. D. Lu et al.

Title Page

Abstract Introduction

Conclusions References

Tables Figures

I≺ ►I

Back Close

Full Screen / Esc

Printer-friendly Version

