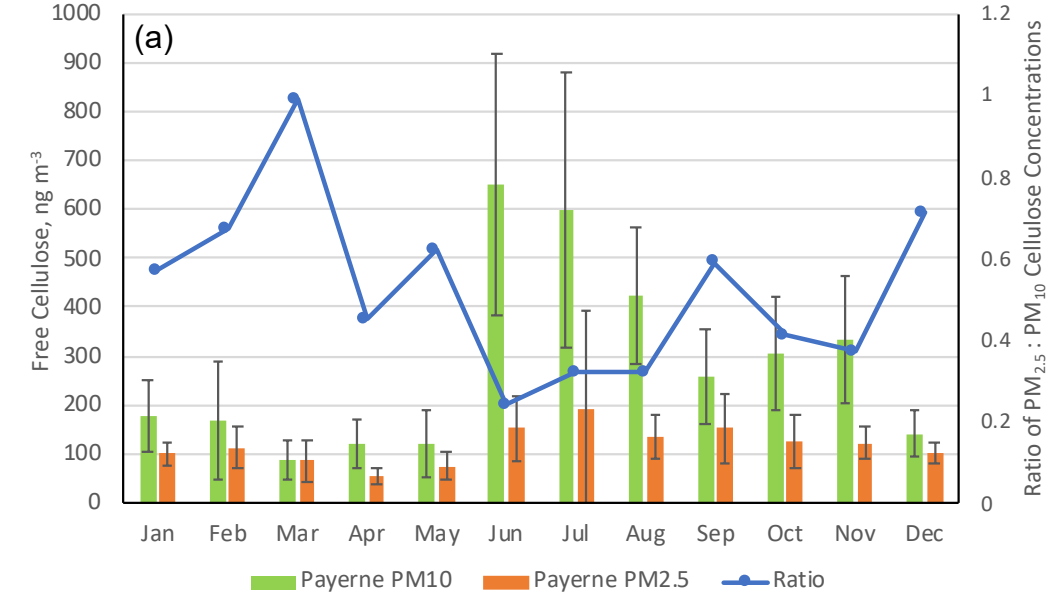
(a)
Free Cellulose, ng m-3
Ratio of PM2.5 : PM10 Cellulose Concentrations
1000
900
800
700
600
500
400
300
200
100
0
1.2
1
0.8
0.6
0.4
0.2
0
Jan
Feb
Mar
Apr
May
Jun
Jul
Aug
Sep
Oct
Nov
Dec
Payerne PM10
Payerne PM2.5
Ratio

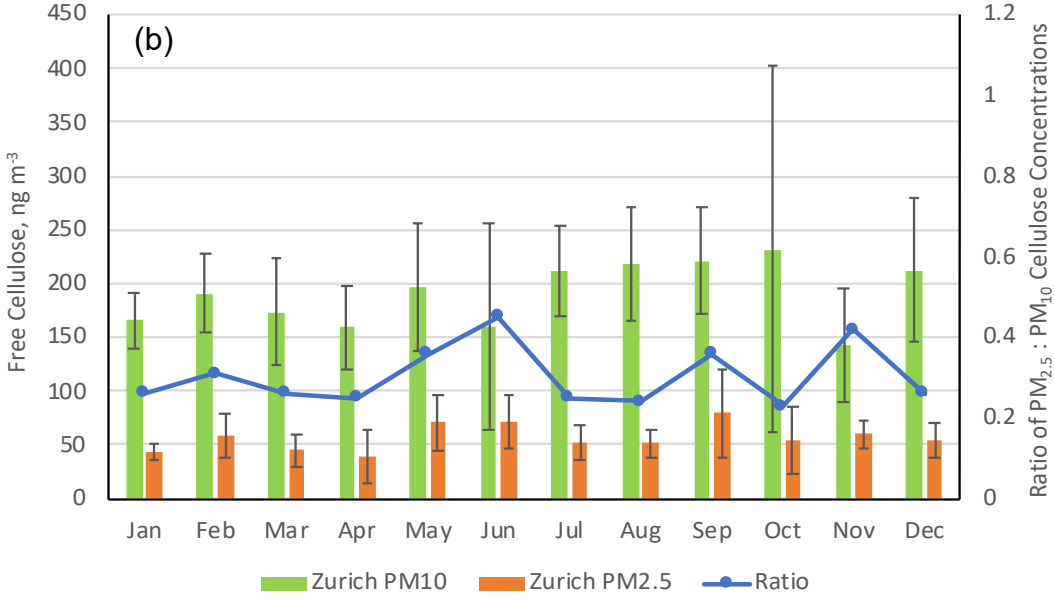
(b)
Free Cellulose, ng m-3
Ratio of PM2.5 : PM10 Cellulose Concentrations
450
400
350
300
250
200
150
100
50
0
1.2
1
0.8
0.6
0.4
0.2
0
Jan
Feb
Mar
Apr
May
Jun
Jul
Aug
Sep
Oct
Nov
Dec
Zurich PM10
Zurich PM2.5
Ratio

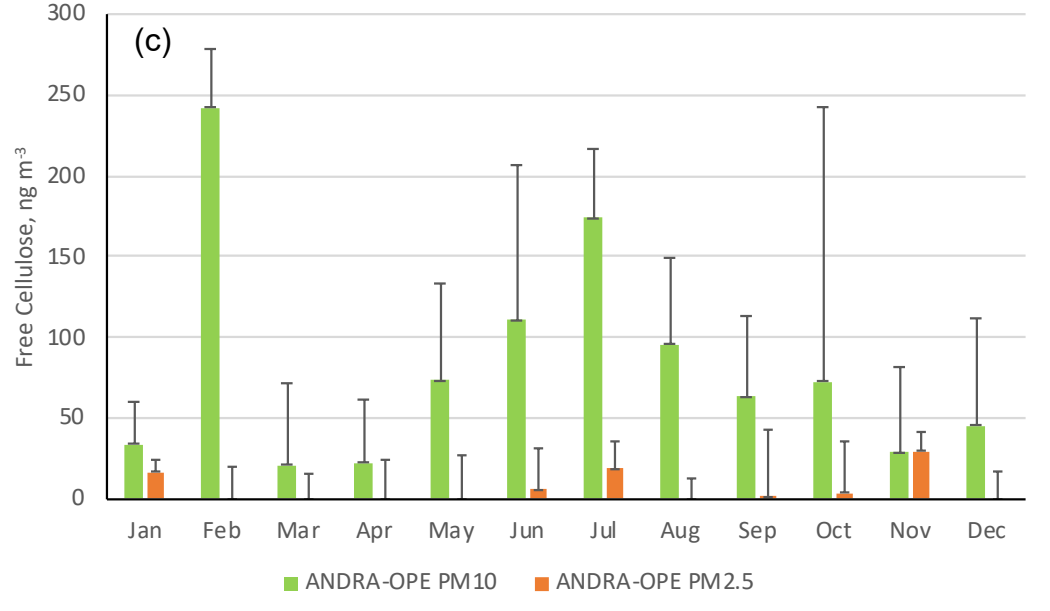
(c)
Free Cellulose, ng m-3
300
250
200
150
100
50
0
Jan
Feb
Mar
Apr
May
Jun
Jul
Aug
Sep
Oct
Nov
Dec
ANDRA-OPE PM10
ANDRA-OPE PM2.5