

Chemical characterisation of benzene oxidation products under high- and low-NO_x conditions using chemical ionisation mass spectrometry

Michael Priestley^{1,6}, Thomas J. Bannan¹, Michael Le Breton^{1,d}, Stephen D. Worrall^{1,c}, Sungah Kang², Iida Pullinen^{2,b}, Sebastian Schmitt², Ralf Tillmann², Einhard Kleist⁷, Defeng Zhao^{2,g}, Jürgen Wildt^{2,7} Olga Garmash⁴, Archit Mehra^{1,f}, Asan Bacak^{1,e}, Dudley E. Shallcross^{3,5}, Astrid Kiendler-Scharr², Åsa M. Hallquist⁸, Mikael Ehn⁴, Hugh Coe¹, Carl J. Percival^{1,a}, Mattias Hallquist⁶, Thomas F. Mentel², and Gordon McFiggans¹ ¹Centre for Atmospheric Science, Department of Earth and Environmental Sciences, University of Manchester, Manchester, UK ²Institut für Energie und Klimaforschung, IEK-8, Forschungszentrum Jülich, Jülich, Germany ³School of Chemistry, University of Bristol, Cantock's Close, Bristol, UK ⁴Institute for Atmospheric and Earth System Research/Physics, Faculty of Science, University of Helsinki, Helsinki, Finland ⁵Department of Chemistry, University of the Western Cape, Bellville, South Africa ⁶Department of Chemistry and Molecular Biology, University of Gothenburg, Gothenburg, Sweden ⁷Institut für Bio- und Geowissenschaften, IBG-2, Forschungszentrum Jülich GmbH, Jülich, Germany ⁸IVL Swedish Environmental Research Institute, Gothenburg, Sweden ^anow at: Jet Propulsion Laboratory, 4800 Oak Grove Drive, Pasadena, CA, USA ^bnow at: Department of Applied Physics, University of Eastern Finland, Kuopio, Finland ^cnow at: Aston Institute of Materials Research, School of Engineering and Applied Science, Aston University, Birmingham, UK ^dnow at: Volvo Group Trucks Technology, L3 Lundby, Gothenburg, Sweden ^enow at: Turkish Accelerator & Radiation Laboratory, Ankara University, Institute of Accelerator, Technologies Gölbaşı Campus, Golbasi, Ankara, Turkey ^fnow at: Faculty of Science and Engineering, University of Chester, Chester, UK ^gnow at: Department of Atmospheric and Oceanic Sciences & Institute of Atmospheric Sciences, Fudan University, Shanghai, China

Correspondence: Michael Priestley (michael.priestley@gu.se)

Received: 4 August 2020 – Discussion started: 17 August 2020 Revised: 23 November 2020 – Accepted: 3 January 2021 – Published: 5 March 2021

Abstract. Aromatic hydrocarbons are a class of volatile organic compounds associated with anthropogenic activity and make up a significant fraction of urban volatile organic compound (VOC) emissions that contribute to the formation of secondary organic aerosol (SOA). Benzene is one of the most abundant species emitted from vehicles, biomass burning and industry. An iodide time-of-flight chemical ionisation mass spectrometer (ToF-CIMS) and nitrate ToF-CIMS were deployed at the Jülich Plant Atmosphere Chamber as part of a series of experiments examining benzene oxidation by OH under high- and low-NO_x conditions, where a range of organic oxidation products were detected. The nitrate scheme detects many oxidation products with high masses, ranging from intermediate volatile organic compounds (IVOCs) to extremely low volatile organic compounds (ELVOCs), including C₁₂ dimers. In comparison, very few species with C_{≥6} and O_{≥8} were detected with the iodide scheme, which detected many more IVOCs and semi-volatile organic compounds (SVOCs) but very few ELVOCs and low volatile organic compounds (LVOCs). A total of 132 and 195 CHO and CHON oxidation products are detected by the iodide ToF-CIMS in the low- and high-NO_x experiments respectively. Ring-breaking products make up the dominant fraction of detected signal and 21 and 26 of the products listed in the Master Chemical Mechanism (MCM) were detected. The time series of highly oxidised (O>6) and ring-retaining oxidation products (C_6 and double-bond equivalent = 4) equilibrate quickly, characterised by a square form profile, compared to MCM and ring-breaking products which increase throughout oxidation, exhibiting sawtooth profiles. Under low-NO_x conditions, all CHO formulae attributed to radical termination reactions of first-generation benzene products, and first-generation auto-oxidation products are observed. Several N-containing species that are either first-generation benzene products or first-generation auto-oxidation products are also observed under high-NO_x conditions. Hierarchical cluster analysis finds four clusters, of which two describe photo-oxidation. Cluster 2 shows a negative dependency on the NO_2/NO_x ratio, indicating it is sensitive to NO concentration and thus likely to contain NO addition products and alkoxy-derived termination products. This cluster has the highest average carbon oxidation state (OS_C) and the lowest average carbon number. Where nitrogen is present in a cluster member of cluster 2, the oxygen number is even, as expected for alkoxy-derived products. In contrast, cluster 1 shows no dependency on the NO_2/NO_x ratio and so is likely to contain more NO2 addition and peroxy-derived termination products. This cluster contains fewer fragmented species, as the average carbon number is higher and $\overline{OS_C}$ lower than cluster 2, and more species with an odd number of oxygen atoms. This suggests that clustering of time series which have features pertaining to distinct chemical regimes, for example, NO_2/NO_x perturbations, coupled with a priori knowledge, can provide insight into identification of potential functionality.

1 Introduction

Benzene is an aromatic volatile organic compound (VOC) commonly used as a vehicular fuel additive (Verma and Des Tombe, 2002) and as a chemical intermediate in the manufacture of a range of products, e.g. detergents (Oyoroko and Ogamba, 2017), lubricants (Rodriguez et al., 2018), dyes (Guo et al., 2018), and pesticides (Wang et al., 2014). Whilst current global estimates of benzenoid (molecules containing a benzene ring) emission to the atmosphere by vegetation are of a comparable order to those of anthropogenic activity (~ 5 times lower; Misztal et al., 2015), and background concentrations of benzene are enhanced by increased biomass burning (Archibald et al., 2015), emission of benzene to the urban atmosphere is dominated by vehicle exhausts (Gentner et al., 2012) and solvent evaporation (Hoyt and Raun, 2015). As well as a toxin (Snyder et al., 1975) and carcinogen (Bird et

al., 2010; Ruchirawat et al., 2005, 2007), benzene is photochemically active and contributes to the formation of ozone (O_3) and secondary organic aerosol (SOA), both of which act to modify the climate and contribute to poor air quality (Henze et al., 2008; Ng et al., 2007). SOA formation from benzene has previously been quantified with a focus on the contribution from smaller mass, ring-breaking reaction products such as epoxides (Glowacki et al., 2009) and dicarbonyl aldehydes (e.g. O'Brien et al., 1983; Johnson et al., 2005). For example, 37 % of the glyoxal formed in the LA basin is estimated to derive from aromatic sources (Knote et al., 2014). These smaller ring-breaking products typically make up a larger fraction of SOA mass than the ring-retaining products (Borrás and Tortajada-Genaro, 2012) and so have traditionally been the main focus for SOA quantification. Other major, toxic benzene oxidation products such as catechol, nitrophenol and maleic anhydride are also known components of SOA (Borrás and Tortajada-Genaro, 2012).

More recently the auto-oxidation mechanism has been demonstrated to occur in aromatic systems (Wang et al., 2017, 2020; Molteni et al., 2018; Tsiligiannis et al., 2019; Garmash et al., 2020; Mehra et al., 2020), producing highly oxygenated organic molecules (HOMs, defined as containing 6 or more oxygen atoms which is a product of the autooxidation mechanism) and incorporating up to 11 oxygen atoms (Bianchi et al., 2019). The auto-oxidation mechanism of intra-molecular H shifts from the carbon backbone to the peroxy radical centre forming peroxide groups is consistent with other VOC systems (Rissanen et al., 2014) initiated by a variety of different oxidants (e.g. Mentel et al., 2015; Berndt et al., 2016). The inclusion of an alkyl group to a benzene ring facilitates HOM formation (Wang et al., 2017) as a consequence of the greater degrees of freedom afforded to the molecule. Whilst benzene is not the most reactive of aromatic VOCs, $\tau_{OH}\approx 9.5\,d$ for benzene vs. $\tau_{OH}\approx 6-$ 10 h for xylenes ([OH] = 2.0×10^6 molecules cm⁻³; Atkinson and Arey, 2007), it is ubiquitous in the urban environment and is the simplest C₆ aromatic ring system to study.

Oxidation of benzene occurs nearly exclusively via hydroxyl radical (OH) addition to form the cyclohexadienyl radical (benzene-OH adduct), which subsequently adds O2 to form the hydroxycyclohexadiene peroxy radical (C_6H_6 -OH-O₂) (Volkamer et al., 2002) (Fig. 1). Two subsequent reaction pathways are postulated for this peroxy radical: either elimination of HO2 yields phenol, and secondary OH attack must occur again, or an endocyclic di-oxygen-bridged carbon-centred radical intermediate is formed by the addition of the peroxy group to (typically) a β -carbon (Glowacki et al., 2009). This di-oxygen-bridged carbon-centred radical may add another O_2 and form a peroxy radical (named as BZBIPERO2 in the Master Chemical Mechanism, MCM; Saunders et al., 2003). However it is not known if autooxidation may continue to form a second oxygen-bridged radical, described as type II auto-oxidation (Molteni et al., 2018; Fig. 1, BZBIPERO2-diB), or form a hydroperoxide

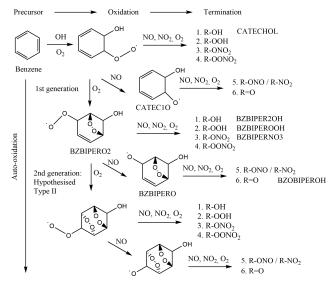


Figure 1. Reaction scheme of benzene oxidation by OH with proposed di-bridged species, adapted from Molteni et al. (2018). Species present in the MCM are labelled.

carbon-centred radical, formed through intra-molecular hydrogen abstraction (type I auto-oxidation). At each step, termination of the peroxy radical to hydroxyl, hydroperoxyl, nitrate, or peroxy nitrate or reduction to an alkoxy radical is possible, from which further termination via formation of a nitrite, nitro, or acyl group can occur. The dominant fate of this alkoxy radical is ring-breaking, which can further form a variety of SOA-relevant compounds such as HOMs, glyoxal and various C₄ and C₅ compounds (Xu et al., 2020).

Typically the presence of NO_x alters the product distribution of VOC oxidation and reduces SOA formation (e.g. Stirnweis et al., 2017). With other atmospherically relevant VOC precursors of SOA, e.g. isoprene or monoterpenes, high-NO conditions can suppress SOA formation (Sarrafzadeh et al., 2016; Wildt et al., 2014) as reduction of RO₂ to RO ultimately leads to fragmentation of the RO species (Nguyen et al., 2015; Surratt et al., 2006), but it can also form epoxides, aldehydes, and hydroperoxides, which readily partition to the aerosol phase and contribute to SOA growth (Surratt et al., 2010).

The further reaction of NO_x with oxygenated VOCs produces species including nitro organics, nitrates, peroxy nitrates, and peroxyacyl nitrates (Atkinson, 2000) that can also condense and contribute to SOA formation. Under conditions where NO_x is present in moderate amounts, the HO_2 : OH ratio is low as HO₂ is reduced by NO to form OH. This allows more OH oxidation to occur and less termination of RO₂ by HO_2 to occur, whereas under low- NO_x conditions VOC consumption is lower, as OH recycling from HO₂ relies on the slower $HO_2 + O_3$ reaction (Atkinson, 2000). Here low and high NO_x are relative terms and are defined by the available VOCs. This reduction of the HO₂: OH ratio as a function of NO has been observed at Mace Head, Ireland, where clean low-NO_x marine-influenced air can be contrasted with polluted NO_x -containing continental air (Creasey et al., 2002). In that instance, an increase in NO concentration from 0.01 to 1 ppb reduces the HO_2 : OH ratio from 200 : 1 to 10 : 1.

The auto-oxidation mechanism is known to form biogenic HOMs and, as a consequence, SOA in ambient rural environments (e.g. Ehn et al., 2014). The mechanism is increasingly a competitive process in urban and suburban environments where NO_x concentrations have seen significant reductions in recent years (Praske et al., 2018). These low concentrations of NO_x (0.1–1 ppb) have been shown to enhance local oxidant production and drive an increase in biogenic HOM formation (Pye et al., 2019). Aromatic HOM formation by OH at relevant urban NO_x concentrations has been demonstrated (Garmash et al., 2020; Mehra et al., 2020; Tsiligiannis et al., 2019; Zaytsev et al., 2019).

ToF-CIMS is frequently used to probe VOC oxidation due to the ability to detect many low-concentration compounds simultaneously in real time (e.g. Chhabra et al., 2015). As a result of the sensitivity of the nitrate ionisation scheme towards HOMs, this reagent ion is typically used to study the auto-oxidation mechanism and HOM formation. However, to observe carbon in a diverse range of forms, e.g. different oxidation states, and of different functionalities, multiple ionisation schemes are required as they are sensitive towards different oxygenated volatile organic compounds (OVOCs) (e.g. Isaacman-Vanwertz et al., 2017; Riva et al., 2019). These methods, combined with other measurement techniques, have been demonstrated to enable the complete observation of all the reacted carbon within a system (carbon closure) (Isaacman-Vanwertz et al., 2018).

In this study, the oxidation of benzene and its oxidation products by OH under high- and low-NO_x conditions are investigated in the Jülich Plant Atmosphere Chamber (JPAC) (Mentel et al., 2009, 2015) with two time-of-flight chemical ionisation mass spectrometers (ToF-CIMS) using the iodide and nitrate ionisation schemes. The ionisation schemes are compared to assess the similarities in detected oxidation products in terms of molecular identification and bulk properties. Mechanistic investigations to assess the ability of the iodide CIMS to detect species that currently are not accounted for; i.e. HOMs and those described in the MCM are investigated. Additionally, high- and low-NO_x conditions are probed. As sensitivities for the iodide CIMS are lacking, an exploration of product descriptions is made using bulk analysis, as well as broad groupings defined by bulk properties. Finally, the application of hierarchical clustering analysis (HCA) is used to provide the basis of a methodology to assess the time series behaviour of oxidation products that can further aid molecular identification, e.g. by inferring potential functionality.

2 Methods and experiment

The experiments were performed in a 1450L borosilicate chamber of the Jülich Plant Atmospheric Chamber (JPAC) described elsewhere (Mentel et al., 2009). The chamber is operated as a continuously stirred tank reactor, with modifications as described in Mentel et al. (2015). A fan made of Teflon provides typical mixing time of less than 2 min. The total flow in and out the chamber was $30 \,\mathrm{Lmin^{-1}}$, resulting in an average residence time in the chamber of $\sim 2900 \, s$ or 48 min. Benzene (Merck, \geq 99.7 %) was introduced into the chamber by flowing purified ambient air over a diffusion source to maintain a constant concentration and was monitored by recording the inlet and outlet concentrations by a quadrupole proton transfer mass spectrometer (PTR-MS). The PTR-MS (IONICON) was calibrated using a benzene diffusion source (Garmash et al., 2020). The difference between the outlet and inlet concentrations, measured at a 2 min time resolution and switched every 25 min, describes the reacted benzene, from which the OH concentration is calculated. The loss of benzene by photolysis was found to be negligible as measured by Q-PTR during experiments where only benzene was introduced into the chamber, in accordance with observations in the literature (Fally et al., 2009; Kamps et al., 1993).

OH is generated by photolysis of O₃ by a UV lamp $(\lambda < 254 \text{ nm}, \text{Philips}, \text{TUV 40W}, \text{herein termed TUV})$ and the subsequent $O(^{1}D)$ reaction with $H_{2}O$. O_{3} is introduced to the chamber by a separate line to the benzene and was monitored by UV absorption (Model 49, Thermo Environmental instruments). OH concentrations are calculated when steady-state conditions (ss) are reached according to the equation below and are described in detail elsewhere (Garmash et al., 2020). The chamber volume (V = 1450 L) divided by the flow rate (F = 30 slm) is the residence time in the chamber (t =2900 s). The rate coefficient for the reaction of benzene with OH, $k_{\text{Benzene+OH}} = 1.2 \times 10^{-12} \text{ cm}^3 \text{ s}^{-1}$, was taken from IU-PAC (2008). Verification experiments were done by introducing 1,8-cineole into the chamber, which confirmed the calculated OH concentrations to be within 6 %-12 % (Garmash et al., 2020). Integrating the OH concentration over the residence time gives an equivalent OH dosage that may be compared to atmospheric levels. Here OH equivalent doses are equivalent to approximately 5 d of oxidation at a relevant atmospheric OH concentration (10^6 molecules cm⁻³).

$$[OH]_{ss} = \frac{[Benzene]_{in} - [Benzene]_{out}}{[Benzene]_{in}} \frac{1}{k_{Benzene+OH}\left(\frac{V}{F}\right)} \quad (1)$$

For the high-NO_x experiment, NO (Linde, 120 ± 5 ppm NO in N₂) was injected into the chamber via a separate perfluoroalkoxy alkane (PFA) line. The NO input of 20 ppb was measured by chemiluminescence (CLD 770 and PLC 760, Eco Physics). A total of 12 discharge lamps termed UVA (HQI, 400 W/D; Osram, Munich, Germany) were activated to photolyse NO₂ ($J_{NO_2} = 4.3 \times 10^{-3} \text{ s}^{-1}$) to increase the

 NO/NO_2 ratio, although NO_2 remains the dominant NO_x compound. More than half of the NO_x is consumed by reaction of NO₂ with OH and organic nitrate formation. About 10 % of the remaining NO_x exists as NO for the given O_3 and J_{NO_2} . Considering reactions of NO with RO₂, this fraction is even less. At the end of the experiment, the TUV lamp was kept on and the UVA lamps switched off. Temperature and humidity were maintained at 288 ± 1 K and 67 ± 2 % through the experiments. The experimental conditions are summarised in Table 1. It is expected that as the NO_x concentration decreases, peroxy radical lifetime is much longer than the required timescale for auto-oxidation hydrogen shifts (Praske et al., 2018), and so auto-oxidation products can be expected in this low-NO_x case here (\leq 300 pptv). Where the UVA lamps are active, the NO / NO_x ratio is increased, thus increasing the ratio of RO / RO_x (RO + RO₂). The high-NO_x condition for the iodide ToF-CIMS comparison (Sect. 3.3) is performed when $J_{NO_2} = 0 \, \text{s}^{-1}$.

2.1 ToF-CIMS instrumentation

2.1.1 Iodide

The University of Manchester ToF-CIMS has been described by Priestley et al. (2018). The iodide ToF-CIMS ion molecule reaction region (IMR) was held at a constant pressure of 100 mbar by a scroll pump (Agilent SH-112) controlled with a servo control valve placed between the scroll pump and the IMR. The short segmented quadrupole (SSQ) region was held at 1.30 mbar by a second scroll pump (Triscroll 600). Chamber air was drawn into the IMR via a critical orifice at 2.2 slm, where it mixed with I^- ions. The reagent I^- ions were created by flowing 10 standard cubic centimetres per minute (sccm) of nitrogen (N₂) over a methyl iodide (CH₃I) permeation tube made of 1/8" PFA and held at 40 °C. This flow met $2 \text{ slm } N_2$ and was flowed through a ²¹⁰Po 10 mCi alpha-emitting reactive ion source (NRD Inc.). The mass calibration was performed for seven known masses: NO₃, I⁻, I^- ·H₂O, I^- ·HCOOH, I^- ·HNO₃, I_2^- , and I_3^- , covering a mass range of 62 to 381 m/z. The mass calibration was fitted to a third-order polynomial and was accurate to within 2 ppm, ensuring peak identification was accurate below 20 ppm. The resolution was 3231 at 127 m/z and 3720 at 381 m/z. The inlet to the I⁻ ToF-CIMS sampled from the middle of the chamber and was comprised of 50 cm 1/4" O.D. PFA tubing, giving a residence time of < 1.5 s.

Formic acid calibrations and chamber and instrumental backgrounds were taken before every experiment to assess instrument sensitivity changes. Backgrounds were performed by overflowing the CIMS inlet with N₂, and calibrations were performed by flowing 50 sccm N₂ over a formic acid permeation tube held at 40 °C. The formic acid sensitivity was $3.15 \pm 0.26 \text{ Hz ppt}^{-1}$ (2 σ), measured as a 5 min average normalised to 10^6 Hz iodide. The background was $2.72 \pm 0.66 \text{ ppt}$ (2 σ), measured as a 5 min average normalised permeation to a sensitivity as $3.15 \pm 0.26 \text{ Hz ppt}^{-1}$ (2 σ).

Table 1. Summary of selected experiments performed at JPAC used in this study. Two photolysis states are reported for the NO_x -containing studies. The first describes steady-state concentrations with J_{NO_2} (UVA) and ultraviolet (TUV) light on, the second with only the J_{O^1D} (TUV) light on. OH equivalent dose is based on 10⁶ OH molecules cm⁻³. * NO₂, background from VOC catalyser. ** not measured, estimated from experiment with similar NO_x addition, O₃ and OH.

Experiment	Benzene in (ss)/ppb	Ozone in (ss)/ppb	RH at 288 K/% ⁻¹	NO in (ss)/ppb	$\frac{J_{\rm (O^1D)}}{10^{-3}{\rm s}^{-1}}$	$J_{\rm NO_2}/10^{-3}{\rm s}^{-1}$	$OH_{ss}/$ 10^7 molecules cm^{-3}	Equivalent OH dose/days	Chamber residence time/seconds
0	290 (245)	115 (40)	60	0 (0*)	5.0	0.00	6	5	~ 2900
1	65 (55)	95 (60)	60	38 (<1**)	2.60	4.30	6	5	~ 2900
1	65 (56)	95 (50)	60	38 (0)	2.60	0.00	6	5	~ 2900

malised to 10^{6} Hz iodide. The limit of detection (3σ) was 100 ppt. Calibration of all detected masses was not possible, so data are presented either as signal (Hz) from the instrument or as a number of species.

It is not possible to identify a compound from its formula alone. Oxidation is initiated with OH addition to the benzene ring, but fragmentation occurs, and so the OH moiety may be lost; additionally, multiple OH attacks make the counting of oxygen more difficult (Garmash et al., 2020). It is for these reasons that RNO_x species are described more generally, and any discussion of compound classes is speculative. Data analysis was performed using Tofware (v3.1.0; Stark et al., 2015).

2.1.2 Nitrate

The Jülich ToF-CIMS with nitrate ionisation is described elsewhere (Garmash et al., 2020). Chamber air was drawn into an Eisele-type inlet at 9 slm, where it merges with a 20 slm sheath flow of nitrogen that contains nitrate ions (NO₃) for approximately 200 ms. These ions are generated by flowing 10 sccm dry nitrogen through a wash bottle containing nitric acid (HNO₃, Aldrich, 70%) that passes through a ²⁴¹Am alpha-emitting source. The inlet flow enters the instrument through a 300 µm diameter aperture, after which the ions are collimated and energetically homogenised through a series of differentially pumped chambers.

Mass calibration is performed on nitrate, its dimer and trimer ions, NO₃, NO₃·HNO₃, and NO₃·(HNO₃)₂, and hexafluoropentanoic acid (NO₃·HFPA adduct), providing an accurate mass range up to 326 m/z. The resolution was ~ 4000 at 125 m/z. The inlet to the instrument sampled from the middle of the chamber by a 1 m 1/4" O.D stainless steel tube.

2.2 Calculation of average carbon oxidation state $(\overline{OS_C})$

Average carbon oxidation state $\overline{OS_C}$ (Kroll et al., 2011) is commonly used to describe the degree of oxidation within a complex oxidation reaction. It is calculated using the oxygen to carbon ratio (O : C), hydrogen to carbon ratio (H : C) and the nitrogen to carbon ratio (N : C) and assumes nitrogen is in the form of nitrate where the oxidation state of N (OS_N) is +5:

$$\overline{OS_C} = (2 \times O : C) - H : C - (5 \times N : C).$$
⁽²⁾

It is more difficult to justify this assumption for gas-phase data, and as this work explores different N-containing functional groups, this nitrate assumption cannot be used. Instead of assuming all N is in the form of nitrate, a range of OS_N (5+, 3+ and 0) are considered, and $\overline{OS_C}$ is calculated as a range from a theoretical minimum, where all N is considered nitrate (5+), to a theoretical maximum, where all N is considered cyanate (0). Nitro and nitroso compounds are also considered (3+), but amines and amides are not as they are not expected to be present in the system. As neither the maximum or minimum OS_N is a likely or an accurate description of the system, they merely represent theoretical limits to calculate OS_C; the true value will lie somewhere in the middle, in all likelihood between the mean and lower limit as most species are expected not to be cyanates. The OS_C reported here is the mean average of three scenarios, where all N is considered to exist in 0, 3+, or 5+ oxidation states. This methodology reduces the accuracy of the reported OS_C , but it clearly and accurately presents the $\overline{OS_C}$ range.

In this document $\overline{OS_C}$ is reported as a function of carbon number. The variation in $\overline{OS_C}$ between all CHON of the same carbon number is much greater than the variability in $\overline{OS_C}$ of a single CHON compound as a consequence of varying OS_N for that compound.

Where a species has the form RNO_{1,2}, the species is considered to be either a cyanate or hydroxy cyanate, and the OS_N is set to 0. For RNO₃ species the nitrogen is considered to be either a dihydroxy cyanate or a hydroxy RONO or RNO₂ compound, and so OS_N is set to either 0 or 3+. RNO_{>3} have OS_N set to 0, 3+, or 5+. This leads to the modification of the $\overline{OS_C}$ parameterisation:

$$\overline{OS_{C}} = (2 \times O : C) - H : C - (OS_{N} \times N : C)$$

$$OS_{N} = 0 \text{ if } nO = \leq 2$$

$$OS_{N} = [0, 3] \text{ if } nO = 3$$

$$OS_{N} = [0, 3, 5] \text{ if } nO > 3.$$
(3)

2.2.1 Hierarchical cluster analysis (HCA)

Hierarchical cluster analysis (HCA) is an analytical technique used to simplify datasets containing large numbers of individual observations into groups or clusters defined by their similarity, with the aim of increasing interpretability of the dataset. HCA is an agglomerative technique which allows for the successive merging of individuals or clusters to form larger clusters. Due to the complex nature of atmospheric oxidation and the detection of many oxidation products by mass spectrometry, it is common practice to reduce the dimensionality of mass spectrometry datasets in order to better describe bulk properties of the process being studied (Buchholz et al., 2020; Isokääntä et al., 2020; Koss et al., 2020; Sekimoto et al., 2018), with HCA being one such method. HCA is independent of calibration as it relies on relative differences between time series rather than exact concentrations, making it a suitable technique to apply to mass spectrometry data, where authentic standards do not exist, and individual calibrations are next to impossible. The final number of clusters is selected based on the distance between them and is determined by the user. Here we use HCA to group the time series of benzene oxidation products to investigate its utility as a tool for investigating oxidation processes or product properties where the reaction occurs in a continually stirred flow reactor.

In order to use HCA, the linkage criterion and distance metric must be selected. The root of the sum of the squares of a pair of observations (time series), A and B (i.e. the Euclidean distance), is chosen as the distance metric to define the similarity of the time series at each time step, t.

$$d_{A,B} = \sqrt{\sum_{t} (A_t - B_t)^2}$$
(4)

The Ward linkage criterion was chosen to determine the distance between sets of observations (U, V), which can be single or multi-member clusters) as it gave similar or more interpretable results compared with other linkage criteria. Here, the sum of the squares of the cluster members (x_i) , where *i* iterates over the members U, V, or their agglomeration) from their cluster means (m_U, m_V) , or $m_{U\cup V})$ is calculated. This is performed for the two candidate clusters for agglomerating (U, V) and for the new cluster they would form through agglomeration $(U\cup V)$. The difference in the sum of the squares between this potential merged cluster and the initial two candidate clusters is the distance used to assess whether the agglomeration of the candidate clusters is acceptable:

$$d_{U,V} = \sum_{i \in U \cup V} ||x_i - m_{U \cup V}||^2 - \left(\sum_{i \in U} ||x_i - m_U||^2 - \sum_{i \in V} ||x_i - m_V||^2\right).$$
 (5)

When the increase in the sum of the squares (i.e. distances) is minimal after agglomerating the two candidate clusters,

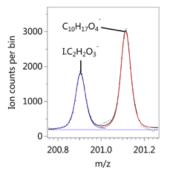


Figure 2. Example of peak separation between an iodide adduct $I.C_2H_2O_3^-$ and deprotonated signal $C_{10}H_{17}O_4^-$ detected during background measurements before the low-NO_x experiment.

the new cluster is formed. Here, the time series for all CHO and CHON compounds from the iodide ToF-CIMS measurements were selected for clustering. Time series were scaled between 0–1 to remove the effect of their differing magnitudes and focus on the changes in trends. The scaled time series were then smoothed to a 10 min average to remove noise that may affect the results of the HCA. This treatment is similar to other studies using HCA with mass spectrometric data (e.g. Koss et al., 2020). The analysis was implemented using the cluster.hierarchy module from SciPy (1.2.0) scientific Python library using Python 3.6.

3 Results and discussion

We detect a range of benzene oxidation products, including many with the same formula as those listed in the MCM, as well as highly oxidised species with both ToF-CIMS instruments. Well-resolved peaks at a given unit mass were frequently observed in the I⁻ spectrum. The separation between the I⁻ ion cluster with its large negative mass defect and the positive defect (excess) of the high-H-containing deprotonated species allows for good peak separation at the resolution of the ToF-CIMS (Fig. 2). Beyond I⁻ and H₂O, the largest adduct signals we identified with the I⁻ CIMS were low-mass species: formic acid (CH₂O₂), nitric acid (HNO₃), CH₂O₃, C₃H₆O₃, HONO, C₄H₄O₃, and C₃H₈O₃. The prevalence of these ions is likely due to instrument sensitivity rather than chemistry.

3.1 Organic product distributions: comparison of nitrate and iodide ionisation

A total of 42 formulae are found to be common in the low-NO_x experiment between the two instruments, representing the overlap of oxidation product signals, of which 20 are C_6 compounds and the rest have lower carbon numbers. The time series behaviour of the signals at the start of oxidation is highly variable and is specific to each instrument and ion measured by that instrument as oxidant levels and wall partitioning equilibrates. Typically, the level of highly oxidised species increases significantly from the outset but relaxes to lower levels rapidly before it grows again to reach steady state. This early transient maximum spiking behaviour has been observed in other studies investigating VOC oxidation using the nitrate ToF-CIMS (e.g. Ehn et al., 2014) and is thought to be a consequence of a mixture of two phenomena that could include a latent aerosol sink shifting the equilibrium species from the gas to the aerosol phase as well as the dynamic nature of oxidant concentrations (mainly adaptation of O₃) before the steady state is reached and mixing is totally homogenous. The iodide CIMS measures a delayed response from wall equilibration processes (Krechmer et al., 2016; Pagonis et al., 2017), making the detection of these rapid changes more challenging. For the range of species measured here, the variability between the two measurements for the same species varies (Fig. S1). In general the nitrate observes square waveforms, whereas the iodide observes sawtooth waveforms. Where the agreement is particularly bad, it is most likely that different isomers contribute to the different signals measured on the two instruments.

The nitrate ionisation scheme detects a greater number of higher mass species with a higher oxygen content (Fig. 3c, e) and higher $\overline{OS_c}$ (Fig. 3h, 0.84 vs. 0.42), whereas the iodide ionisation scheme detects lower mass compounds with a lower oxygen number and lower $\overline{OS_c}$, as has been reported elsewhere in different VOC oxidation systems (e.g. Isaacman-VanWertz et al., 2017). The average mass of a nitrate adduct (not including the reagent ion) is ~ 240 g mol⁻¹, with ~ 30 % of that attributable to oxygen, whereas the average mass of an iodide adduct is 140 g mol⁻¹, with ~ 20 % attributable to oxygen (Fig. 3g).

The nitrate CIMS is able to detect more high-mass species greater than C_6 , including a large number of dimers (C_{12}), whereas the iodide scheme did not detect many species greater than C₆ in this instance but did measure a greater number of low C molecules compared to the nitrate (Fig. 3a). Few species greater than C_{12} are detected with either reagent ion, suggesting that in this system their formation was not likely, as both the nitrate and iodide ionisation schemes are capable of detecting $> C_{20}$ compounds (e.g. Mohr et al., 2019). The iodide scheme detects a maximum number of molecules containing O₃ and O₄ and very few with more than O₇ (Fig. 3c). The nitrate scheme observes a broad range of oxygen numbers, peaking between O_9 and O_{11} but up to O_{18} . Iodide detects an average H: C/O: C of ~ 1.5 , whereas nitrate detects H: C/O: C of approximately 1.1 due to higher O: C ratios (Fig. 3f). Detection of molecules with greater than C_6 that are not C_{12} dimers are likely formed through peroxy radical cross-reactions.

With both nitrate and iodide ionisation, the maximum variation in oxygen number per molecule is detected for C_6 compounds (Fig. 4a), although for nitrate this is closely followed by C_{12} , i.e. C_6 dimers as well as C_5 , C_9 and C_{10} compounds. C_5 compounds are shown to form from the ring opening of the di-oxygen-bridged alkoxy radical (Xu et al., 2020) and could subsequently be involved in dimer formation of C_9 and C_{10} compounds.

The nitrate CIMS detects approximately half the number of low-oxygen-content (O_{2-4}) (and N-containing) oxidation products compared to the iodide CIMS. Subsequently, $\overline{OS_C}$ as a function of carbon number differs between the ionisation schemes at higher carbon numbers (Fig. 4b). Below C₈ the $\overline{OS_C}$ broadly agrees; however above C₈ the iodide observes negative $\overline{OS_C}$, whereas nitrate observes positive values. This is likely due to the detection of different isomers, which become more prevalent at these higher masses.

The saturation concentrations (C*) of the detected species were calculated using the relation of Mohr et al. (2019). The C* indicates that there is significant overlap of semivolatile organic compound (SVOC) and intermediate volatile organic compound (IVOC) detection between the two instruments (Fig. 4c). Whilst the iodide ionisation scheme detected HOMs, it did not detect any ELVOCs (extremely low volatile compounds) and very few LVOCs (low volatile compounds), detecting instead mainly IVOCs, SVOCs, and some VOCs (Fig. 4c). This is in contrast to the nitrate scheme which detected mainly ELVOCs, SVOCs, and some IVOCs, although fewer than the iodide. This highlights that sampling with both nitrate and iodide schemes captures a large range of gasphase oxidation products, as has been shown in other systems (e.g. Riva et al., 2019).

3.2 Mechanistic investigation

Nitrate CIMS is routinely used to detect HOMs, but iodide CIMS is also able to detect high-mass compounds (e.g. Mohr et al., 2019). To test the extent to which the iodide CIMS is able to detect HOMs that could potentially originate from auto-oxidative processes, a number of theoretically suggested formulae based on the auto-oxidation mechanism with propagation and termination steps were devised and then searched for within the spectra. The applied mechanism includes the benzene oxidation scheme from the MCM, with two additional auto-oxidation steps added in. It consists of auto-oxidative intra-molecular hydrogen shifts from the carbon backbone to a peroxy radical group forming a hydroperoxide group, followed by O₂ addition to form a new peroxy radical (Fig. 1). The peroxy radical groups were terminated to hydroxyl, peroxyl, nitrate, or peroxy nitrate groups or reduced to form the alkoxy equivalent, which then terminates to a carbonyl group or a nitro group (isomeric with nitrite). This was repeated for phenol and catechol precursors as products of subsequent OH attack (Garmash et al., 2020). To reduce complexity, this subsequent OH attack is only considered at the beginning of the mechanism. This provides a total of 53 individual oxidation products with 21 unique formula. All the suggestions of potential mechanistic routes to formation are speculative and set against the mechanistic paradigm laid out here.

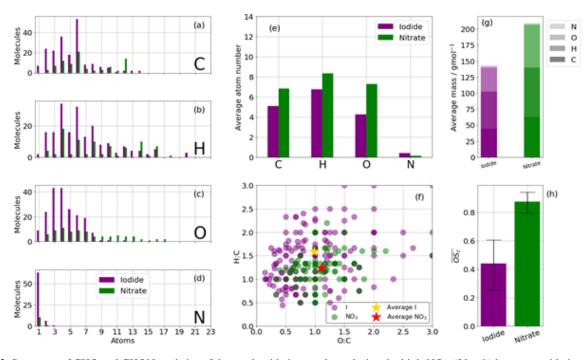


Figure 3. Summary of CHO and CHON statistics of detected oxidation products during the high-NO_{*x*} (20 ppb) benzene oxidation for iodide (purple) and nitrate (green) ionisation schemes. (**a**, **b**, **c**, **d**) Frequency distributions of the atoms C, H, O, and N for the detected oxidation products. (**e**) Average number of atoms per detected oxidation product split into C, H, O, and N. (**f**) Van Krevelen diagram (O : C vs. H : C). (**g**) The average mass of a detected oxidation product detected by iodide and nitrate ionisation. (**h**) The average carbon oxidation state $\overline{OS_C}$ of oxidation products detected by iodide and nitrate ionisation. Limits represent minimum and maximum $\overline{OS_C}$ as a function of minimum and maximum OS_N ; see Sect. 2.3.

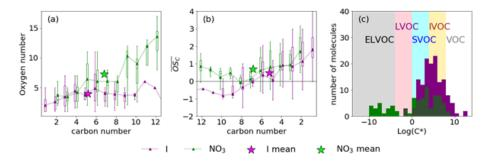


Figure 4. Comparison of organic oxidation products from the iodide (purple) and nitrate (green) ionisation schemes. (a) Carbon number vs. oxygen number. (b) Average carbon oxidation state $(\overline{OS_C})$ vs. carbon number. (c) Saturation concentration (C*) based on Mohr et al. (2019).

We observe 14 and 21 individual deprotonated and adduct signals in the low- and high-NO_x spectra that correspond to 9 and 11 unique formula respectively. These 9 and 11 unique formula correspond to a maximum of 27 and 33 individual oxidation products (Table S1). At least one signal (adduct or deprotonated) for all theoretic CHO products is observed in the low-NO_x case apart from C₆H₈O₉ and C₆H₈O₁₀, although these are observed in the nitrate spectrum. No derived CHON products are observed in the low-NO_x case, indicating that the incorporation of nitrogen into compounds observed under these conditions occurs at a later point. All three are found in the low-NO_x case, and C₆H₈O₇ and C₆H₈O₈ are found in the high-NO_x case. $C_6H_8O_8$ is an exclusively second-generation auto-oxidation product that has been observed previously in benzene oxidation studies (Molteni et al., 2018). $C_6H_8O_9$ and $C_6H_8O_{10}$ are not observed in the high-NO_x case. $C_6H_7NO_4$, $C_6H_7NO_6$, and $C_6H_7NO_7$ are the only NO_x-containing species observed in the high-NO_x case. The formation of $C_6H_7NO_4$ has two mechanistic routes, the nitration of the initial hydroxy benzene peroxy radical or the addition of a peroxy nitrate group to the phenol, whereas $C_6H_7NO_6$ and $C_6H_7NO_7$ have numerous routes to formation, with the only non-auto-oxidation route being the nitration of phenol and catechol respectively. It should be noted that these species are identified in Xu et al. (2020) as products of an epoxidation channel of the alkoxy phenol radical. Exclusively second-generation high-oxygen-content CHON species $C_6H_7NO_8$, $C_6H_7NO_9$, $C_6H_7NO_{10}$, and $C_6H_7NO_{11}$ are not observed with iodide but are observed with nitrate. Figure 5 summarises these ions in the mass spectra.

HOMs and auto-oxidation are currently not a common inclusion in chemical box models, although some mechanisms are available (e.g. Weber et al., 2020). Due to its usage and optimisation for HOM detection, the nitrate CIMS does not typically provide insight into traditional oxidation chemistry, as its sensitivity to low-molecular-weight species is poor. In order to assess the traditional oxidation chemistry of this system, we describe which oxidation products from the MCM (Bloss et al., 2005; Jenkin et al., 2003) are detectable by the iodide CIMS.

MCM products

The MCM lists 85 multigenerational oxidation products of benzene, including important intermediate and radical species (Bloss et al., 2005; Jenkin et al., 2003). The iodide ToF-CIMS detects 19 ($\sim 25\%$) and 26 ($\sim 30\%$) of these 85 oxidation products under low- and high-NO_x conditions (Fig. 6). These signals are a mixture of adducts and nonadduct peaks that match the exact masses of the MCM oxidation products to within 20 ppm error. Whilst only 19 and 26 of the species with a formula cited in the MCM are detected, signals increase for 132 and 195 peaks in the mass spectrum under low- and high-NO_x conditions respectively, indicating that many more products are formed than are explicitly accounted for. The distributions of the number of detected C, H, O, and N broadly follow the available MCM C, H, O, and N; for example, the number of C₃ and C₅ compounds in this reaction scheme are much fewer than C_{2.4.6}, which is reflected proportionally in the number of detected species. This suggests that distributed over the entire mechanism, there is no preference for detection of any specific CHON configurations. A list of all detected species can be found in Table S2.

Without calibration, much of the oxidation product descriptions must be either tentative, when making direct identifications, or broad, and describe only bulk properties. In the absence of direct calibration, we describe the bulk properties of iodide-CIMS-detected CHO and CHON compounds and group them according to chemical composition criteria in order to present an overall depiction of all detectable oxidation products.

3.3 Iodide-CIMS-detected CHO and CHON under low- and high-NO_x conditions

A total of 132 and 195 adduct and deprotonated peaks were identified as CHO or CHON in the low- and high-NO_x experiments respectively using the iodide CIMS, of which 126 are common between the experiments (Fig. 7). The number

of detected compounds is much higher in the high-NO_x case compared with the low-NO_x case. This is expected as the complexity of the system increases, and additional reaction pathways are viable. This is especially true regarding the detection of N-containing compounds. As the chamber had a NO_x background of ~ 300 ppt, formation of N-containing compounds still occurred during the low-NO_x experiment. A total of 24 N-containing products were detected during the low-NO_x experiment compared with 70 detected during the high-NO_x experiment (20 ppb NO_x), of which 23 were common.

The majority of species detected are C_6 and C_4 compounds (Fig. 8a) in both cases, with O₃₋₄ also most abundant. The atom distributions (Fig. 8a-d) appear very similar, with the largest difference being the number of detected Ncontaining compounds (Fig. 8d), where more than twice as many are detected in the high-NO_x case. The average carbon and hydrogen atom number for the detected species are marginally higher for the low-NO_x case than for the high- NO_x case (Fig. 8e). This observation is further enhanced when weighting the average composition by signal rather than merely counting detected species. This is consistent with greater fragmentation occurring under higher NO_x conditions and is also reflected in the average masses of the reaction products when signal-weighted (Fig. 8g). The O: C and H: C ratios are very similar between the two experiments $(H: C_{lowNO_x} = 1.34 \text{ and } O: C_{lowNO_x} = 0.93 \text{ compared with}$ $H: C_{highNO_x} = 1.34$ and O: $C_{highNO_x} = 1.02$; Fig. 8h), and this is reflected in $\overline{OS_C}$, which is marginally higher in the high-NO_x case (0.36 vs. 0.42), although the range of possible $\overline{OS_C}$ for both experiments has significant overlap (0.31–0.42) for the low-NO_x case and 0.28–0.60 for the high-NO_x case; Fig. 8h). The small differences in oxidation product characteristics between the two NO_x conditions indicate bulk analysis of all oxidation products is not sensitive enough. In order to better understand the differences between oxidation products from the different NO_x cases, the ions are grouped by preference to formation under high- or low-NO_x conditions (defined as the regime in which signal enhancement is greatest) and re-analysed (Fig. S2). Despite having a very similar average mass, those products that preferentially formed under high-NO_x conditions have a lower $\overline{OS_C} < 0.13$ compared to the low-NO_x conditions, where $OS_C \sim 0.39$.

In order to better describe these oxidation products, five different groupings of compounds are used to categorise detected oxidation products. Background species refer to those present in the chamber before oxidation and comprise <0.05% of total signal. Compounds of formulae that match species described in the benzene oxidation mechanism of the MCM are denoted "MCM" and comprise < $\sim 10\%$ of signal, whilst highly oxidised products are identified as species containing 6 or more oxygen atoms and comprise < $\sim 0.3\%$ of signal. These highly oxidised products can include ring-breaking and ring-retaining products. The rest of

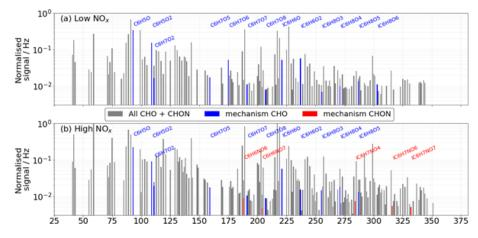


Figure 5. Unit mass spectra of (a) low-NO_x and (b) high-NO_x experiments from the iodide CIMS. Detected ions from the mechanism are highlighted as CHO (blue) or CHON (red).

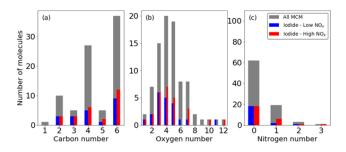


Figure 6. Fraction of ions observed from the MCM in the high- and low-NO_x experiments expressed as the number of molecules containing atom numbers for (a) carbon, (b) oxygen, and (c) nitrogen.

the products are termed "remainder" and are either ringretaining or ring-breaking based on the number of carbon atoms present. Where 6 carbon atoms are present and the double-bond equivalent (DBE) equals 4, then the species is ring-retaining, and where these criteria are not met, it is defined as a ring-breaking product (Mehra et al., 2020). Remaining ring-breaking products make up the most of the remaining signal (~90%), leaving ring-retaining products contributing < ~4%.

MCM and ring-breaking products are observed to grow continually over the time period of oxidation, whereas highly oxidised and ring-retaining products equilibrate and remain flat for the duration of the experiment (Fig. 9). This is also true of the high-NO_x experiment, although when NO₂ photolysis stops halfway through the oxidation, the growth of signal is diminished and the sawtooth profile less apparent. The MCM and ring-breaking groups contain small, oxidised molecules that are near the end of the oxidative chain, representing large sink of the carbon in the system, and so continually grow. The ring-retaining and highly oxidised species reach an equilibrium quickly as they tend to be earlier generation products, and so their profiles remain flat.

Ring retention and ring-breaking products

In terms of signal, most of the ring-retaining products are $O_{1,2,3}$, of which $O_{1,2}$ is dominated by the formation of phenol and catechol. Conversely, O_3 is not dominated by any one product but instead comprises both CHO and CHON products in both NO_x conditions (Fig. 10). Although O_{1-7} species are observed in both cases, higher O numbers of 10, 11, and 12 are only visible in the high- NO_x case due to the presence of nitrogen groups that can incorporate more oxygen.

For the ring-breaking products, the majority of signal can be attributed to the presence of species containing 3 and 4 oxygen atoms, although at lower carbon numbers of 1 and 2, lower oxygen numbers of 1 and 2 become important (Fig. 11). The majority of signal for both cases is due to $C_{1,2,3}$ compounds. C_3 compounds show the greatest signal contribution for the largest range of oxygen numbers. This is especially true in the high- NO_x case where signal C₃ compounds have a greater contribution from $O_{>4}$. Similarly at higher carbon numbers, e.g. 5 and 6, higher oxygen numbers of between 6 and 12 are more readily observed; again where N is incorporated in the high-NO_x case, a greater inclusion of oxygen is also observed. The form of this organic nitrogen is perturbed throughout the experiment by altering the NO / NO_x fraction by photolysing NO₂. It is stressed that as these values are reported as uncalibrated instrument responses, they cannot be used to directly assess chemical pathways. However they allow for the comparison of product distributions between high- and low-NO_x conditions in terms of sensitivity to iodide CIMS measurements (Figs. 10 and 11).

Descriptions of bulk properties and groupings into large families are a useful method to assess broad trends within the system. However it may be possible to produce less granularity in identified species by looking at specific atomic composition and attempting to infer potential functionality.

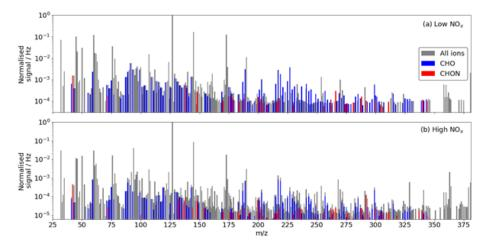


Figure 7. (a) Unit mass spectrum during benzene oxidation by OH under (a) low-NO_x conditions and (b) under high-NO_x conditions from the iodide CIMS. Identified CHO and CHON compounds are highlighted.

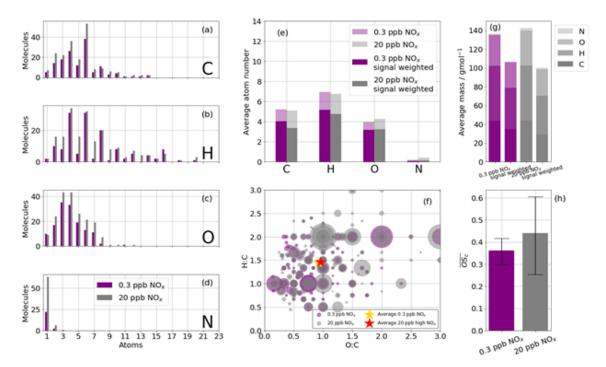


Figure 8. Summary of CHO and CHON statistics of detected oxidation products during high-NO_x (20 ppb, grey) and low-NO_x (0.3 ppb, purple) benzene oxidation with the iodide ionisation scheme. (**a**, **b**, **c**, **d**) Frequency distributions of the atoms C, H, O, and N for the detected oxidation products. (**e**) The average number of atoms per detected oxidation product split into C, H, O, and N atoms; also shown is the signal-weighted average atom number. (**f**) Van Krevelen diagram (O : C vs. H : C) sized by signal. (**g**) The average mass of a detected oxidation state ($\overline{OS_C}$) of the detected oxidation products for high- and low-NO_x conditions; also shown are the signal-weighted average masses. (**f**) The mean average carbon oxidation state ($\overline{OS_C}$) of the detected oxidation products for high- and low-NO_x conditions. Limits represent minimum and maximum OS_C as a function of minimum and maximum OS_N; see Sect. 2.3.

3.4 Hierarchical cluster analysis to infer CHON functionality

A four-cluster solution was chosen from analysis of the dendrogram (Fig. S3) and is sufficient to provide enough detail that can be explained but not so much that interpretation becomes unclear. Further refinement of clusters greater than four offers no more insight into time series behaviour due to oxidation behaviour but rather describes signal delay, likely due to gas wall partitioning (Krechmer et al., 2016; Pagonis et al., 2017). This behaviour is still observed in the fourcluster solution; however, other affects pertaining to chem-

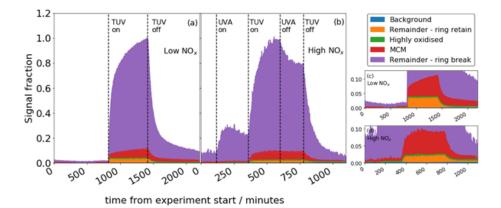


Figure 9. Total signal from CHON + CHO compounds for the low-NO_x (a) and high-NO_x (b) experiments. Panels (c) and (d) show the same data in (a) and (b) with a reduced y scale; y and x scale have the same units.

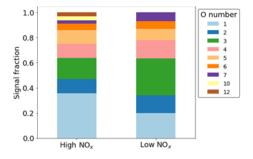


Figure 10. Normalised signal fraction of ring-retaining products under high- and low-NO_x conditions. Signal for phenol and catechol dominate for both conditions and make up the O₁ and O₂ fractions.

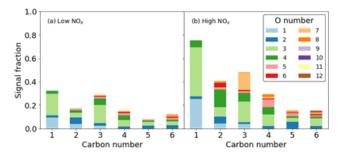


Figure 11. Signal fraction as a function of carbon number for ringbreaking products for the (a) high-NO_x and (b) low-NO_x conditions.

istry rather than partitioning are more visible at this low cluster number. Therefore, the four-cluster solution is chosen (Fig. 12). See Table S2 for a list of MCM-defined products and their assigned clusters.

Cluster 3 and cluster 4 do not display much effect of NO_2 photolysis. Cluster 3 is a slow-formation cluster that grows as photo-oxidation begins. This is likely to represent semi-volatile material that partitions to walls and equilibrates with the instrument lines and IMR. Cluster 4 is a background clus-

ter that decays when photo-oxidation begins (TUV on) and recovers when photo-oxidation stops. The background cluster 4 has the lowest number of RNO_x -containing members, and the slow-growth, semi-volatile cluster 3 has the greatest number (Fig. 13c). Cluster 4 contains the greatest number of species with high carbon numbers with a negative OS_C . These characteristics are reflected in cluster 3 but to a lesser extent as carbon numbers are smaller and OS_C less negative. It is also notable that cluster 1 products remain at elevated levels in the chamber after all photochemistry has stopped. This again may be indicative of more semi-volatile material formed. This is anecdotally corroborated by the higher oxygen and carbon numbers of cluster 1 compared to cluster 2 (Fig. 13a). Cluster 2 shares time series features that are similar to clusters 1 and 3. It has the same long-range response as cluster 3 but the same short-range increase from photooxidation as cluster 1. This is reflected in Fig. 13b, where cluster 2 overlaps with clusters 1 and 3, which themselves are well separated. Both these clusters have lower average carbon numbers and higher, positive $\overline{OS_C}$ compared with clusters 3 and 4 (Fig. 13b).

Clusters 1 and 2 represent the formation of oxidation products. They increase similarly when photo-oxidation is initiated; however when the NO₂/NO_x ratio is increased, cluster 1 continues to increase, but cluster 2 decreases. This suggests cluster 1 products are independent of the NO₂/NO_x ratio at these high-NO₂ fractions; the growth curve is independent of the decrease in NO concentration, suggesting this cluster is characterised by more reactions of NO₂ and peroxy radicals. Conversely to cluster 1, cluster 2 decreases when the NO₂/NO_x increases, suggesting NO is an important route to formation, either from NO addition products or the increased alkoxy radical fraction RO/RO₂, which is supported by cluster 2 products having higher $\overline{OS_C}$ and lower carbon numbers than cluster 1 products.

Both clusters 1 and 2 contain a similar number of RNO and RNO₂ species, but cluster 1 has a greater, odd number of

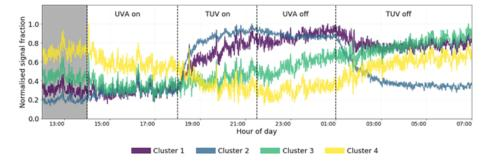


Figure 12. Time series of the four cluster means for the high- NO_x experiment. Clusters 3 and 4 represent slow-formation and background clusters and give no information regarding the effect of NO_2 photolysis. Clusters 1 and 2 display similar behaviours when the TUV light is switched on but different behaviours when the UVA light is switched off, indicating their members are sensitive to the change of the NO / NO_x ratio determined by the UVA light state. The shaded area is the dark state before any photolysis occurs.

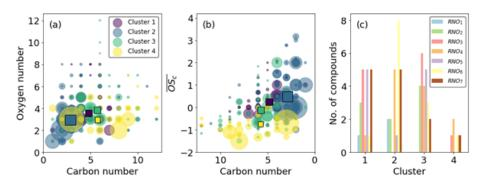


Figure 13. Cluster characteristics. (a) Carbon vs. oxygen number. (b) Carbon number vs. average carbon oxidation state. Squares indicate cluster averages. (c) Number of RNO_x species. Clustering based on time series similarity provides good separation in $\overline{OS_C}$ vs. C space (b) and splits RNO_{odd} and RNO_{even} in clusters 1 and 2 (c).

oxygen as RNO₃ and RNO₅, whereas cluster 2 has a greater even number of oxygen in RNO₄ and RNO₆. The inclusion of these groupings in one cluster leads to a lack of them in the other; no RNO₄ or RNO₆ is found in cluster 1, nor is there a large amount of RNO₅ or any RNO₃ in cluster 2.

Ideally, NO and NO₂ addition to peroxy precursors (cluster 1) would produce nitrates and peroxy acyl nitrates (PANs) that have an odd number of oxygens (RNO3 and RNO5), and addition to alkoxy precursors (cluster 2) would produce nitro- and nitrite compounds that have an even number of oxygens (RNO₂). This is indeed observed; however in reality, this distinction is not so clear-cut, as OH addition vs. abstraction would reverse this. Additionally, the presence of a pathway to form N-containing ring-retaining epoxides from the alkoxy phenyl radical recently described by Xu et al. (2020) further demonstrates the difficulty of structural assignments and accounting for the position of oxygen atoms. $C_6H_7NO_4$ and $C_6H_7NO_6$ are two formulae that could represent ring-retaining nitrogen-containing epoxides; however as these two formulae are found in cluster 3, they do not impact the discussion on the effect of NO/NO_x ratios on clusters 1 and 2 here.

So although these observations are broadly followed, they are not exact resulting in a blurring of RNO_x groupings,

especially at higher O numbers (Fig. 13c). Both clusters 1 and 2 have the same number of RNO7 species, despite their time series profiles showing a different dependency on the NO_2/NO_x ratio. It is likely that these RNO₇ are structurally different, and the oxygen is incorporated into their structures in different ways. For example, cluster 1 RNO7, which are all C₅ and C₆ compounds, may contain more PAN-like compounds as these are formed from peroxy acyl radicals and NO₂ addition, e.g. to BZEMUCCO3 (MCM), which is the peroxy radical formed from BZEPOXMUC, a first-generation ring-opening product of benzene, to form BZEMUCPAN ($C_6H_5NO_7$). In contrast, cluster 2 RNO₇ are smaller C₃ and C₄ compounds, which may require the fragmentation of larger organic precursors enhanced by the presence of NO, e.g. the unimolecular decomposition of the alkoxy radical MALANHYO to form HCOCOHCO3 and then HCOCOPAN (C₃H₃NO₇).

4 Conclusions

Two ToF-CIMS instruments using iodide and nitrate ionisation schemes were deployed at the Jülich Plant Atmosphere Chamber as part of a series of experiments examining benzene oxidation by OH under high-NO_x (20 ppb) and low-NO_x (0.3 ppb) conditions.

Both ionisation schemes detect benzene oxidation products including highly oxidised organic molecules. Nitrate CIMS detects many C12 dimers and a greater number of species with high oxygen number (O₉-O₁₁). This translates to higher OS_C , especially at higher carbon numbers ($C_{>8}$), and lower C*, indicating the detection of ELVOCs, SVOCs, and IVOCs. In contrast, the iodide CIMS detects no dimers but does detect a wider range of monomers and ring-breaking products $(C_{\leq 6})$ than the nitrate scheme, with most common oxygen numbers of (O_3-O_4) . The $\overline{OS_C}$ of high carbon species is lower, although at lower carbon numbers (C_{<6}) $\overline{OS_C}$ between the two ionisation schemes broadly agrees due to the increased likelihood of measuring the same species, rather than isomers. The corresponding C* measured by the iodide CIMS suggests no ELVOC was detected, but more SVOCs and IVOCs and some VOCs were measured when compared to the nitrate CIMS. Thus the two ionisation schemes cover a large range of volatilities.

CHO species (132) and CHON species (195) are detected in the low- and high-NO_x experiments, respectively. Of these, 126 are common. In both cases these are mostly C₄ and C₆ compounds. A greater number of oxidation products are measured in the high-NO_x case, including 70 Ncontaining compounds compared to 24 in the low-NO_x case, of which all but one are common. Splitting oxidation products into five categories, the contribution to signal increases sequentially from background, highly oxidised products, ring-retaining, MCM and ring-breaking. The signal assigned to MCM products represents between 1/4 and 1/3 of the 85 listed multigenerational oxidation products detected under low- and high-NO_x conditions and is proportionally distributed across all carbon numbers. Highly oxidised and ringretaining products equilibrate quickly within the system and remain throughout the experiments, whereas MCM and ringbreaking products continue to grow throughout the experiments. Highly oxidised and ring-retaining products are earlier generation products which form quickly and equilibrate as loss and formation processes equalise. MCM and ringbreaking products contain smaller, more oxidised molecules that are further down the oxidation chain and represent the largest destination of carbon within the system. Signal from ring-retaining products is dominated by phenol (O₁) and catechol (O₂), whereas O₃ compounds comprise a number of different species. Ring-breaking products are dominated by C_1 , C_2 , and C_3 compounds with similar oxygen numbers. C₃ compounds show the greatest variability of oxygen atom number. For both retention and breaking products, high O numbers of up to 7 are identified; however in the high-NO_x case where incorporation of RNO_x is greater, higher O numbers of 10, 11, and 12 are observed. Within the context of the theoretical mechanistic investigation (Sect. 3.3), iodide ionisation is able to detect 27 and 33 species belonging to potential auto-oxidation reaction pathways. These detected species include one previously observed, exclusively secondgeneration auto-oxidation product, $C_6H_8O_8$, and all its derived first-generation auto-oxidation products. However, it is noted that only two of these first-generation product steps ($C_6H_8O_6$, $C_6H_8O_7$) are formed exclusively through autooxidation, whilst the rest have other routes to formation. Higher oxygen-content products $C_6H_8O_9$ and $C_6H_8O_{10}$ are not observed in either NO_x case by iodide but are observed with the nitrate CIMS.

Clustering the time series in the high-NO_x experiment into four clusters distinguishes two clusters that contain products formed from photo-oxidation. One of these clusters (cluster 1) is independent of the NO_2/NO_x ratio, whereas a second cluster (cluster 2) decreases as a result of NO-dependent formation, either through addition and/or an increased RO/RO2 fraction. Cluster 2 has higher $\overline{OS_C}$ and lower carbon numbers than cluster 1, suggesting it consists of more oxidised and fragmented compounds consistent with an increased RO/RO₂. Cluster 2 contains RNO₄ and RNO₆ but no RNO₃ and little RNO₅, whereas the opposite is true for cluster 1. This somewhat agrees with theoretical RNO_x product distributions as NO_x addition to alkoxy radicals (cluster 2) is more likely to produce even oxygen-content RNO_x (through the formation of nitrites and nitro compounds) and odd oxygen RNO_x through addition to peroxy radicals (cluster 1, such as nitrates and PANs). For species with larger oxygen content, e.g. RNO7, which is detected in both clusters, the carbon number is lower for cluster 2 ($C_{3,4}$) compared to cluster 1 (C_{5.6}), indicating more fragmentation has occurred, again implying a greater contribution from the alkoxy channel. It is noted that the effect of OH addition, rather than H abstraction as the initiation step to the reaction, will reverse this pattern and, along with other unimolecular rearrangements, may explain some of the RNO_x cluster variability observed. This methodology used in conjunction with an internal calibration procedure such as voltage scanning (Lopez-Hilfiker et al., 2016) could then be used to quantitatively describe shifts in CHON composition as a function of NO / NO_x and further investigate the relative importance of isomers and their formation pathways to a mass spectrometric signal.

Data availability. Data are available on request.

Supplement. The supplement related to this article is available online at: https://doi.org/10.5194/acp-21-3473-2021-supplement.

Author contributions. MP analysed nitrate and iodide ToF-CIMS data and wrote the manuscript. OG analysed nitrate ToF-CIMS data and provided peak list data. TJB and MLB operated the iodide CIMS. CJP, GM, HC, TFM, DES, AM, SDW, and AB contributed to iodide CIMS analysis and manuscript development. CJP and GM led the development of the experiments presented here. TFM, AKS,

CJP, MH, GM, and ÅMH designed the experiments. SK, IP, SS, RT, EK, DZ, and JW operated the nitrate CIMS and performed the experiments.

Competing interests. The authors declare that they have no conflict of interest.

Acknowledgements. This work was conducted during a PhD study supported by the Natural Environment Research Council (NERC) EAO Doctoral Training Partnership and is fully funded by NERC, whose support is gratefully acknowledged (grant ref. no. NE/L002469/1). The study was funded by the European Research Council (grant no. 638703) and supported by the Doctoral School in Atmospheric Sciences at the University of Helsinki (ATM-DP). This work was supported by the Academy of Finland (grant nos. 317380 and 320094) and the Swedish Research Council (grant no. 2014-5332). Åsa M. Hallquist acknowledges Formas (grant no. 214-2013-1430) and VINNOVA, Sweden's Innovation Agency (grant no. 2013-03058), including support for her research stay at Forschungszentrum Jülich. Part of the research in this study was performed at the Jet Propulsion Laboratory, California Institute of Technology, under a contract with the National Aeronautics and Space Administration.

Financial support. This research has been supported by the Natural Environment Research Council (grant no. NE/L002469/1), the European Research Council (grant no. 638703), the Vetenskap-srådet (grant no. 2014-5332), the Svenska Forskningsrådet Formas (grant no. 214-2013-1430), VINNOVA (grant no. 2013-03058), and the Academy of Finland (grant nos. 317380 and 320094).

The article processing charges for this open-access publication were covered by the Gothenburg University Library.

Review statement. This paper was edited by Lea Hildebrandt Ruiz and reviewed by two anonymous referees.

References

- Archibald, A. T., Witham, C. S., Ashfold, M. J., Manning, A. J., O'Doherty, S., Greally, B. R., Young, D., and Shallcross, D. E.: Long-term high frequency measurements of ethane, benzene and methyl chloride at Ragged Point, Barbados: Identification of long-range transport events, Elem. Sci. Anthr., 3, 000068, https://doi.org/10.12952/journal.elementa.000068, 2015.
- Atkinson, R.: Atmospheric chemistry of VOCs and NOx, Atmos. Environ., 34, 2063–2101, https://doi.org/10.1016/S1352-2310(99)00460-4, 2000.
- Atkinson, R. and Arey, J.: Mechanisms of the gas-phase reactions of aromatic hydrocarbons and PAHs with OH and NO3 Radicals, Polycycl. Aromat. Compd., 27, 15–40, https://doi.org/10.1080/10406630601134243, 2007.

- Berndt, T., Richters, S., Jokinen, T., Hyttinen, N., Kurtén, T., Otkjær, R. V., Kjaergaard, H. G., Stratmann, F., Herrmann, H., Sipilä, M., Kulmala, M., and Ehn, M.: Hydroxyl radical-induced formation of highly oxidized organic compounds, Nat. Commun., 7, 13677, https://doi.org/10.1038/ncomms13677, 2016.
- Bianchi, F., Kurtén, T., Riva, M., Mohr, C., Rissanen, M. P., Roldin, P., Berndt, T., Crounse, J. D., Wennberg, P. O., Mentel, T. F., Wildt, J., Junninen, H., Jokinen, T., Kulmala, M., Worsnop, D. R., Thornton, J. A., Donahue, N., Kjaergaard, H. G., and Ehn, M.: Highly Oxygenated Organic Molecules (HOM) from Gas-Phase Autoxidation Involving Peroxy Radicals: A Key Contributor to Atmospheric Aerosol, Chem. Rev., 119, 3472–3509, https://doi.org/10.1021/acs.chemrev.8b00395, 2019.
- Bird, M. G., Greim, H., Kaden, D. A., Rice, J. M., and Snyder, R.: BENZENE 2009-Health effects and mechanisms of bone marrow toxicity: Implications for t-AML and the mode of action framework, Chem. Biol. Interact., 184, 3–6, https://doi.org/10.1016/j.cbi.2009.12.001, 2010.
- Bloss, C., Wagner, V., Jenkin, M. E., Volkamer, R., Bloss, W. J., Lee, J. D., Heard, D. E., Wirtz, K., Martin-Reviejo, M., Rea, G., Wenger, J. C., and Pilling, M. J.: Development of a detailed chemical mechanism (MCMv3.1) for the atmospheric oxidation of aromatic hydrocarbons, Atmos. Chem. Phys., 5, 641–664, https://doi.org/10.5194/acp-5-641-2005, 2005.
- Borrás, E. and Tortajada-Genaro, L. A.: Secondary organic aerosol formation from the photo-oxidation of benzene, Atmos. Environ., 47, 154–163, https://doi.org/10.1016/j.atmosenv.2011.11.020, 2012.
- Buchholz, A., Ylisirniö, A., Huang, W., Mohr, C., Canagaratna, M., Worsnop, D. R., Schobesberger, S., and Virtanen, A.: Deconvolution of FIGAERO–CIMS thermal desorption profiles using positive matrix factorisation to identify chemical and physical processes during particle evaporation, Atmos. Chem. Phys., 20, 7693–7716, https://doi.org/10.5194/acp-20-7693-2020, 2020.
- Chhabra, P. S., Lambe, A. T., Canagaratna, M. R., Stark, H., Jayne, J. T., Onasch, T. B., Davidovits, P., Kimmel, J. R., and Worsnop, D. R.: Application of high-resolution time-of-flight chemical ionization mass spectrometry measurements to estimate volatility distributions of α -pinene and naphthalene oxidation products, Atmos. Meas. Tech., 8, 1–18, https://doi.org/10.5194/amt-8-1-2015, 2015.
- Creasey, D. J., Heard, D. E., and Lee, J. D.: Eastern Atlantic Spring Experiment 1997 (EASE97) 1. Measurements of OH and HO₂ concentrations at Mace Head, Ireland, J. Geophys. Res.-Atmos., 107, ACH 3-1–ACH 3-15, https://doi.org/10.1029/2001JD000892, 2002.
- Ehn, M., Thornton, J. A., Kleist, E., Sipilä, M., Junninen, H., Pullinen, I., Springer, M., Rubach, F., Tillmann, R., Lee, B., Lopez-Hilfiker, F., Andres, S., Acir, I.-H., Rissanen, M., Jokinen, T., Schobesberger, S., Kangasluoma, J., Kontkanen, J., Nieminen, T., Kurtén, T., Nielsen, L. B., Jørgensen, S., Kjaergaard, H. G., Canagaratna, M., Maso, M. D., Berndt, T., Petäjä, T., Wahner, A., Kerminen, V.-M., Kulmala, M., Worsnop, D. R., Wildt, J., and Mentel, T. F.: A large source of lowvolatility secondary organic aerosol, Nature, 506, 476–479, https://doi.org/10.1038/nature13032, 2014.
- Fally, S., Carleer, M. and Vandaele, A. C.: UV Fourier transform absorption cross sections of benzene, toluene, meta-, ortho-, and

para-xylene, J. Quant. Spectrosc. Radiat. Transf., 110, 766–782, https://doi.org/10.1016/j.jqsrt.2008.11.014, 2009.

- Garmash, O., Rissanen, M. P., Pullinen, I., Schmitt, S., Kausiala, O., Tillmann, R., Zhao, D., Percival, C., Bannan, T. J., Priestley, M., Hallquist, Å. M., Kleist, E., Kiendler-Scharr, A., Hallquist, M., Berndt, T., McFiggans, G., Wildt, J., Mentel, T. F., and Ehn, M.: Multi-generation OH oxidation as a source for highly oxygenated organic molecules from aromatics, Atmos. Chem. Phys., 20, 515–537, https://doi.org/10.5194/acp-20-515-2020, 2020.
- Gentner, D. R., Isaacman, G., Worton, D. R., Chan, A. W. H., Dallmann, T. R., Davis, L., Liu, S., Day, D. A., Russell, L. M., Wilson, K. R., Weber, R., Guha, A., Harley, R. A., and Goldstein, A. H.: Elucidating secondary organic aerosol from diesel and gasoline vehicles through detailed characterization of organic carbon emissions, P. Natl. Acad. Sci., 109, 18318–18323, https://doi.org/10.1073/pnas.1212272109, 2012.
- Glowacki, D. R., Wang, L., and Pilling, M. J.: Evidence of formation of bicyclic species in the early stages of atmospheric benzene oxidation, J. Phys. Chem. A, 113, 5385–5396, https://doi.org/10.1021/jp9001466, 2009.
- Guo, Y., Xue, Q., Zhang, H., Wang, N., Chang, S., Wang, H., Pang, H., and Chen, H.: Treatment of real benzene dye intermediates wastewater by the Fenton method: characteristics and multi-response optimization, RSC Adv., 8, 80–90, https://doi.org/10.1039/C7RA09404C, 2018.
- Henze, D. K., Seinfeld, J. H., Ng, N. L., Kroll, J. H., Fu, T.-M., Jacob, D. J., and Heald, C. L.: Global modeling of secondary organic aerosol formation from aromatic hydrocarbons: highvs. low-yield pathways, Atmos. Chem. Phys., 8, 2405–2420, https://doi.org/10.5194/acp-8-2405-2008, 2008.
- Hoyt, D. and Raun, L. H.: Measured and estimated benzene and volatile organic carbon (VOC) emissions at a major U.S. refinery/chemical plant: Comparison and prioritization, J. Air Waste Manag. Assoc., 65, 1020–1031, https://doi.org/10.1080/10962247.2015.1058304, 2015.
- Isaacman-VanWertz, G., Massoli, P., O'Brien, R. E., Nowak, J. B., Canagaratna, M. R., Jayne, J. T., Worsnop, D. R., Su, L., Knopf, D. A., Misztal, P. K., Arata, C., Goldstein, A. H., and Kroll, J. H.: Using advanced mass spectrometry techniques to fully characterize atmospheric organic carbon: current capabilities and remaining gaps, Faraday Discuss., 200, 579–598, https://doi.org/10.1039/C7FD00021A, 2017.
- Isaacman-Vanwertz, G., Massoli, P., O'Brien, R., Lim, C., Franklin, J. P., Moss, J. A., Hunter, J. F., Nowak, J. B., Canagaratna, M. R., Misztal, P. K., Arata, C., Roscioli, J. R., Herndon, S. T., Onasch, T. B., Lambe, A. T., Jayne, J. T., Su, L., Knopf, D. A., Goldstein, A. H., Worsnop, D. R., and Kroll, J. H.: Chemical evolution of atmospheric organic carbon over multiple generations of oxidation, Nat. Chem., 10, 462–468, https://doi.org/10.1038/s41557-018-0002-2, 2018.
- Isokääntä, S., Kari, E., Buchholz, A., Hao, L., Schobesberger, S., Virtanen, A., and Mikkonen, S.: Comparison of dimension reduction techniques in the analysis of mass spectrometry data, Atmos. Meas. Tech., 13, 2995–3022, https://doi.org/10.5194/amt-13-2995-2020, 2020.
- IUPAC: IUPAC Task Group on Atmospheric Chemical Kinetic Data Evaluation – Data Sheet HOx_AROM1, IU-PAC, available at: http://iupac.pole-ether.fr/htdocs/datasheets/

pdf/HOx_AROM1_HO_benzene.pdf (last access: 12 October 2020), 2008.

- Jenkin, M. E., Saunders, S. M., Wagner, V., and Pilling, M. J.: Protocol for the development of the Master Chemical Mechanism, MCM v3 (Part B): tropospheric degradation of aromatic volatile organic compounds, Atmos. Chem. Phys., 3, 181–193, https://doi.org/10.5194/acp-3-181-2003, 2003.
- Johnson, D., Jenkin, M. E., Wirtz, K., and Martin-Reviejo, M.: Simulating the Formation of Secondary Organic Aerosol from the Photooxidation of Aromatic Hydrocarbons, Environ. Chem., 2, 35, https://doi.org/10.1071/EN04079, 2005.
- Kamps, R., Müller, H., Schmitt, M., Sommer, S., Wang, Z., and Kleinermanns, K.: Photooxidation of exhaust pollutants. I. Degradation efficiencies, quantum yields and products of benzene photooxidation, Chemosphere, 27, 2127–2142, https://doi.org/10.1016/0045-6535(93)90125-O, 1993.
- Knote, C., Hodzic, A., Jimenez, J. L., Volkamer, R., Orlando, J. J., Baidar, S., Brioude, J., Fast, J., Gentner, D. R., Goldstein, A. H., Hayes, P. L., Knighton, W. B., Oetjen, H., Setyan, A., Stark, H., Thalman, R., Tyndall, G., Washenfelder, R., Waxman, E., and Zhang, Q.: Simulation of semi-explicit mechanisms of SOA formation from glyoxal in aerosol in a 3-D model, Atmos. Chem. Phys., 14, 6213–6239, https://doi.org/10.5194/acp-14-6213-2014, 2014.
- Koss, A. R., Canagaratna, M. R., Zaytsev, A., Krechmer, J. E., Breitenlechner, M., Nihill, K. J., Lim, C. Y., Rowe, J. C., Roscioli, J. R., Keutsch, F. N., and Kroll, J. H.: Dimensionality-reduction techniques for complex mass spectrometric datasets: application to laboratory atmospheric organic oxidation experiments, Atmos. Chem. Phys., 20, 1021–1041, https://doi.org/10.5194/acp-20-1021-2020, 2020.
- Krechmer, J. E., Pagonis, D., Ziemann, P. J., and Jimenez, J. L.: Quantification of Gas-Wall Partitioning in Teflon Environmental Chambers Using Rapid Bursts of Low-Volatility Oxidized Species Generated in Situ, Environ. Sci. Technol., 50, 5757– 5765, https://doi.org/10.1021/acs.est.6b00606, 2016.
- Kroll, J. H., Donahue, N. M., Jimenez, J. L., Kessler, S. H., Canagaratna, M. R., Wilson, K. R., Altieri, K. E., Mazzoleni, L. R., Wozniak, A. S., Bluhm, H., Mysak, E. R., Smith, J. D., Kolb, C. E., and Worsnop, D. R.: Carbon oxidation state as a metric for describing the chemistry of atmospheric organic aerosol, Nat. Chem., 3, 133–139, https://doi.org/10.1038/nchem.948, 2011.
- Lopez-Hilfiker, F. D., Iyer, S., Mohr, C., Lee, B. H., D'Ambro, E. L., Kurtén, T., and Thornton, J. A.: Constraining the sensitivity of iodide adduct chemical ionization mass spectrometry to multifunctional organic molecules using the collision limit and thermodynamic stability of iodide ion adducts, Atmos. Meas. Tech., 9, 1505–1512, https://doi.org/10.5194/amt-9-1505-2016, 2016.
- Mehra, A., Wang, Y., Krechmer, J. E., Lambe, A., Majluf, F., Morris, M. A., Priestley, M., Bannan, T. J., Bryant, D. J., Pereira, K. L., Hamilton, J. F., Rickard, A. R., Newland, M. J., Stark, H., Croteau, P., Jayne, J. T., Worsnop, D. R., Canagaratna, M. R., Wang, L., and Coe, H.: Evaluation of the chemical composition of gas- and particle-phase products of aromatic oxidation, Atmos. Chem. Phys., 20, 9783–9803, https://doi.org/10.5194/acp-20-9783-2020, 2020.
- Mentel, Th. F., Wildt, J., Kiendler-Scharr, A., Kleist, E., Tillmann, R., Dal Maso, M., Fisseha, R., Hohaus, Th., Spahn, H., Uerlings, R., Wegener, R., Griffiths, P. T., Dinar, E., Rudich,

Y., and Wahner, A.: Photochemical production of aerosols from real plant emissions, Atmos. Chem. Phys., 9, 4387–4406, https://doi.org/10.5194/acp-9-4387-2009, 2009.

- Mentel, T. F., Springer, M., Ehn, M., Kleist, E., Pullinen, I., Kurtén, T., Rissanen, M., Wahner, A., and Wildt, J.: Formation of highly oxidized multifunctional compounds: autoxidation of peroxy radicals formed in the ozonolysis of alkenes – deduced from structure–product relationships, Atmos. Chem. Phys., 15, 6745– 6765, https://doi.org/10.5194/acp-15-6745-2015, 2015.
- Misztal, P. K., Hewitt, C. N., Wildt, J., Blande, J. D., Eller, A. S. D., Fares, S., Gentner, D. R., Gilman, J. B., Graus, M., Greenberg, J., Guenther, A. B., Hansel, A., Harley, P., Huang, M., Jardine, K., Karl, T., Kaser, L., Keutsch, F. N., Kiendler-Scharr, A., Kleist, E., Lerner, B. M., Li, T., Mak, J., Nölscher, A. C., Schnitzhofer, R., Sinha, V., Thornton, B., Warneke, C., Wegener, F., Werner, C., Williams, J., Worton, D. R., Yassaa, N., and Goldstein, A. H.: Atmospheric benzenoid emissions from plants rival those from fossil fuels, Sci. Rep., 5, 1–10, https://doi.org/10.1038/srep12064, 2015.
- Mohr, C., Thornton, J. A., Heitto, A., Lopez-Hilfiker, F. D., Lutz, A., Riipinen, I., Hong, J., Donahue, N. M., Hallquist, M., Petäjä, T., Kulmala, M., and Yli-Juuti, T.: Molecular identification of organic vapors driving atmospheric nanoparticle growth, Nat. Commun., 10, 1–7, https://doi.org/10.1038/s41467-019-12473-2, 2019.
- Molteni, U., Bianchi, F., Klein, F., El Haddad, I., Frege, C., Rossi, M. J., Dommen, J., and Baltensperger, U.: Formation of highly oxygenated organic molecules from aromatic compounds, Atmos. Chem. Phys., 18, 1909–1921, https://doi.org/10.5194/acp-18-1909-2018, 2018.
- Ng, N. L., Kroll, J. H., Chan, A. W. H., Chhabra, P. S., Flagan, R. C., and Seinfeld, J. H.: Secondary organic aerosol formation from *m*-xylene, toluene, and benzene, Atmos. Chem. Phys., 7, 3909–3922, https://doi.org/10.5194/acp-7-3909-2007, 2007.
- Nguyen, T. B., Crounse, J. D., Teng, A. P., St. Clair, J. M., Paulot, F., Wolfe, G. M., and Wennberg, P. O.: Rapid deposition of oxidized biogenic compounds to a temperate forest, P. Natl. Acad. Sci., 112, E392–E401, https://doi.org/10.1073/pnas.1418702112, 2015.
- O'Brien, R. J., Green, P. J., Nguyen, N. L., Doty, R. A., and Dumdel, B. E.: Carbon Balances in Simulated Atmospheric Reactions: Aromatic Hydrocarbons, Environ. Sci. Technol., 17, 183–186, https://doi.org/10.1021/es00109a013, 1983.
- Oyoroko, E. and Ogamba, E. N.: Effects of detergent containing linear alkyl benzene sulphonate on behavioural response of Heterobranchus bidorsalis, Clarias gariepinus and Heteroclarias, Biotechnol. Res., 3, 59–64, 2017.
- Pagonis, D., Krechmer, J. E., de Gouw, J., Jimenez, J. L., and Ziemann, P. J.: Effects of gas-wall partitioning in Teflon tubing and instrumentation on time-resolved measurements of gasphase organic compounds, Atmos. Meas. Tech., 10, 4687–4696, https://doi.org/10.5194/amt-10-4687-2017, 2017.
- Praske, E., Otkjær, R. V., Crounse, J. D., Hethcox, J. C., Stoltz, B. M., Kjaergaard, H. G., and Wennberg, P. O.: Atmospheric autoxidation is increasingly important in urban and suburban North America, P. Natl. Acad. Sci., 115, 64–69, https://doi.org/10.1073/pnas.1715540115, 2018.
- Priestley, M., Le Breton, M., Bannan, T. J., Leather, K. E., Bacak, A., Reyes-Villegas, E., De Vocht, F., Shallcross, B. M. A., Bra-

zier, T., Anwar Khan, M., Allan, J., Shallcross, D. E., Coe, H., and Percival, C. J.: Observations of Isocyanate, Amide, Nitrate, and Nitro Compounds From an Anthropogenic Biomass Burning Event Using a ToF-CIMS, J. Geophys. Res.-Atmos., 2, 1–26, https://doi.org/10.1002/2017JD027316, 2018.

- Pye, H. O. T., D'Ambro, E. L., Lee, B. H., Schobesberger, S., Takeuchi, M., Zhao, Y., Lopez-Hilfiker, F., Liu, J., Shilling, J. E., Xing, J., Mathur, R., Middlebrook, A. M., Liao, J., Welti, A., Graus, M., Warneke, C., de Gouw, J. A., Holloway, J. S., Ryerson, T. B., Pollack, I. B., and Thornton, J. A.: Anthropogenic enhancements to production of highly oxygenated molecules from autoxidation, P. Natl. Acad. Sci. USA, 116, 6641–6646, https://doi.org/10.1073/pnas.1810774116, 2019.
- Rissanen, M. P., Kurtén, T., Sipilä, M., Thornton, J. A., Kangasluoma, J., Sarnela, N., Junninen, H., Jørgensen, S., Schallhart, S., Kajos, M. K., Taipale, R., Springer, M., Mentel, T. F., Ruuskanen, T., Petäjä, T., Worsnop, D. R., Kjaergaard, H. G., and Ehn, M.: The formation of highly oxidized multifunctional products in the ozonolysis of cyclohexene, J. Am. Chem. Soc., 136, 15596– 15606, https://doi.org/10.1021/ja507146s, 2014.
- Riva, M., Rantala, P., Krechmer, J. E., Peräkylä, O., Zhang, Y., Heikkinen, L., Garmash, O., Yan, C., Kulmala, M., Worsnop, D., and Ehn, M.: Evaluating the performance of five different chemical ionization techniques for detecting gaseous oxygenated organic species, Atmos. Meas. Tech., 12, 2403–2421, https://doi.org/10.5194/amt-12-2403-2019, 2019.
- Rodriguez, P. G., Dral, A. P., van den Nieuwenhuijzen, K. J. H., Lette, W., Schipper, D. J., and ten Elshof, J. E.: Thermochemical stability and friction properties of soft organosilica networks for solid lubrication, Materials (Basel)., 11, 1–12, https://doi.org/10.3390/ma11020180, 2018.
- Ruchirawat, M., Navasumrit, P., Settachan, D., Tuntaviroon, J., Buthbumrung, N., and Sharma, S.: Measurement of genotoxic air pollutant exposures in street vendors and school children in and near Bangkok, Toxicol. Appl. Pharmacol., 206, 207–214, https://doi.org/10.1016/j.taap.2004.11.025, 2005.
- Ruchirawat, M., Settachan, D., Navasumrit, P., Tuntawiroon, J., and Autrup, H.: Assessment of potential cancer risk in children exposed to urban air pollution in Bangkok, Thailand, Toxicol. Lett., 168, 200–209, https://doi.org/10.1016/j.toxlet.2006.09.013, 2007.
- Sarrafzadeh, M., Wildt, J., Pullinen, I., Springer, M., Kleist, E., Tillmann, R., Schmitt, S. H., Wu, C., Mentel, T. F., Zhao, D., Hastie, D. R., and Kiendler-Scharr, A.: Impact of NOx and OH on secondary organic aerosol formation from β pinene photooxidation, Atmos. Chem. Phys., 16, 11237–11248, https://doi.org/10.5194/acp-16-11237-2016, 2016.
- Saunders, S. M., Jenkin, M. E., Derwent, R. G., and Pilling, M. J.: Protocol for the development of the Master Chemical Mechanism, MCM v3 (Part A): tropospheric degradation of nonaromatic volatile organic compounds, Atmos. Chem. Phys., 3, 161–180, https://doi.org/10.5194/acp-3-161-2003, 2003.
- Sekimoto, K., Koss, A. R., Gilman, J. B., Selimovic, V., Coggon, M. M., Zarzana, K. J., Yuan, B., Lerner, B. M., Brown, S. S., Warneke, C., Yokelson, R. J., Roberts, J. M., and de Gouw, J.: High- and low-temperature pyrolysis profiles describe volatile organic compound emissions from western US wildfire fuels, Atmos. Chem. Phys., 18, 9263–9281, https://doi.org/10.5194/acp-18-9263-2018, 2018.

- Snyder, R., Kocsis, J. J., and Drew, R.: Current concepts of chronic benzene toxicity, Crit. Rev. Toxicol., 3, 265–288, https://doi.org/10.3109/10408447509079860, 1975.
- Stark, H., Yatavelli, R. L. N., Thompson, S. L., Kimmel, J. R., Cubison, M. J., Chhabra, P. S., Canagaratna, M. R., Jayne, J. T., Worsnop, D. R., and Jimenez, J. L.: Methods to extract molecular and bulk chemical information from series of complex mass spectra with limited mass resolution, Int. J. Mass Spectrom., 389, 26–38, https://doi.org/10.1016/j.ijms.2015.08.011, 2015.
- Stirnweis, L., Marcolli, C., Dommen, J., Barmet, P., Frege, C., Platt, S. M., Bruns, E. A., Krapf, M., Slowik, J. G., Wolf, R., Prévôt, A. S. H., Baltensperger, U., and El-Haddad, I.: Assessing the influence of NO_x concentrations and relative humidity on secondary organic aerosol yields from α -pinene photo-oxidation through smog chamber experiments and modelling calculations, Atmos. Chem. Phys., 17, 5035–5061, https://doi.org/10.5194/acp-17-5035-2017, 2017.
- Surratt, J. D., Murphy, S. M., Kroll, J. H., Ng, N. L., Hildebrandt, L., Sorooshian, A., Szmigielski, R., Vermeylen, R., Maenhaut, W., Claeys, M., Flagan, R. C., and Seinfeld, J. H.: Chemical Composition of Secondary Organic Aerosol Formed from the Photooxidation of Isoprene, J. Phys. Chem. A, 110, 9665–9690, https://doi.org/10.1021/jp061734m, 2006.
- Surratt, J. D., Chan, A. W. H., Eddingsaas, N. C., Chan, M., Loza, C. L., Kwan, A. J., Hersey, S. P., Flagan, R. C., Wennberg, P. O., and Seinfeld, J. H.: Reactive intermediates revealed in secondary organic aerosol formation from isoprene, P. Natl. Acad. Sci., 107, 6640–6645, https://doi.org/10.1073/pnas.0911114107, 2010.
- Tsiligiannis, E., Hammes, J., Salvador, C. M., Mentel, T. F., and Hallquist, M.: Effect of NO_x on 1,3,5-trimethylbenzene (TMB) oxidation product distribution and particle formation, Atmos. Chem. Phys., 19, 15073–15086, https://doi.org/10.5194/acp-19-15073-2019, 2019.
- Verma, D. K. and Des Tombe, K.: Benzene in gasoline and crude oil: Occupational and environmental implications, Am. Ind. Hyg. Assoc. J., 63, 225–230, https://doi.org/10.1080/15428110208984708, 2002.
- Volkamer, R., Klotz, B., Barnes, I., Imamura, T., Wirtz, K., Washida, N., Becker, K. H., and Platt, U.: OH-initiated oxidation of benzene, Phys. Chem. Chem. Phys., 4, 1598–1610, https://doi.org/10.1039/b108747a, 2002.

- Wang, S., Wu, R., Berndt, T., Ehn, M., and Wang, L.: Formation of Highly Oxidized Radicals and Multifunctional Products from the Atmospheric Oxidation of Alkylbenzenes, Environ. Sci. Technol., 51, 8442–8449, https://doi.org/10.1021/acs.est.7b02374, 2017.
- Wang, T., Bo, P., Bing, T., Zhaoyun, Z., Liyu, D., and Yonglong, L.: Benzene homologues in environmental matrixes from a pesticide chemical region in China: Occurrence, health risk and management, Ecotoxicol. Environ. Saf., 104, 357–364, https://doi.org/10.1016/j.ecoenv.2014.01.035, 2014.
- Wang, Y., Mehra, A., Krechmer, J. E., Yang, G., Hu, X., Lu, Y., Lambe, A., Canagaratna, M., Chen, J., Worsnop, D., Coe, H., and Wang, L.: Oxygenated products formed from OH-initiated reactions of trimethylbenzene: autoxidation and accretion, Atmos. Chem. Phys., 20, 9563–9579, https://doi.org/10.5194/acp-20-9563-2020, 2020.
- Weber, J., Archer-Nicholls, S., Griffiths, P., Berndt, T., Jenkin, M., Gordon, H., Knote, C., and Archibald, A. T.: CRI-HOM: A novel chemical mechanism for simulating highly oxygenated organic molecules (HOMs) in global chemistry– aerosol–climate models, Atmos. Chem. Phys., 20, 10889–10910, https://doi.org/10.5194/acp-20-10889-2020, 2020.
- Wildt, J., Mentel, T. F., Kiendler-Scharr, A., Hoffmann, T., Andres, S., Ehn, M., Kleist, E., Müsgen, P., Rohrer, F., Rudich, Y., Springer, M., Tillmann, R., and Wahner, A.: Suppression of new particle formation from monoterpene oxidation by NO_x, Atmos. Chem. Phys., 14, 2789–2804, https://doi.org/10.5194/acp-14-2789-2014, 2014.
- Xu, L., Møller, K. H., Crounse, J. D., Kjaergaard, H. G., and Wennberg, P. O.: New insights into the radical chemistry and product distribution in the OH-initiated oxidation of benzene, Environ. Sci. Technol., 54, 13467–13477, https://doi.org/10.1021/acs.est.0c04780, 2020.
- Zaytsev, A., Koss, A. R., Breitenlechner, M., Krechmer, J. E., Nihill, K. J., Lim, C. Y., Rowe, J. C., Cox, J. L., Moss, J., Roscioli, J. R., Canagaratna, M. R., Worsnop, D. R., Kroll, J. H., and Keutsch, F. N.: Mechanistic study of the formation of ringretaining and ring-opening products from the oxidation of aromatic compounds under urban atmospheric conditions, Atmos. Chem. Phys., 19, 15117–15129, https://doi.org/10.5194/acp-19-15117-2019, 2019.