

Prediction of photosynthesis in Scots pine ecosystems across Europe by a needle-level theory

Pertti Hari¹, Steffen Noe², Sigrid Dengel³, Jan Elbers⁴, Bert Gielen⁵, Veli-Matti Kerminen⁶, Bart Kruijt⁴, Liisa Kulmala¹, Anders Lindroth⁷, Ivan Mammarella⁶, Tuukka Petäjä⁶, Guy Schurgers⁸, Anni Vanhatalo¹, Markku Kulmala⁶, and Jaana Bäck¹

¹Institute for Atmospheric and Earth System Research INAR, Department of Forest Sciences, Faculty of Agriculture and Forestry, P.O. Box 27, 00014, University of Helsinki, Finland
²Department of Plant Physiology, Institute of Agricultural and Environmental Sciences, Estonian University of Life Sciences, Kreutzwaldi 1, 51014 Tartu, Estonia
³Lawrence Berkeley National Laboratory, Climate and Ecosystem Sciences Division, 1 Cyclotron Road 84-155, Mail Stop 074-0316, Berkeley, CA 94720-8118, USA
⁴Wageningen University and Research, Water Systems and Global Change Group, P.O. Box 47, 6700AA Wageningen, the Netherlands
⁵Department of Biology, University of Antwerp, 2610 Wilrijk, Belgium
⁶Institute for Atmospheric and Earth System Research INAR, Faculty of Science, P.O. Box 68, 00014, University of Helsinki, Finland
⁷Department of Physical Geography and Ecosystem Sciences, Lund University, 22362 Lund, Sweden
⁸University of Copenhagen, Department of Geosciences and Natural Resource Management,

Øster Voldgade 10, 1350 Copenhagen, Denmark

Correspondence: Pertti Hari (pertti.hari@helsinki.fi)

Received: 12 June 2017 – Discussion started: 4 August 2017 Revised: 22 August 2018 – Accepted: 26 August 2018 – Published: 18 September 2018

Abstract. Photosynthesis provides carbon for the synthesis of macromolecules to construct cells during growth. This is the basis for the key role of photosynthesis in the carbon dynamics of ecosystems and in the biogenic CO₂ assimilation. The development of eddy-covariance (EC) measurements for ecosystem CO₂ fluxes started a new era in the field studies of photosynthesis. However, the interpretation of the very variable CO₂ fluxes in evergreen forests has been problematic especially in transition times such as the spring and autumn. We apply two theoretical needle-level equations that connect the variation in the light intensity, stomatal action and the annual metabolic cycle of photosynthesis. We then use these equations to predict the photosynthetic CO₂ flux in five Scots pine stands located from the northern timberline to Central Europe. Our result has strong implications for our conceptual understanding of the effects of the global change on the processes in boreal forests, especially of the changes in the metabolic annual cycle of photosynthesis.

1 Introduction

A large number of eddy-covariance (EC) measuring stations have been constructed in forests, peatlands, grasslands and agricultural fields (e.g. Baldocchi et al., 2000). These stations have provided valuable insights into carbon and energy balances of various ecosystems, but the net fluxes measured with EC do not yield detailed information about the actual processes determining these fluxes. Therefore, an important step forward would be to connect the measured energy and carbon fluxes with the processes taking place in the vegetation and soil. In this way, one would obtain improved understanding of the changes in the metabolism and structure of ecosystems generated by the present global change.

The modelling of EC fluxes has received strong attention. The statistical approaches connect measured fluxes with environmental factors typically using rather simple "big-leaf" models where parameters are determined from ecosystemscale EC data (Landsberg and Waring, 1997; Peltoniemi et al., 2015). More theory-driven modelling approaches are based on knowledge of plant metabolism and account for the structure of the considered ecosystem. For instance, the widely used model by Farquhar et al. (1980) is based on sound physiological knowledge of biochemical reactions, and it has been coupled with description of stomatal conductance to account for the effects of partial closure of stomata on leaf-scale photosynthesis and transpiration rate (Cowan and Farquhar, 1977; Collatz et al., 1991; Leuning, 1995; Mäkelä et al., 2004; Katul et al., 2010; Medlyn et al., 2011; Dewar et al., 2018). These coupled photosynthesis-stomatalconductance models are now widely adopted in vegetation and climate modelling (Chen et al., 1999; Krinner et al., 2005; Sitch et al., 2008; Lin et al., 2015) and also commonly evaluated against measured EC fluxes (Wang et al., 2007). The upscaling from leaf to ecosystem scale is done either using big-leaf approaches (dePury and Farquhar, 1997; Wang and Leuning, 1998) or by incorporating the impacts of vertical canopy structure on microclimatic drivers, solar radiation in particular, via multilayer models of different complexity (Leuning, 1995; Baldocchi and Meyers, 1998).

The seasonal onset and decline of photosynthesis is closely following the temperature history, although in the short term and during the growing season photosynthesis follows primarily light (e.g. Kolari et al., 2007). Duursma et al. (2009) analysed the sensitivity in modelled stand photosynthesis (gross primary production, GPP) across six coniferous forests in Europe, using a photosynthesis model with submodels for light attenuation within the canopy and optimal stomatal control. They concluded that stand GPP was related to several aggregated weather variables, especially to the change in the effective temperature sum or mean annual temperature at the sites. They also concluded that quantum yield was the most influential parameter on annual GPP, followed by a parameter controlling the seasonality of photosynthesis and photosynthetic capacity. This is in line with our approach to include the light and temperature changes to the activity of the photosynthetic machinery in the model predicting stand-scale photosynthesis.

It has been well known for decades that photosynthesis converts atmospheric CO₂ to organic intermediates and finally to sucrose in green foliage, and this involves both biochemical and physical processes. Biochemistry operates at subcellular scale by the actions of several essential molecules: pigment-protein complexes that capture the energy from light and simultaneously split water molecules, thylakoid membrane pumps and electron carriers that produce ATP (adenosine triphosphate) and NADPH (nicotinamide adenine dinucleotide phosphate) with the captured energy, and finally enzymes in the Calvin cycle that produce organic acids (phosphoglyceric acid) from atmospheric CO₂ utilising ATP and NADPH (Calvin et al., 1950; Arnon et al., 1954a,b; Mitchell, 1961; Farquhar et al., 1980). These pigments, membrane pumps and enzymes form the photosynthetic machinery required for the biochemistry. The physical

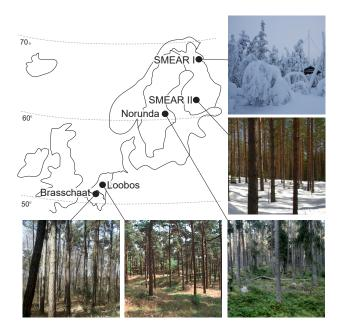


Figure 1. The location of the measuring stations in Europe and photos of the stands. The photo of SMEAR I was taken in December; SMEAR II in early spring; and Norunda, Loobos and Brasschaat in summertime.

part of photosynthesis involves the consumption of CO_2 in mesophyll chloroplasts, which generates CO_2 flow from the atmosphere into chloroplasts via stomata by diffusion (Farquhar and von Caemmerer, 1982; Harley et al., 1992), and widens the scale of phenomena from the molecular to the needle and shoot level. All C3 plants have a similar photosynthetic machinery that synthetises sugars using light energy and atmospheric CO_2 . This common functional basis generates common regularities in the behaviour of photosynthesis. The aim of our paper is to study the role of these regularities in the behaviour of the photosynthetic CO_2 flux, observed in the measurements at one site, Värriö, and use the above concepts to analyse the EC flux data in several Scots pine stands across Europe (Fig. 1).

2 Methods

Our purpose in this paper is to show that, in order to predict the annual dynamics in photosynthesis of evergreen conifers, both stomatal conductance and the physiological processes related to the inherent carbon assimilation and light absorbance and – essentially – their synchronised functioning in the system are needed. Therefore, we involved both the biochemical and physical processes into the question of seasonality in evergreen canopy photosynthesis. In order to do this in a robust way, we followed Newton's approach in discovering a way to construct equations to describe the diurnal behaviour of photosynthesis utilising knowledge of light P. Hari et al.: Prediction of photosynthesis in Scots pine ecosystems

Name of parameter	Symbol	Unit	Notes
Rate of photosynthesis	р	$\mu mol CO_2 m^{-2} s^{-1}$	
Rate of transpiration	Ε	$mmol H_2O m^{-2} s^{-1}$	
Photosynthetically active irradiation	Ι	μ mol photons m ⁻² s ⁻¹	
Efficiency of photosynthesis	b	μ mol g m ⁻² s ⁻¹	
Stomatal conductance when stomata are fully open	gmax	$mmol H_2 O m^{-2} s^{-1}$	
Optimal degree of stomatal opening	uopt	unitless	
CO ₂ concentration in ambient air	C_{a}	$\mathrm{g}\mathrm{m}^{-3}$	
Rate of respiration	r	μ mol CO ₂ m ⁻² s ⁻¹	
Temperature	Т	K	
State of the photosynthetic machinery	S	unitless	
Parameters describing the annual cycle	a_1a_4		$a_1 = 10; a_2 = 0.065$
of photosynthesis, estimated using			$a_1 = 10; a_2 = 0.065$ $a_3 = 2; a_4 = 1.15 \times 10^{-7}$
numeric methods (see Hari et al., 2017)			

and carbon reactions in photosynthesis (Hari et al., 2014, 2017). First, we defined concepts and introduced the fundamental features of light and carbon reactions of photosynthesis, the action of stomata and diffusion of CO_2 (axioms). We finalised the theoretical analysis with the conservation of mass and evolutionary argument that combine the dominating features in the quantitative description of the system. In this way, we obtained an equation for the behaviour of photosynthesis of a leaf during a day ($p(I, E)_D$) that links the theoretical knowledge and climatic drivers (light, temperature, and CO_2 and water vapour concentration) to photosynthesis.

$$p(I, E)_{\rm D} = \frac{\left(u_{\rm opt}g_{\rm max}C_{\rm a} + r\right)bf(I)}{u_{\rm opt}g_{\rm max} + bf(I)} \tag{1}$$

Here, p is the rate of photosynthesis, E is transpiration rate, I is irradiation, b is a parameter called the efficiency of photosynthesis, g_{max} is a parameter introducing stomatal conductance when stomata are fully open, r is the rate of respiration, and u_{opt} is the optimal degree of stomatal opening obtained from as solution of the optimisation problem of stomatal behaviour (Hari et al., 2014, 2017). The photosynthetic light response curve is given as f(I) (see e.g. Mäkelä et al., 2004). Parameter values and units are given in Table 1.

We then analysed the annual cycle of evergreen foliage photosynthesis, by using as an example the common Eurasian evergreen tree species, Scots pine (*Pinus sylvestris* L.). Importantly, there is a strong annual cycle in the concentrations of active pigments, membrane pumps and enzymes, generating the distinctive seasonality in photosynthesis of evergreen foliage (Pelkonen and Hari, 1980; Öquist and Huner, 2003; Ensminger et al., 2004). The changing state of the photosynthetic machinery over the course of a year is a characteristic feature determining the annual cycle of photosynthesis in coniferous trees, especially in mid- and high latitudes experiencing seasonal temperature and irradiance changes. These state changes involve a regulation system that synthetises and decomposes pigments, membrane pumps and enzymes in the photosynthetic machinery. We introduced the fundamental behaviour of synthesis and decomposition to clarify the relationship between synthesis and temperature, and we linked the synthesis and decomposition with the state of the photosynthetic machinery, *S*. Our mathematical analysis resulted in a simple differential equation (Hari et al., 2017) that describes the behaviour of the state of this photosynthetic machinery:

$$\frac{dS}{dt} = Max \{0, a_1 (T + T_f)\} - a_2 S - a_3$$

$$Max \{(T_f - T) \cdot I, 0\}.$$
(2)

Here, T_f is the freezing temperature of needles, T is the temperature, S is the state of the photosynthetic machinery and a_1-a_3 are parameters describing the annual cycle of photosynthesis. We combined the state of the photosynthetic machinery with the equation describing the photosynthesis during a day (Eq. 1) to obtain a description of the annual GPP dynamics $p(I, E)_A$ (Eq. 3). Our theoretical thinking determines the structure of these two equations.

$$p(I, E)_{\rm A} = \frac{\left(u_{\rm opt}g_{\rm max}C_{\rm a} + r\right)a_4Sf(I)}{u_{\rm opt}g_{\rm max} + a_4Sf(I)}$$
(3)

Here, g_{max} is the stomatal conductance at times when stomata are open, C_a is the CO₂ concentration in atmosphere, u_{opt} is the seasonal modulated degree of optimal stomatal control and a_4 is a parameter.

We estimated the values of the parameters in Eqs. (1) and (2) by analysing shoot-scale measurements of the CO₂ exchange in evergreen Scots pine made during 4 years at our measuring station SMEAR I in Värriö, northeastern Finland. To gain robust results, we used 130 000 measurements of the photosynthetic CO₂ flux made with chambers. We found that Eqs. (1) and (2) together predicted photosynthesis very successfully, explaining about 95 % of the variance in the measured CO₂ flux at the shoot level (Hari et al., 2017).

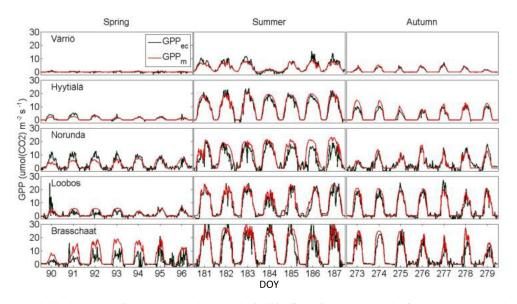


Figure 2. The measured (black) and predicted (purple) photosynthetic CO_2 flux (GPP) between the forest ecosystem and the atmosphere as a function of time in five eddy-covariance-measuring sites in Europe during a week in early spring, summer and autumn.

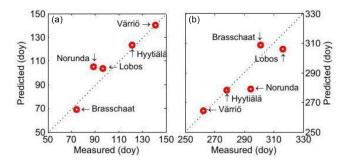


Figure 3. (a) The relationship between measured and predicted onset dates of photosynthesis in the five studied ecosystems; (b) the cessation dates of photosynthesis in the five ecosystems.

The EC methodology provides the mean CO_2 flux during some time interval, usually 30 min. In the case of a forest stand, the measured flux combines the photosynthesis of trees and of other vegetation growing on the site and, in addition, the respiration of plants and soil microbes. We extracted the ecosystem CO_2 flux generated by photosynthesis by removing respiration from the measurements with standard methods (Reichstein et al., 2005). In this way, we obtain the ecosystem-scale GPP time series for all sites. We describe the measuring sites in more detail in the Supplement.

We explored the role of regularities described with Eqs. (1)–(3) in explaining variation of observed GPP in European pine forests. Applying our equations dealing with the photosynthesis of one shoot to predict photosynthesis at the ecosystem level omits numerous additional phenomena apparent on that scale. These include for example site-specific differences in the structure of shoots and canopy, adaption and acclimation of structure and metabolism to water avail-

ability, and extinction of light in the canopy. These omitted phenomena generate noise in the prediction of photosynthesis at the ecosystem level and consequently reduce the goodness of fit of the prediction of GPP. Therefore, the transition from leaf to ecosystem level requires a rough description of the differences between shoot and ecosystem, as well as between ecosystems. We describe these differences with an ecosystem-specific scaling coefficient. As the first step of the prediction, we determined the values of the scaling coefficients from measurements done at each site during the year preceding the one we were aiming to predict. Thereafter we were able to predict the GPP in the five pine stands in Europe. We based our prediction utilising the two equations on the measured values of light, temperature, and CO₂ and water vapour concentrations done in each site on the parameter value obtained by the shoot-scale measurements in Värriö and on the site-specific scaling coefficients determined from the eddy-covariance measurements done on the sites during the previous year. We developed a code in MATLAB to perform the predictions.

3 Results

The predictions obtained for all measured Scots pine ecosystems were successful in describing the dynamic features of GPP (Fig. 2). The daily patterns of modelled photosynthetic CO_2 fluxes are very similar to the measured ones in each studied ecosystem throughout the photosynthetically active period. The predictions capture adequately the daily patterns: rapid increase of GPP after sunrise, its saturation in the middle of the day and its decline when the light intensity is decreasing towards evening. Clear proofs of its predictive

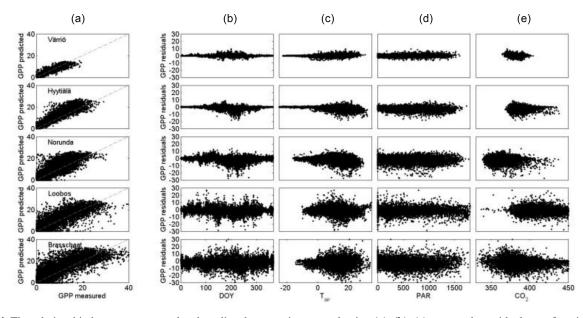


Figure 4. The relationship between measured and predicted gross primary production (a). (b)–(e) present the residuals as a function of time, air temperature, photosynthetically active radiation (PAR) and carbon dioxide concentration.

power on a daily scale are the occasions when clouds reduce the light intensity to variable degrees, causing rapid variations in the CO_2 flux (Fig. 2, Brasschaat day 186 and 187) and strong reduction in the CO_2 flux on days with heavy clouds (Fig. 2, day 184 in Värriö and day 213 in Norunda).

The patterns found in the annual cycle of photosynthesis are very different at the different measurement sites in Europe. We defined the onset of photosynthesis at each site as the moment when the running mean of 14 days of photosynthetic CO₂ flux exceeds 20% of the corresponding running mean in midsummer and the moment of cessation of photosynthesis as the moment when the running mean of GPP has declined to 20 % of its summertime value. Our prediction of the timing of onset and cessation of photosynthesis in the different measuring sites was quite successful, and the observed and predicted dates were very close to each other at all measurement sites (Fig. 3a and b). Surprisingly, the parameter values in the differential equation dealing with the annual dynamics, i.e. the synthesis and decomposition of the photosynthetic machinery, obtained from shoot-scale measurements in Värriö, seemed to produce quite adequate predictions at the ecosystem level in the other studied Scots pine stands although they are growing in very different climates.

The prediction power of GPP by our equations in five Scots pine ecosystems in Scandinavia and in Central Europe was higher than what we expected. The equations predicted successfully the rapid variations in all studied ecosystems, even though the residual variation was evidently a bit larger in the southern than in the northern ecosystems (Fig. 4). Our predictions using the parameters from Värriö explained about 80% of the variance of photosynthetic CO₂ flux in the measured ecosystems. The maximum proportion of explained variance was 93 % in SMEAR II and the minimum was 75 % in Brasschaat. Due to the quite large measuring noise of eddy-covariance measurements, about 10%-30\% (Rannik et al., 2004; Richardson et al., 2006), the measuring noise probably dominates the residuals, i.e. the difference between measured and predicted fluxes. We studied further the residuals as a function of light, temperature, and CO_2 and water vapour concentration (Fig. 4), but detected only minor systematic behaviour in the residuals, indicating that these factors were not determining the difference between the measured and predicted values. To analyse the robustness of the results when scaled from leaf to stand scale, we also tested the difference between sites in the modelled and measured GPP when the ecosystem-specific scaling coefficient was based on the reported leaf area indexes (LAIs), and these results (analysis not shown) indicate that the dynamics of ecosystem-level photosynthesis are rather independent of LAI values. This shows that the functional regularities determined in the model structure are able to capture the essential processes in the evergreen foliage photosynthesis.

4 Discussion and conclusions

Although the annual behaviour of carbon exchange in ecosystems is rather well documented as a phenomenon, we have found no theory or model that links the variations in environmental factors and the photosynthetic CO_2 flux of Scots pine ecosystems during a yearly cycle. Our results are in line with Duursma et al. (2009), who tested the relative importance of climate, canopy structure and leaf physiology across a gradient of forest stands in Europe and concluded

that the annual dynamics of photosynthesis was closely connected to seasonal temperature variations and the temperature sums. However, their model explained only 62 % of variation in annual GPP across site years, due to their model structure which was more sensitive to soil moisture or leaf area changes.

Our result that the behaviour of measured gross primary production in Scots pine stands follows the same equations in a large area in Europe from the northern timber line to the strongly polluted areas in Central Europe near the southern edge of the Scots pine growing area opens new possibilities for investigating carbon budgets of evergreen forest ecosystems. The light and carbon reactions and the stomatal actions determine the daily behaviour of CO_2 flux between the Scots pine ecosystem and the atmosphere. Temperature has a dominating role in the dynamics of the annual cycle of photosynthesis.

The present global climate change stresses the importance of understanding the ecosystem responses to increasing atmospheric CO₂ concentration and temperature. Equations (1) and (2) resulted in an adequate prediction of the GPP for all five studied Scots pine ecosystems. We can expect that the differential equation provides also adequate predictions of the photosynthetic response to a temperature increase in Lapland when the increase is smaller than the mean temperature difference between Värriö and Brasschaat, i.e. about 10 °C. Equations (1) and (2) provide also a prediction of the photosynthetic response of Scots pine ecosystems to increasing atmospheric CO₂ concentration, based on changes in carbon reactions of photosynthesis. The physiological basis of the photosynthetic response in the model is sound and, in addition, the residuals of our prediction show no clear trend as a function of atmospheric CO₂ concentration (Fig. 4).

The prediction of daily and annual behaviour of photosynthesis based on the presented two equations was successful in five Scots pine ecosystems, expanding from the northern timberline to Central Europe. The regularities observed in the shoot-scale measurements in Värriö seem to play a very important role in the photosynthetic CO_2 flux in evergreen Scots pine ecosystems across a quite large geographical range. Our result provides some justification to think that there are also other common regularities in the behaviour of forests to be discovered.

Data availability. Data measured at the SMEAR I and II stations are available on the following website: http://avaa.tdata.fi/web/smart/ (last access: 1 June 2017). The data are licensed under a Creative Commons 4.0 Attribution (CC BY) license. Data measured at Norunda, Brasschaat and Loobos are available via the ICOS Carbon Portal. Model codes can be obtained from Pertti Hari upon request (pertti.hari@helsinki.fi).

Supplement. The supplement related to this article is available online at: https://doi.org/10.5194/acp-18-13321-2018-supplement.

Author contributions. PH designed the study; SD, SN, MK, VMK, TP, and JB contributed to developing it; PH made the original programming. JE, BG, BK, LK, AL, IM, GS, and AV provided the data; all authors contributed to writing the paper.

Competing interests. The authors declare that they have no conflict of interest.

Special issue statement. This article is part of the special issue "Pan-Eurasian Experiment (PEEX)". It is not associated with a conference.

Acknowledgements. We acknowledge the funding and support from the Academy of Finland Centre of Excellence program (grants 272041 and 307331), Integrated Carbon Observation System ICOS (271878), ICOS Finland (281255), and the Estonian Ministry of Sciences grant P170026 (Biosphere–atmosphere interaction and climate research applying the SMEAR Estonia research infrastructure). We thank Tiia Grönholm for her valuable contribution to the finalisation of the model programming, and we are grateful for the support we received from Jan Elbers (Wageningen Environmental Research/ALTERRA).

Edited by: Dominick Spracklen Reviewed by: two anonymous referees

References

- Arnon, D. I., Allen, M. B., and Whatley, F. R.: Photosynthesis by isolated chloroplasts, Nature, 174, 394–396, 1954a.
- Arnon, D. I., Whatley, F. R., and Allen, M. B.: Photosynthesis by isolated chloroplasts, 2. Photosynthetic phosphorylation, the conversion of light into phosphate bond energy, J. Am. Chem. Soc., 76, 6324–6329, 1954b.
- Baldocchi, D. and Meyers, T.: On using eco-physiological, micrometeorological and biogeochemical theory to evaluate carbon dioxide, water vapor and trace gas fluxes over vegetation: a perspective, Agric. For. Meteorol., 90, 1–25, 1998.
- Baldocchi, D. D., Law, B. E., and Anthoni, P. M.: On measuring and modeling energy fluxes above the floor of a homogeneous and heterogeneous conifer forest, Agric. For. Meteorol., 102, 187– 206, 2000.
- Calvin, M., Bassham, J. A., and Benson, A. A.: Chemical transformations of carbon in photosynthesis, Fed. Proc., 9, 524–534, 1950.
- Chen, J. M., Liu, J., Cihlar, J., and Goulden, M. L.: Daily canopy photosynthesis model through temporal and spatial scaling for remote sensing applications, Ecol. Model., 124, 99–119, 1999.
- Collatz, G. J., Ball, J. T., Grivet, C., and Berry, J. A.: Physiological and environmental regulation of stomatal conductance, pho-

tosynthesis and transpiration – a model that includes a laminar boundary layer, Agric. For. Meteorol., 54, 107–136, 1991.

- Cowan, I. R. and Farquhar, G. D.: Stomatal function in relation to leaf metabolism and environment, Symp. Soc. Exp. Biol., 31, 471–505, 1977.
- dePury, D. G. G. and Farquhar, G. D.: Simple scaling of photosynthesis from leaves to canopies without the errors of big-leaf models, Plant Cell Environ., 20, 537–557, 1997.
- Dewar, R., Mauranen, A., Mäkelä, A., Hölttä, T, Medlyn, B., and Vesala, T.: New insights into the covariation of stomatal, mesophyll and hydraulic conductances from optimization models incorporating nonstomatal limitations to photosynthesis, New Phytol., 217, 571–585, https://doi.org/10.1111/nph.14848, 2018.
- Duursma, R. J., Kolari, P., Perämäki, M., Pulkkinen, M., Mäkelä, A., Nikinmaa, E., Hari, P., Aurela, M., Berbigier, P., Bernhofer, Ch., Grunwald, T., Loustau, D., Mölder, M., Verbeeck, H., and Vesala, T.: Contributions of climate, leaf area index and leaf physiology to variation in gross primary production of six coniferous forests across Europe: a model-based analysis, Tree Physiology, 29, 621–639, 2009.
- Ensminger, I., Sveshinikov, D., Campbell, D. A., Funk, C., Jansson, S., Lloyd, J., Shibistova, O., and Öquist, G.: Intermittent low temperatures constrain spring recovery of photosynthesis in boreal Scots pine forests, Glob. Change Biol., 10, 995–1008, 2004.
- Farquhar, G. D. and von Caemmerer, S.: Stomatal conductance and photosynthesis, in: Encyclopaedia of Plant Physiology 12B Physiological Plant Ecology, II, Water Relations and Carbon Assimilation, edited by: Lange, O. L., Nobel, P. S., Osmond, C. B., and Ziegler, H., Springer, Berlin, 159–174, 1982.
- Farquhar, G. D., Caemmerer, S. V., and Berry, J. A.: A biochemicalmodel of photosynthetic CO₂ assimilation in leaves of C-3 species, Planta 149, 78–90, 1980.
- Hari, P., Bäck, J., Heliövaara, K., Kerminen, V.-M., Kulmala, L., Mäkelä, A., Nikinmaa, E., Petäjä, T., and Kulmala, M.: Towards quantitative ecology: Newton's principia revisited, Boreal Environ. Res., 19, 142–152, 2014.
- Hari, P., Kerminen, V.-M., Kulmala, L., Kulmala, M., Noe, S., Petäjä, T., Vanhatalo, A., and Bäck, J.: Annual cycle of Scots pine photosynthesis, Atmos. Chem. Phys., 17, 15045–15053, https://doi.org/10.5194/acp-17-15045-2017, 2017.
- Harley, P. C., Loreto, F., Dimarco, G., and Sharkey, T. D.: Theoretical considerations when estimating the mesophyll conductance to CO₂ flux by analysis of the response of photosynthesis to CO₂, Plant Physiol., 98, 1429–1436, 1992.
- Katul, G., Manzoni, S., Palmroth, S., and Oren, R.: A Stomatal optimization theory to describe the effects of atmospheric CO₂ on leaf photosynthesis and transpiration, Ann. Bot.-London, 105, 431–442, 2010.
- Kolari, P., Lappalainen, H. K., Hänninen, H., and Hari, P.: Relationship between temperature and the seasonal course of photosynthesis in Scots pine at northern timberline and in southern boreal zone, Tellus B, 59, 542–552, 2007.
- Krinner, G., Viovy, N., Noblet-Ducoudré, N., Ogée, J., Polcher, J., Friedlingstein, P., Ciais, P., Sitch, S., and Prentice, I. C.: A dynamic global vegetation model for studies of the coupled atmosphere-biosphere system, Global Biogeochem. Cy., 19, GB1015, https://doi.org/10.1029/2003GB002199, 2005.
- Landsberg, J. J. and Waring, R. H.: A generalised model of forest productivity using simplified concepts of radiation-use effi-

ciency, carbon balance and partitioning, For. Ecol. Manage., 95, 209–228 1997.

- Leuning, R.: A critical-appraisal of a combined stomatalphotosynthesis model for C-3 plants, Plant Cell Environ., 18, 339–355, 1995.
- Lin, Y.-S., Medlyn, B. E., Duursma, R. A., Prentice, I. C., Wang, H., Baig, S., Eamus, D., Resco de Dios, V., Mitchell, P., Ellsworth, D. S., Op de Beeck, M., Wallin, G., Uddling, J., Tarvainen, L., Linderson, M.-L., Cernusak, L. A., Nippert, J. B., Ocheltree, T. W., Tissue, D. T., Martin-StPaul, N. K., Rogers, A., Warren, J. M., De Angelis, P., Hikosaka, K., Han, Q., Onoda, Y., Gimeno, T. E., Barton, C. V. M., Bennie, J., Bonal, D., Bosc, A., Löw, M., Macinins-Ng, C., Rey, A., Rowland, L., Setterfield, S. A., Tausz-Posch, S., Zaragoza-Castells, J., Broadmeadow, M. S. J., Drake, J. E., Freeman, M., Ghannoum, O., Hutley, L. B., Kelly, J. W., Kikuzawa, K., Kolari, P., Koyama, K., Limousin, J.-M., Meir, P., Lola da Costa, A. C., Mikkelsen, T. N., Salinas, N., Sun, W., and Wingate, L.: Optimal stomatal behaviour around the world, Nat. Clim. Change, 5, 459–464, 2015.
- Mäkelä, A., Hari, P., Berninger, F., Hänninen, H., and Nikinmaa, E.: Acclimation of photosynthetic capacity in Scots pine to the annual cycle of temperature, Tree Physiol., 24, 369–376, 2004.
- Medlyn, B. E., Duursma, R. A., Eamus, D., Ellsworth, D. S., Prentice, I. C., Barton, C. V. M., Crous, K. Y., De Angelis, P., Freeman, M., and Wingate, L.: Reconciling the optimal and empirical approaches to modelling stomatal conductance, Glob. Change Biol., 17, 2134–2144, 2011.
- Mitchell, P.: Coupling of phosphorylation to electron and hydrogen transfer by a chemi-osmotic type of mechanism, Nature, 191, 144–148, 1961.
- Öquist, G. and Huner, N. P. A.: Photosynthesis of overwintering evergreen plants, Annu. Rev. Plant. Biol., 54, 329–355, 2003.
- Pelkonen, P. and Hari, P.: The dependence of the springtime recovery of CO₂ uptake in Scots pine on temperature and internal factors, Flora 169, 398–404, 1980.
- Peltoniemi, M., Pulkkinen, M., Aurela, M., Pumpanen, J., Kolari, P., and Mäkelä, A.: A semi-empirical model of boreal forest gross primary production, evapotranspiration, and soil water – calibration and sensitivity analysis, Boreal Environ. Res., 20, 151–171, 2015.
- Rannik, U., Keronen, P., Hari, P. and Vesala, T.: Estimation of forest-atmosphere CO₂ exchange by eddy covariance and profile techniques, Agric. For. Meteorol., 126, 141–155, 2004.
- Reichstein, M., Falge, E., Baldocchi, D., Papale, D., Aubinet, M., Berbigier, P., Bernhofer, C., Buchmann, N., Gilmanov, T., Granier, A., Grünwald, T., Havránková, K., Ilvesniemi, H., Janous, D., Knohl, A., Laurila, T., Lohila, A., Loustau, D., Matteucci, G., Meyers, T., Miglietta, F., Ourcival, J.-M., Pumpanen, J., Rambal, S., Rotenberg, E., Sanz, M., Tenhunen, J., Seufert, G., Vaccari, F., Vesala, T., Yakir, D., and Valentini, R.: On the separation of net ecosystem exchange into assimilation and ecosystem respiration: review and improved algorithm, Glob. Change Biol., 11, 1424–1439, 2005.
- Richardson, A. D., Hollinger, D. Y., Burba, G. G., Davis, K. J., Flanagan, L. B., Katul, G. G., Munger, J. W., Ricciuto, D. M., Stoy, P. C., Suyker, A. E., Verma, S. B., and Wofsy, S. C.: A multi-site analysis of random error in tower-based measurements of carbon and energy fluxes, Agric. For. Meteorol., 136, 1–18, 2006.

- Sitch, S., Huntingford, C., Gedney, N., Levy, P. E., Lomas, M., Piao, S. L., Betts, R., Ciais, P., Cox, P., Friedlingstein, P., Jones, C. D., Prentice, I. C., and Woodward, F. I.: Evaluation of the terrestrial carbon cycle, future plant geography and climate-carbon cycle feedbacks using five Dynamic Global Vegetation Models (DGVMs), Glob. Change Biol., 14, 2015–2039, 2008.
- Wang, Y. P. and Leuning, R.: A two-leaf model for canopy conductance, photosynthesis and partitioning of available energy I: Model description and comparison with a multi-layered model, Agric. For. Meteorol., 91, 89–111, 1998.
- Wang, Y. P., Baldocchi, D., Leuning, R., Falge, E., and Vesala, T.: Estimating parameters in a land-surface model by applying nonlinear inversion to eddy covariance flux measurements from eight FLUXNET sites, Glob. Change Biol., 13, 652–670, 2007.